# An Ontology-based Decision Support System for Obesity Tracking During Childhood and Adolescence

Özgü Taçyıldız

Submitted to the Institute of Graduate Studies and Research in partial fulfillment of the requirements for the degree of

> Master of Science in Computer Engineering

Eastern Mediterranean University January 2020 Gazimağusa, North Cyprus Approval of the Institute of Graduate Studies and Research

Prof. Dr. Ali Hakan Ulusoy Director

I certify that this thesis satisfies all the requirements as a thesis for the degree of Master of Science in Computer Engineering.

Prof. Dr. Hadi Işık Aybay Chair, Department of Computer Engineering

We certify that we have read this thesis and that in our opinion it is fully adequate in scope and quality as a thesis for the degree of Master of Science in Computer Engineering.

Assoc. Prof. Dr. Duygu Çelik Ertuğrul Supervisor

**Examining Committee** 

1. Assoc. Prof. Dr. Duygu Çelik Ertuğrul

2. Assoc. Prof. Dr. Neşe Akcan Özlük

3. Assoc. Prof. Dr. Önsen Toygar

## ABSTRACT

Pediatric obesity patients are required to be continuously tracked by the health experts for providing more efficient treatment. This thesis discusses the design, implementation, and potential use of an ontology based mobile obesity management and consultation system which is a smart consultation and tracking system for children and adolescent patients during their treatments. The system does not only share instant gathered medical data to a physician but also examines the data as a smart medical assistant. The system includes an ontology-based inference engine, is a decision support module, and provides suggestions as supportive treatment steps to gain personalized appropriate dietary habits and physical activities. The applied methodologies and main technical contributions are discussed as three aspects: (1) Obesity Tracking Ontology, (2) Semantic Web Rule Knowledge base and (3) Inference Engine. In this thesis, unlike the other similar studies, ontology and rule based smart medical assistant which have different functionalities from adults' obesity management is considered especially for obesity management of children and adolescents. The system also includes intensive pediatric health care expert involvement. The reported results of the applied case studies are promising in demonstrating the applicability, effectiveness and efficiency of the proposed approach.

**Keywords:** Pediatric patient, obesity, pediatric patient obesity tracking, knowledge base, expert system, ontology, SQWRL, SWRL rule

Pediatrik obezite hastalarının daha etkili tedavi sağlamak için sağlık uzmanları tarafından sürekli olarak izlenmesi gerekmektedir. Bu tez, çocuklar ve ergen hastalar için tedavileri sırasında akıllı bir istişare ve izleme sistemi olan ontoloji temelli mobil obezite yönetimi ve danışma sisteminin tasarımı, uygulanması ve potansiyel kullanımını tartışmaktadır. Sistem sadece toplanan tıbbi verileri bir uzmanla paylaşmakla kalmaz, aynı zamanda verileri akıllı bir tıbbi asistan olarak inceler. Sistem, ontoloji temelli bir çıkarım motoru içererek, bir karar destek modülü olarak kişiselleştirilmiş uygun beslenme alışkanlıkları ve fiziksel aktiviteler kazanmak için destekleyici tedavi adımları olarak önerilerde bulunur. Uygulanan metodolojiler ve temel teknik katkılar üç açıdan ele alınmaktadır: (1) Obezite İzleme Ontolojisi, (2) Anlamsal Web Kuralı Bilgi tabanı ve (3) Çıkarım Motoru. Bu tezin çıktısı, diğer benzer çalışmaların aksine, yetişkinlerin obezite yönetiminden farklı işlevleri olan ontoloji ve kural tabanlı akıllı tıbbi asistan, özellikle çocuk ve ergenlerin obezite yönetimi için kullanılmaktadır. Sistem aynı zamanda yoğun olarak çocuk sağlığı uzmanı katılımını da içermektedir. Uygulanan vaka çalışmalarının rapor edilen sonuçları, önerilen yaklaşımın uygulanabilirliğini, etkililiğini ve verimliliğini göstermede umut vericidir.

Anahtar Kelimeler: Pediyatrik hasta, obezite, pediyatrik hasta obezite takibi, bilgi tabanı, uzman sistem, ontoloji, SQWRL, SWRL kuralı

## ACKNOWLEDGMENT

I would like to thank my thesis supervisor Assoc.Prof.Dr. Duygu Çelik Ertuğrul for her patience, guidance and great help during the preparation of this thesis. In every step of this study, her motivation helped me continue on my effort to complete. I would like to thank Assoc. Prof. Dr. Önsen Toygar and Assoc.Prof.Dr. Neşe Akcan as well for serving as jury members.I would like to specially express my thankful feelings for Assoc.Prof.Dr. Neşe Akcan Özlük for her support and valuable guidance throughout the progress of this thesis.

I would like to thank all of my friends especially Şeyda Türker Namk, Mohamad Yahya Jihad Namk, Tansel Sarıhan, Emre Rifat Yıldız, Mahmut Sevince, İmren Toprak, Begüm Koru for helping, supporting, being next to me in any need. I would like to express my true thankful feelings for my friend Uzm. Dyt. Seliz Bağcılar for her help in major points of this thesis and support as a professional expert.

I would like to thank all of my family members for being right next to me when I needed, staying positive and motivated. I would like to truly thank my mother Havva Taçyıldız, my father Sultan Taçyıldız and my brother Mehmet Taçyıldız for their massive patience and support. Finally, I would like to express my profoundly thanks to my fiancé Ali Barışer for his grand support, patientce, understanding and help throughout the studies for this thesis. His encouragement ment a lot and kept me motivated. I would like to express my thanks to everyone who played a major or minor role during this thesis study and I forgot to mention. I am lucky to have all of you in my life.

# TABLE OF CONTENTS

| ABSTRACT                               | iii |
|--|-----|
| ÖZ                                     | iv  |
| ACKNOWLEDGMENT                         | v   |
| LIST OF TABLES                         | ix  |
| LIST OF FIGURES                        | X   |
| LIST OF ABBREVIATIONS                  | xii |
| 1 INTRODUCTION                         | 1   |
| 1.1 Problem Definition                 | 3   |
| 1.1.1 Obesity                          | 3   |
| 1.1.2 Obesity in Pediatric Patients    | 6   |
| 2 LITERATURE SURVEY                    | 7   |
| 2.1 Background                         | 14  |
| 2.1.1 Asserted Key Metrics             | 15  |
| 2.1.2 Inferred Key Metrics             | 16  |
| 2.1.3 Dietary and Physical Suggestions | 20  |
| 2.1.4 Laboratory Results               | 22  |
| 2.2 Motivation and Objectives          | 23  |
| 2.3 Outline of the Thesis              | 24  |
| 3 METHODOLOGY                          | 25  |
| 3.1 Used Tools                         | 25  |
| 3.1.1 MVC Architecture                 | 25  |
| 3.1.2 Visual Studio                    |     |
| 3.1.3 Entity Framework                 |     |

|   | 3.1.4 Bootstrap                          | 28 |
|---|--|----|
|   | 3.1.5 Protégé                            | 29 |
| 4 | IMPLEMENTATION                           | 30 |
|   | 4.1 System Architecture                  | 30 |
|   | 4.2 System Users and Interactions        | 34 |
|   | 4.3 Obesity Tracking Ontology (OTO)      | 37 |
|   | 4.3.1 Classes & Individuals              | 37 |
|   | 4.3.2 Data Type & Object Type Properties | 38 |
|   | 4.3.3 Suggestions                        | 41 |
|   | 4.3.4 Semantic Web Rule Knowledge Base   | 43 |
|   | 4.4 Database                             | 50 |
|   | 4.4.1 Pediatric Patient Class            | 51 |
|   | 4.4.2 Parent Class                       | 55 |
|   | 4.4.3 Inspection Class                   | 56 |
|   | 4.4.4 Home Inspection Class              | 57 |
|   | 4.4.5 Suggestion Related Classes         | 58 |
|   | 4.4.6 Notification Class                 | 59 |
|   | 4.4.7 Laboratory Result Class            | 61 |
|   | 4.4.8 Summary Class                      | 62 |
|   | 4.4.9 Reference Classes                  | 63 |
|   | 4.5 Admin Module (AdM)                   | 64 |
|   | 4.6 HE Module (HeM)                      | 64 |
|   | 4.7 Parent Module (PaM)                  | 67 |
|   | 4.8 Child/Adolescent Module (ChM)        | 68 |
|   | 4.9 Inference Engine Module (IeM)        | 68 |

| 4.10 User Application  |
|--|
| 5 EXPERIMENTAL RESULTS   |
| 5.1 CeddCozum Calculation Comparisons92                                |
| 5.2 Suggestions Comparisons  |
| 6 CONCLUSION 104   |
| REFERENCES   |
| APPENDICES   |
| Appendix A: Suggestion Types119  |
| Appendix B: SQWRL Rules in OTO130                                      |
| Appendix C: Calculation Result Comparisons for CeddCozum and System140 |
| Appendix D: Suggestions of the Proposed System                         |

# LIST OF TABLES

| Table 1: Evidence-based strategies   | 8    |
|--|------|
| Table 2: Results obtained for the first, second, and third research categories | . 11 |
| Table 3: Percentile stages defined for pediatric patients [50]                 | . 20 |
| Table 4: Proteins and their single portion amount [50]                         | . 21 |
| Table 5: Dairy food and their single portion amount [50]                       | . 21 |
| Table 6: Features and functionalities shaped in the proposed system            | . 33 |
| Table 7: Description of user interactions in the system                        | . 35 |
| Table 8: DTPs and OTPs in OTO  | . 36 |
| Table 9: Comparison of weight, height, BMI % and z-scores of systems           | 131  |

# LIST OF FIGURES

| Figure 1: MVC Arhitecture                                    | . 26 |
|--|------|
| Figure 2: Entity Framework Example [58]                      | . 27 |
| Figure 3: System architecture and user interactions diagram  | .31  |
| Figure 4: Classes of OTO                                     | . 38 |
| Figure 5: Class diagram of the proposed system (1)           | . 50 |
| Figure 6: Class diagram of the proposed system(2)            | . 51 |
| Figure 7: Pediatric Patient Class                            | . 53 |
| Figure 8: Parent Class                                       | . 56 |
| Figure 9: Inspection(Clinical Examination) Class             | . 56 |
| Figure 10: Home Inspection (Examination) Class               | . 58 |
| Figure 11: Pediatric Patient Suggestion Related Classes      | . 58 |
| Figure 12: Notification Class                                | . 60 |
| Figure 13: Pediatric Patient Laboratory Result Classes       | . 61 |
| Figure 14: Summary Class                                     | . 62 |
| Figure 15: Reference Value Classes                           | . 63 |
| Figure 16: Growth Chart Example [71]                         | . 67 |
| Figure 17: Classes of IeM                                    | . 70 |
| Figure 18: Register User View For Admin                      | .71  |
| Figure 19: Login View  | . 72 |
| Figure 20: Pediatric Patient List Enlarged View HE Module    | . 73 |
| Figure 21: Patient Addition View HE Module                   | . 73 |
| Figure 22: Family Medical Background Addition View HE Module | . 74 |
| Figure 23: Patient Details Tracking View                     | .75  |

| Figure 24: Edit Information of Pediatric Patient View | 76 |
|---|----|
| Figure 25: Consultations Pending Reply View           | 76 |
| Figure 26: Clinical Examinations Of Pedric Patient    | 77 |
| Figure 27: Add/Edit Clinical Examination View (1)     | 78 |
| Figure 28: Add/Edit Clinical Examination View (2)     | 79 |
| Figure 29: Examination Details                        | 80 |
| Figure 30: Add Laboratory Result View                 | 81 |
| Figure 31: Menu Options For Patient Tracking          | 82 |
| Figure 32: Auxology Monitoring Table View             | 84 |
| Figure 33: Auxology Monitoring Graph View             | 84 |
| Figure 34: Dietician Suggestions View                 | 86 |
| Figure 35: Send Dietician Suggestion View             | 87 |
| Figure 36: Send Exercise Suggestions View             | 88 |
| Figure 37: Awards View                                | 89 |
| Figure 38: Treatments View                            | 89 |
| Figure 39: Laboratory View                            | 90 |
| Figure 40: Laboratory Result Graph View               | 91 |
| Figure 41: Summary View                               | 92 |
| Figure 42: Weight Z-Score Comparison                  | 94 |
| Figure 43: Weight Percentile Comparison               | 95 |
| Figure 44: Height Z-Score Comparison                  | 95 |
| Figure 45: Height Percentile Comparison               | 96 |
| Figure 46: BMI Comparison                             | 96 |
| Figure 47: BMI Z-Score Comparison                     | 97 |
| Figure 48: BMI Percentile Comparison                  | 97 |

# LIST OF ABBREVIATIONS

| AdM   | Administrator(Admin) Module                       |
|-------|---|
| BMI   | Body Mass Index                                   |
| CF    | Code First  |
| CMI   | Comprehensive Multidisciplinary Intervention      |
| CSS   | Cascading Style Sheets                            |
| DA    | Decimal Age                                       |
| DTP   | Data Type Property                                |
| ECPOP | Expert Committee for Pediatric Obesity Prevention |
| EF    | Entity Framework                                  |
| FBS   | Fasting blood plasma glucose                      |
| НС    | Head Circumference                                |
| HE    | Health Expert                                     |
| HTML  | Hyper Text Markup Language                        |
| LINQ  | Language Integrated Query                         |
| LMS   | Lambda Mu Sigma                                   |
| MVC   | Model-View-Controller                             |
| NDT   | Normal Distribution Table                         |
| OOP   | Object Oriented Programming                       |
| ORM   | Object Relational Mapper                          |
| ΟΤΟ   | Obesity Tracking Ontology                         |
| OTP   | Object Type Property                              |
| OWL   | Web Ontology Language                             |
| RML   | Rule Markup Language                              |

- SQL Structured Query Language
- SQWRL Semantic Query-Enhanced Web Rule Language
- SWM Structured Weight Management
- SWRL Semantic Web Rule Language
- UI User Interface
- WC Waist Circumference
- WHO World Health Organization

# Chapter 1

## **INTRODUCTION**

World Health Organization (WHO) defines obesity as abnormal or excessive fat accumulation that presents a risk to health [1]. In recent studies, it is known that various health problems have arisen due to feeding-related disorders especially during childhood and adolescence. One of them being obesity that has recently become a prevalent public health problem. Obesity may promote the risk for diseases such as diabetes, stroke, arthritis, some types of cancer and many more other health problems [2].

To prevent irrevocable consequences, self-monitoring of calorie intake and physical activity are critical and required behavioral changes, especially in childhood and adolescence. Conventionally, pediatric obesity patients are examined on a regular basis, the measurements are compared against pre-defined percentile values and the development of the pediatric patient is examined. The comparisons indicate several suggestions for the pediatric patients, that are proposed by the health expert to the patient as treatment advices. The suggestions are constituted by considering: (1) patient profile information, (2) medical background such as past/available diseases of the patient and the first/second degree relatives, and (3) decimal age, height, head and waist circumference, weight etc. which are presented as key metrics of the pediatric patient.

It can be said that obesity can be pragmatic and may cause irrevocable changes in the long run (i.e. Type 2 diabetes, certain types of cancer, heart diseases, sleep apnea, etc.) if individual-based treatment is not applied properly. Therefore, like all other health problems it is important to detect obesity at childhood and adolescence stage and form individual-based treatments accordingly [3]. In addition, ontology and rule knowledge-based smart medical solutions are very useful for early detection and tracking of obesity. Recently, major number of obesity management consultation systems are being developed for adults in general, are discussed and published in many recent studies. Unfortunately, the number of existing obesity management consultation systems for children and adolescent patients in software product markets is not sufficient. Therefore, the available systems do not include critical functions for pediatric obesity management.

This thesis discusses the design, implementation, and potential use of an ontology based mobile obesity management and consultation system for children and adolescent patients which infers and provides certain supportive dietary habits and physical activity suggestions as treatment steps. Proposed system provides remote consultation and tracking of child and adolescent patients during their treatment. The ontology-based decision support module (its inference engine) deduces a personalized supportive dietary habits and physical activity suggestions as treatment steps and makes the system acts as a smart medical assistant. The ontology knowledge base of the system is created using the following components: (1) ontology classes involving the "is a" relationship to form individuals and inheritance elements (2) object type and data type properties to provide the required key metrics

to calculate necessary inferred metrics for obesity management (3) semantic rules for implementing the inference engine of the proposed system.

In this thesis, the system architecture, working mechanism and user functionalities of the proposed system are discussed. Clearly, three main technical contributions are deliberated in next sections which are: (1) Obesity Tracking Ontology (OTO), (2) Semantic Web Rule Knowledge base, and (3) Inference Engine.

## **1.1 Problem Definition**

#### 1.1.1 Obesity

Abnormal or excessive fat accumulation that presents a risk to health is presented as obesity by the WHO [1]. Obesity may be a result of the calorie intake as well as dissipated energy imbalance. Calorie intake is closely related with obesity as if calorie intake goes beyond the calories burned, the risk of obesity increases considerably. According to WHO, in 2014, 13% of the world's adult population were found to be obese. In addition to this statistical data, it was predicted that 41 million children under the age of five, were declared to be obese. This fact has resulted in more deaths worldwide than those suffering from being underweight [1]. There are guidelines for the management of obesity to determine how obesity can be prevented or treated [4] [5] [6]. These guidelines suggest that obesity management should focus more on body composition improvement. Improving body composition can be achieved by increasing fat-free mass and in contrast reducing fat mass and waist circumference [4] [7]. Waist circumference is an important component for determining more accurate abdominal fat measurements [5]. This approach may be a useful tool in measuring fat free mass before and during obesity treatments [7] [8] [9]. If these guidelines are followed, significant clinical benefits may be achieved. These benefits include required amount of weight loss and an improved nutritional diet. In addition to this, increment of physical activity improving general fitness is promoted [10] [11].

A study conducted by certain researchers (Sharma et al., 2017) has shown that though two-thirds of Americans are overweight. The general public's perception of their weight has been preventing them seeking information and advice about obesity [12] [13]. Methods such as Cognitive Behavioral Therapy (CBT) facilitate better obesity management and can help overcome these barriers. CBT addresses behaviors that are required to be changed for successful weight loss and weight loss maintenance [13] [14] [15]. This means that CBT can constitute a long-term treatment and a prevention technique. A review of factors associated with successful chronic disease management showed evidence supporting the effectiveness of interventions to support self-management by patients [16]. These factors included a multidisciplinary program, a collaboration between a highly motivated patient and a committed and experienced team of health professionals [17].

The usage of internet on mobile devices is rapidly increasing each year as 80% of internet users have been cited as owning smartphones [18]. In addition to this, a recent study of 1,604 US smartphone owners conducted by a NYU Langone Medical Center shows that 58% of smartphone users have downloaded health-related applications (apps). The survey also identified that the users mostly likely to use a health app were often young, with a high income, good educational background and had a Body Mass Index (BMI) value in the obese range [19].

Upon further systematic review of research articles it has been determined that, selfmanagement and health expert inclusion are critical components of obesity management. These aspects can allow patients to monitor and control their calorie balance more effectively. Compounding individual based health expert feedback with a better understanding of the patients' condition, allow individuals to maintain an ideal BMI. Individualized feedback to patients was found to be far more effective in behavioral change. These findings support the usefulness and needfulness for development of electronic health systems such as mobile health (m-Health) apps to improve obesity self-management and other chronic health conditions [16].

In addition to the points discussed above, nowadays pediatric obesity is one of the most widespread health challenges [1]. To the best of our knowledge, there are several reasons that can cause obesity. Primarily, the major cause of obesity is inactivity for obese individuals. To be clear, individuals can be candidates for obesity because of their excessive calorie intake and insufficient activity. Secondly, there are many elements that take place in our life with the developing technology. One of these is extensive usage of smart devices. At present, most family members have at least one smart device. Due to the intensive use of smart devices, the physical activities of family members have decreased, resulting in a significant decrease in their quality of life. This situation is an open invitation to obesity problem especially in childhood period which emerges as an important pediatric health problem. Another reason can be hormonal problems which can also cause obesity [20].

### **1.1.2** Obesity in Pediatric Patients

Childhood obesity is a worldwide challenge in the current century. Cali et al. [21] have stated in their conducted study that about 110 million children in global are overweight or obese. Obesity can be controlled and treated if detected at an early stage preventing irrevocable consequences as mentioned. Tracking the improvements is a crucial component of obesity treatment. Next section reveals more information about the literature review conducted about systems related with obesity tracking and concepts that must be used when considering obesity.

# Chapter 2

# LITERATURE SURVEY

Some decisive scientific research studies found about obesity management during childhood and adolescence in the literature and several m-health apps in mobile markets are deliberated in this section. The studies and the m-health apps are especially criticized to understand recent developments on obesity management during childhood and adolescence. The acquired outcomes of the analysis have been emerged essential metrics and significant functions of the obesity management during childhood and adolescence. These essential metrics are described as background in the next section. Therefore, in this section, important requirements and functions for obesity control in children and adolescents have been revealed through the comparative analysis based on the decisive research studies investigated, and mobile apps found in mobile markets.

There are some crucial concepts and strategies that are deliberated by some researches (Pagoto et al., 2013) in the study conducted. It is believed that these strategies would be good contribution as evidence-based strategies when included in obesity management solutions [22]. Besides, it is known that behavioral change is required for efficient obesity management, and the evidence-based lifestyle interventions reflect behavioral weight-loss strategies. Table 1 summarizes the categorization of the evidence-based strategies that are to be considered in obesity management solutions [23].

| Concepts          | Description   |  |
|-------------------|---|--|
| Self-Monitoring   | Self-monitoring capabilities for weight meals and nutrition |  |
| Goal Setting      | Goal setting with/without customization                     |  |
| Healthy Eating    | Healthy eating support including information, education     |  |
|                   | and skills development                                      |  |
| Physical Activity | Physical activity support development                       |  |
| Social Support    | Personalized social support                                 |  |
| Weight & Health   | Assessment with/without personalization                     |  |
| Assessment        |   |  |
| Motivational      | Strategies including prompts, rewards, or gamified design   |  |
| Strategies        |   |  |
| Feedback          | Personalized feedback                                       |  |

Table 1: Evidence-based strategies [23]

In this thesis, the literature review is conducted based on the above-mentioned concepts and inclusion criteria. Therefore, the obtained results are categorized in three primary research areas.

Table 2 summarizes results of the research about obesity management from the reviewed related articles, research projects, and mobile apps. The first research area (labeled as MS in Table 2) is about recent mobile and Web based system proposals about obesity management in literature. Various research articles are investigated and some of them are discussed to indicate the required information based on obesity management during childhood and adolescence. Furthermore, how such systems effect their users is discussed.

The second research area (labeled as AA in Table 2) is about key and inferred metrics for obesity management which are crucial metrics to assess obesity risk during childhood and adolescence. The aim to examine these research articles is to reveal the basic principles of pediatric obesity control (e.g. percentage, BMI, z-score,

waist circumference, etc.) and obtain a basis for development of the proposed system.

The third research area (labeled as MA in Table 2) is conducted to find out current mobile apps and systems in markets for obesity management. The mobile apps found are analyzed to reveal most critical functions which the ways can be to cope with obesity especially during childhood and adolescence periods. In our research, English language smartphone apps from the Apple and Google Play mobile markets dealing with obesity control are mainly selected. The search terms "weight loss" and "obesity" have been used to find out close apps. The apps are selected which allow their users to track their obesity risk (e.g. BMI tracking, calorie consumption tracker) and/or guide them about obesity control such as giving cooking tips, preserving tip, proper diet plan, health tips etc. Entire features and functionalities of the apps selected have independently assessed by two software engineers for defining requirements to develop advance apps or systems. The outcome of the market research with the "Obesity" term produced 250 hits on the Google Play store. Of the 250 hits, the search identified 34 of the apps as relevant to obesity management, of which 9 met the inclusion criteria (evidence-based strategies). Moreover, out of 9 apps, only one app incorporated all suggestions for patient-focused obesity management from the guidelines provided in this review, including a BMI calculator, body fat percentage calculator, aerobics exercises for weight management, diet plans, and calorie burning charts. Furthermore, the application offers protocols for holistic techniques for weight-loss, as weight is the major catalyst cause of obesity.

The essential metrics in childhood and adolescence obesity management are described as background in next section. After that, important requirements and functions for obesity control in children and adolescents have been revealed through the comparative analysis based on investigated decisive research studies and mobile apps.

| #    | Area |                                 | Content                             |                               | Outcome                     |
|------|------|---------------------------------|-------------------------------------|-------------------------------|-----------------------------|
|      |      | Objective                       | Strategies Used                     | Results                       |                             |
| [22] |      | Developing a mobile system      | Self-determination theory (theory   |                               | Investigates the effect of  |
|      |      | to increase physical activities | of motivation) [22] [24] and        |                               | MSs on obesity              |
|      | MS   | and reduce time spent in        | social cognitive theory (related to | usage (The app was not used   | management.                 |
|      |      | front of screens during         | how individuals acquire             | as expected).                 |                             |
|      |      | adolescence.                    | knowledge by observing others)      |                               |                             |
|      |      |                                 | [22] [25] used as strategies.       |                               |                             |
| [26] | MS   | Developing an ontology-         | Semantic rules and ontology as      | Although there are some       | The system results from the |
|      |      | based system for chronic        | knowledge base for providing        | restrictions of the           | inference and manual        |
|      |      | diseases (chronic kidney        | dietary consultation.               | ontological knowledge-        | dietician calculation and   |
|      |      | disease is taken as the         |                                     | based systems, a pilot        | suggestions are the same.   |
|      |      | domain).                        |                                     | system has been developed.    |                             |
| [27] | MA   | • • • •                         | An assessment of top-rated apps     | Half of the examined apps     | Comparative analysis of     |
|      |      | are developed for               | found in iTunes App Store is        | were concluded to be          | existing apps in iTunes     |
|      |      | diet/nutrition and              | carried out using predetermined     | behavioral and the other half | store.                      |
|      | 2.50 | anthropometric tracking.        | inclusion/exclusion criteria.       | as cognitive.                 |                             |
| [28] | MS   |                                 | Examined articles are classified    | The articles surveyed         | The results indicate        |
|      |      | to indicate the impact of       | -                                   |                               | comparisons of two groups   |
|      |      | mobile apps on obesity-         | that constitute the effect of       | groups. One group used        | in terms of anthropometric, |
|      |      | related anthropometric,         | mobile apps on childhood            | mobile apps and the other     | psychosocial (related with  |
|      |      | psychosocial and behavioral     | obesity.                            | (control group) does not.     | the knowledge, attitude and |
|      |      | outcomes in adolescents and     |                                     |                               | motivation), and behavioral |
|      |      | children.                       |                                     |                               | outcomes (related with goal |
|      |      |                                 |                                     |                               | setting, diet, physical     |
|      |      |                                 |                                     |                               | activity and screen time).  |

Table 2: Results obtained for the first, second, and third research categories

| Table 2 | (continued) |
|---------|-------------|
|---------|-------------|

| [29] | MA | Searching available apps<br>including evidence-based<br>strategies (personalized<br>feedback, health care expert<br>involvement, etc.) in mobile<br>markets.                    | (IOS, Android, Blackberry,                          | Only 393 apps were found<br>suitable and included any of<br>evidence-based strategies.     | Comparative results of existing apps in mobile markets.  |
|------|----|---|---|--|--|
| [30] | MA | Analyzes the content of apps<br>of iPhone/iPad with regards<br>to two critical behaviors for<br>weight loss, healthy eating<br>and physical activity for<br>pediatric patients. | and 7 behavioral targets**<br>recommended by Expert | 61.4% (35 apps) of the reviewed apps do not utilize any of the ECPOP recommendations.      | Comparative results of<br>existing apps in iTunes<br>store, overall idea of the<br>criteria and<br>recommendations that<br>should be included in these<br>apps to make them<br>sufficient. |
| [31] | AA | BMI is a less effective<br>method for early childhood<br>obesity. Waist<br>circumference is a more<br>accurate measure than BMI.  | by age and gender in 0-6-year-old                   | useful clinical tool to detect<br>preschool age children who<br>may be at a higher risk of |  |

| Table 2 (continued) | continued) |
|---------------------|------------|
|---------------------|------------|

|           | ·  | ,   |                        |                             |                              |
|-----------|----|---|------------------------|-----------------------------|------------------------------|
| [32]      | AA | Integrate the existing updated reference    | LMS method [33]        | Weight and height values in | Detailed information about   |
|           |    | standards for the growth of Turkish infants | was used in analysis   | Turkish children were       | LMS method, percentile       |
|           |    | and children, compare these with WHO        | and construction of    | slightly higher and showed  | and z-score usage for        |
|           |    | reference data, data from some European     | the percentile charts. | higher values for head      | analyzing and comparing      |
|           |    | countries and with previous local data.     |                        | circumference compared to   | different data. Tables of    |
|           |    |   |                        | WHO reference data.         | reference values for         |
|           |    |   |                        |                             | children/adolescents for     |
|           |    |   |                        |                             | different percentiles and z- |
|           |    |   |                        |                             | scores.                      |
| [34]      | AA | Give detailed information about obesity     | -                      | -                           | Detailed information about   |
|           |    | and recommendations and prevention          |                        |                             | obesity and                  |
|           |    | techniques that should be included          |                        |                             | recommendations that         |
|           |    | treatment.                                  |                        |                             | should be followed for       |
|           |    |   |                        |                             | treatment and prevention     |
|           |    |   |                        |                             | techniques.                  |
| N/4 (10)1 |    |   |                        |                             |                              |

\* The eight intervention strategies recommended by ECPOP are (i) calculate and plot BMI over time, (ii) assess motivation to make changes, (iii) use motivational interviewing(strategies), (iv) tailor strategies to a specific case,(v) set goals/limits, (vi) examine environmental influences, (vii) involve the whole family, (viii) combine multiple behavior changes [30].

\*\* The seven behavioral targets recommended by ECPOP are (i) reduce sugar-sweetened beverages, (ii) consume greater than or equal to nine servings of fruits and vegetables per day, (iii) decrease TV time, (iv) eat breakfast every day, (v) cook at home, (vi) eat together at the table, (vii) do  $\leq 1$  hour/day of physical activity [30].

### 2.1 Background

This section discusses key metrics and Lambda Mu Sigma (LMS) method [33] essential for obesity management during childhood and adolescence. The metrics included in the proposed system are divided into two categories that are *asserted key metrics* and *inferred key metrics*. Instant measurements and information directly taken of the children/adolescents are accepted as asserted key metrics. Inferred metrics are calculated from key metrics by using predefined functions and Normal Distribution Table (NDT) [33]. The equations used to calculate the inferred metrics from the key metrics are given and discussed in the next section.

Beside these, LMS method is a crucial and well-known method for obesity management during childhood and adolescence which is developed by Cole [33]. The researcher used a statistical technique for composing references of auxological parameters in children [33] [35]. L value is calculated using the Box-Cox transformation which obtains the comparative normality. This value is calculated for each age group and the trends for each age group are gathered together and summarized by using a curve. M value is the mean and S value is the coefficient of variation for the specific gender and age group [35]. Z-score is another metric which is calculated by using the L, M, S values corresponding to gender and decimal age values of the child patient. Z-score is then converted to the relevant percentile metric by using NDT [36]. Obesity can be prevented or treated by providing suitable dietary/physical suggestions to the pediatric patient considering the inferred key metrics. Further details about the metrics are given in Sections 6.1 and 6.2.

#### 2.1.1 Asserted Key Metrics

Asserted key metrics are *date of birth, height, weight, head circumference, waist circumference* and *gender* information for obesity management during childhood and adolescence periods [31] [32] [37] [38]. These key metrics are the building blocks of the inferred metrics that are used to determine the growth, nutritional or obesity status of the pediatric patient [36].

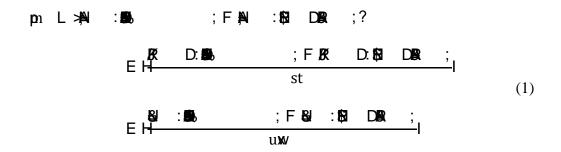
- **Date of Birth**: The date of birth is required to calculate the decimal age inferred metric of a child/adolescent patient.
- **Height**: Height is used for monitoring the development of child/adolescent patient. It is measured in centimeters (cm) and used for calculating BMI inferred metric [32].
- Weight: Weight is used for monitoring the development of child/adolescent patient. It is also used to determine the fat amount in the body which highly effects obesity management. Weight is measured in kilograms (kg) and used for calculating BMI inferred metric [32].
- Head Circumference (HC): HC corresponds to the development of child/adolescent, it denotes extreme or limited development and it is measured in centimeters. If the HC measurement falls outside the percentiles 99.6 and 0.4, the size and shape is categorized as abnormal [38].
- Waist Circumference (WC): WC is an indicator of health risk associated with excess fat around the waist. WC helps to monitor the proportion of body composition and it can be used as a substitute for abdominal fat [4]. The percentile for WC should be less than 90 to be in the accepted range. Values above the 90th percentile is interpreted as central obesity [31] [37].

- **Gender**: The reference values for L, M, S values differ by gender and decimal age. This fact imposes an additional importance for gathering gender information from pediatric patients [32].
- Medical Background of Relatives (Health Risk): The medical background such as type2 diabetes, obesity, heart disease etc. existence at the first- or seconddegree relatives of the pediatric patient, propose a health risk for the patient affecting obesity. Medical background of relatives constitutes a significance for suggestion providing to the patient [3].

## 2.1.2 Inferred Key Metrics

Inferred metrics are *BMI* [32], *z-score metrics* (*BMI z-score*, *Height z-score*, *Weight z-score* [32], *HC z-score* [32] [38], *and WC z-score* [31] [37]), and relevant percentile metrics (*BMI percentile*, *Height percentile*, *Weight percentile* [32], *HC percentile* [32] [38], *and WC percentile* [31] [37]) that are used to determine the obesity risk level of a child/adolescent patient [3]. Obesity can be prevented or treated by providing suitable dietary/physical suggestions to the pediatric patient considering the inferred metrics. Further details about the metrics are given below.

• **Decimal Age (DA):** DA of children/adolescent is calculated as the difference between the birth date and the examination date. The following equation is used to calculate the decimal age. *CurrentDate* denotes the examination date of the pediatric patient. The metric is used to determine the L, M, S values.



BMI: BMI is a person's weight in kilograms divided by the square of the height in meters. A high BMI can be an indicator of high body fat. Generally, for adults older than 20 years: BMI below 18.5 is considered *underweight*. BMI between 18.5 and 24.9 is considered as *healthy weight*. BMI between 25 and 29.9 is considered *overweight* and a BMI of 30 and above is considered *obese*. In children/adolescents BMI percentile less than 5 is denoted as underweight. In addition, BMI percentiles greater than 85 belongs to the overweight and obese categories. The range between the 5<sup>th</sup> and 85<sup>th</sup> percentiles corresponds to a healthy weight in children/adolescents [39]. BMI can be calculated by using the following equation [32].

nyu L 
$$\frac{9\text{AECDP}}{*\text{AECDP}^6}$$
 (2)

Z-score: Z-score metrics are *BMI z-score*, *Height z-score*, *Weight z-score*, *HC z-score*, and *WC z-score* [31] [32] [37] [38]. NDT is composed of z-score values and corresponding percentiles. Z-scores allow mapping the key input metrics to the relevant percentile metrics (*BMI percentile*, *Height percentile*, *Weight percentile*, *HC percentile*, and *WC percentile*) for obesity control [31] [32] [37] [38]. Z-score metrics are calculated using the following equations [32]. L, M, S values correspond to the reference values for each gender and decimal age [39].

$$\check{\mathbf{g}} + F \mathbf{w} = L \frac{\frac{9\mathbf{E} - DP}{\hat{\mathbf{F}}} + F s}{5}$$
(3)

$$t \check{\mathbb{Z}} \qquad \dagger \mathbf{F} \overset{*}{\mathsf{K}}_{\mathbf{0}} \qquad \mathbf{L} \qquad \frac{\overset{*}{\overset{*}{\overset{}}} \mathbf{A} \mathbf{E} \mathbf{O} \mathbf{P}}_{?} \overset{*}{\overset{*}{\overset{}}} \mathbf{F} \mathbf{s}}{.5} \tag{4}$$

to 
$$\dagger F \%$$
 L  $\frac{\frac{*\%}{1.5}}{.5}$  (5)

$$\oint \quad \dagger \mathbf{F} \, \mathbf{\romega} \qquad \mathbf{L} \; \frac{\frac{9\%}{.5} \mathbf{\mathring{F} s}}{.5} \tag{6}$$

nyu 
$$\dagger F \%$$
  $L \frac{\frac{}{/} F s}{.5}$  (7)

• **Percentile:** Percentile metrics are *BMI Percentile, Height Percentile, Weight Percentile, HC Percentile,* and *WC Percentile.* Percentiles are used to determine the children's growth and nutritional status [40] [41]. Percentiles are calculated by using the z-score and the NDT. Percentile value corresponding to the z-score value is retrieved by using the NDT if the z-score value is positive. However, if the z-score value is negative, the corresponding value on NDT is subtracted from 100 to find its percentile [36]. Percentile metrics have several categories based on certain pre-determined ranges. These categories are used to determine the recent growth and nutritional status of a pediatric patient [31] [32] [37] [42].

In the survey conducted by Neyzi et al. the critical percentile values for different age groups of Turkish children/adolescents were determined [32]. Neyzi et al. compared the outcome reference standards with WHO reference data [43] [44], data from some European countries [45] [46] [47] and with past local data [48] [49]. LMS method was used by the researchers in construction of the percentile charts of outcome reference values. The study sample child/adolescent group consisted of 2391 boys

and 2102 girls aged between 15 days and 60 months of age. The measurements of these children (BMI, weight, height, HC, and WC) were taken by trained personnel and compared with other data mentioned previously. The comparison of the gathered data with other relevant data have resulted in the reference values for Turkish children aged between 0-18 [37].

The study conducted have provided the reference LMS values, that are used to perform the necessary calculations in the mobile system proposed in this thesis. Further details will be given in the following sections.

The percentile range boundaries are significant when determining the obesity stage of the pediatric patient and providing necessary suggestions. Table 3 summarizes the percentile ranges corresponding to different stages of obesity in pediatric patients.

| Percentile Range   | Description         |  |
|--------------------|---------------------|--|
| Boundary           |                     |  |
| ( <b>&lt;3.</b> p) | Underweight         |  |
| ( <b>3-15.</b> p)  | Risk of Underweight |  |
| (15-85. p)         | Normal Weight       |  |
| (85-97. p)         | Overweight          |  |
| (>97. p)           | Obese               |  |

Table 3: Percentile stages defined for pediatric patients [50]

### 2.1.3 Dietary and Physical Suggestions

The dietary and physical suggestions are significant for obesity treatment of children and adolescents to promote necessary behavioral changes. The nutrition intake suggestions are formed considering calories, protein, fruits, vegetables, grains and dairy amounts appropriate for the age group of the pediatric patient. Every individual needs the same type of nutrients but in different amounts in different ages. Insufficient amounts of any of the nutrients can cause problems such as deficiency of Calcium, Vitamin D, Anemia etc. [50]. The approximate amounts are summarized in suggestions in Appendix A.

The dietary intake suggestions are designed with the professional consultancy of a dietician. Different age groups require different daily portion intakes. Following tables include details of "one portion" defined for each nutrition category. Portions impose a crucial importance in diet and should be followed. The protein category includes food like egg, meat etc.; the diary category include milk, yoghurt etc. Table 4 and Table 5 demonstrate the diary and the portion details [50].

| Food  | Amount  |  |
|---|---|--|
| Egg   | 2 small-sized / 100 g   |  |
| Meat (cooked)                                     | 3-4 grilled meatballs / 2 hamburger<br>meatball / 1 palm sized meat piece / 1<br>large rib / 80 g |  |
| Chicken (cooked)                                  | 1 medium sized baguette chicken/ 1<br>palm sized meat piece / 80 g                                |  |
| Fish (cooked)                                     | 1 hand sized thin piece / 1 palm sized thick piece / 150 g  |  |
| Small fish (cooked)                               | 150 g   |  |
| Tuna  | 100 g (water excluded)  |  |
| Shrimp and other sea food (cooked)                | 12-15 small pieces / 100 g  |  |
| Chickpea, beans, kidney bean, broad bean (boiled) | 2 small scoops / 8-10 spoons / 130 g  |  |
| Hazelnut  | 28-30 / A handful / 30 g  |  |
| Walnut  | 4-5 large / 6-7 medium / 10-12 small<br>whole walnuts / A handful / 30 g                          |  |
| Almond  | 24-26 / A handful / 30 g  |  |
| Peanut  | 27-30 / A handful / 30 g  |  |
| Cashew nuts                                       | 18-20 / A handful / 30 g  |  |
| Sunflower seeds                                   | 1 cup / 5 handful / 60 g (crust included)   |  |
| Pumpkin seeds                                     | <sup>1</sup> / <sub>2</sub> cups / 2.5 handful / 40 g (crust included)                            |  |
| Pistachio   | 2 handful / 60 g (crust included)   |  |

Table 4: Proteins and their single portion amount [50]

Table 5: Dairy food and their single portion amount [50]

| Food               | Amount                                     |
|--------------------|--|
| Milk               | 1 cup / 240 mL                             |
| Yoghurt            | 1 cup / 1 small bowl / 240 mL              |
| Yoghurt(home-made) | 1 cup / 1 small bowl / 240 mL              |
| Kephir             | 1 cup / 240 mL                             |
| Buttermilk drink   | 1.5 cups / 1 large glass / 350 mL          |
| White cheese       | Size of 3 fingers / 2 match box big / 60 g |
| Kashar cheese      | Size of 2 fingers / 40 g                   |

In addition to the dietary suggestions, the physical suggestions (e.g. reduce daily TV/screen activities to less than 2 hours) are proposed by considering the BMI percentile level of pediatric patients. The suggestions considered are explained in detail in further sections.

### 2.1.4 Laboratory Results

The blood values and urine values should be examined by HE for providing the best and the most accurate treatment. The tests that should be inspected in pediatric patient obesity are given as [51]:

- Fasting blood plasma glucose (FBS)
- Complete urine analysis
- Fasting serum lipid profile (total cholesterol, HDL-cholesterol, LDL-cholesterol, total cholesterol / HDL cholesterol and triglycerides)
- Serum uric acid measurement
- Liver enzymes (ALT, AST, GGT, ALP)
- TSH level if necessary

### 2.2 Motivation and Objectives

The number of existing mobile-based obesity tracking systems for children and adolescent patients in mobile markets is not sufficient. Therefore, the available apps in mobile markets do not include critical functions for obesity control during childhood and adolescence. The focus of this thesis study is developing an Ontology Knowledge-based Mobile Medical Expert System for Obesity Management during childhood and adolescence which infers and provides certain supportive dietary habit and physical activity suggestions as treatment steps when necessary. In the thesis, the comparative analysis, system architecture, working mechanism and user functionalities of the system are discussed. Recently, many studies about mobilebased obesity tracking systems mostly for adults have been discussed and published in literature. Three main technical contributions of the developed system: (1) Obesity Tracking Ontology, (2) Semantic Web Rule Knowledge-base and (3) Inference Engine are deliberated.

### **2.3** Outline of the Thesis

The rest of this thesis is organized as follows: Section 2 discusses the survey results performed based on scientific research studies for obesity in the literature and m-health apps for obesity control in mobile markets. In addition to the survey, it also includes the background information gathered considering pediatric patient obesity tracking. Section 3 presents the methodology in terms of the tools used when developing the thesis system. Section 4 presents the design and implementation of the system in terms of system architecture, working mechanism and user functionalities of the proposed system. In addition, the development of the ontology and rule knowledgebase of the system is also included in Section 4. Section 5 presents the experimental results of the system proposed in this thesis. Section 6 is dedicated to conclusions.

## Chapter 3

## METHODOLOGY

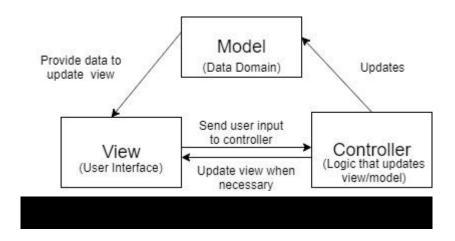
### 3.1 Used Tools

#### **3.1.1 MVC Architecture**

MVC(Model-View-Controller) is a software design approach which provides the opportunity to separate the business logic and view of the application. Model is the component that is responsible for data domain of the application. It specifies the fields that should be held in each table. Current states of the model objects are held in the database with the help of model component [52]. View component is responsible for the User Interface (UI) handling of the application being developed. The third component, controller interacts with the user input from the View, contains functions that process the necessary model state data and update the Model component members accordingly. The interactions between the components are summarized in Figure 1.

There are several points that make using MVC architecture reasonable. One of them is the fact that, making changes is easy since the input, business logic and UI layers are separated. In other words, for instance when the UI component is needed to be changed, only that component is exposed to changing and the other components may remain unmodified if not needed [53]. In addition to separated layers, MVC architecture supports parallel developing where multiple people can work on different layer components at the same time. This becomes an advantage on the long view to be able to fasten the application development [54].

The system proposed in this thesis is developed using ASP.NET MVC architecture. 10.6% of all websites with known server-side languages have been constructed using ASP.NET as a server-side language [55]. Considering this fact and the sources available due to the prevalence, ASP.NET is chosen as the server-side programming language for developing the system. In addition to this, ASP.NET is implemented using Object Oriented Programming (OOP) approach and languages suitable for this approach for instance C#. OOP approach is useful as it allows easy problem fixing. This means that, when an object causes an error; the related class can be debugged directly for the error [56]. Basic process of debugging, helps to fasten the development process. Considering the benefits mentioned above, MVC architecture is used to develop the pediatric obesity tracking system in this thesis.



#### 3.1.2 Visual Studio

Visual studio is a development environment produced by Microsoft. VS contains a code editor with code completing property which makes developing an application faster and helps the developer. Moreover, debugging is made easier at Visual Studio and application development becomes easier and faster with this provided property [57]. The given opportunities and user friendly view caused VS to be used when developing the proposed system.

### 3.1.3 Entity Framework

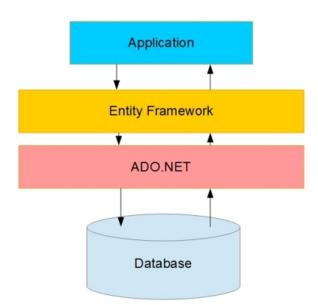


Figure 2: Entity Framework Example [58]

Entity Framework (EF) is an Object Relational Mapper (ORM) that allows the developer to use Code First (CF) approach to map classes to database. In Code First approach the fields are defined in the model classes as properties and automatically converted to database fields by EF. This opportunity decreases the time taken to arrange the fields and related foreign keys of the database, instead the related property classes are added and the database is updated accordingly. In the development process of the system proposed in this thesis, utilizing EF and CF

approach reduced the effort and time taken significantly. Further, the object oriented approach assimilated by the EF, made defining classes which are then mapped to ontology classes, class properties and tables easier [59] [60]. An instance working architecture for EF is given in Figure 2. Conceptual model is defined as the model of the application objects. EF, is responsible for mapping the conceptual model to the database.

Language Integrated Query (LINQ) queries are used by EF, to query the underlying database. LINQ is a higher level querying language that is integrated to C# or other languages. Unlike Structured Query Language (SQL); LINQ is not expressed as string and it contains code completion property inside the development environment. In addition, it contains type checking at compile time [61]. Developer is given more opportunity to focus on the conceptual model rather than handling database compatible query strings. Additionally, without forming joins cross tables can be queried using LINQ, as a result making querying effortless [62]. Despite the advantages, SQL is needed at some points to handle some database operations like triggers. Therefore, both querying languages are useful for specific operations.

#### 3.1.4 Bootstrap

Bootstrap is the world's most popular library for developing front-end components. It is used to develop responsive systems compatible with all size devices. In addition to being very popular, to develop a user interface, full knowledge of Hyper Text Markup Language(HTML) and Cascading Style Sheets(CSS) is not required as Bootstrap has many open sources and necessary support. Further, for a fully customized development Bootstrap is very suitable as required components can be changed rapidly and easily by the developer [63].

28

### 3.1.5 Protégé

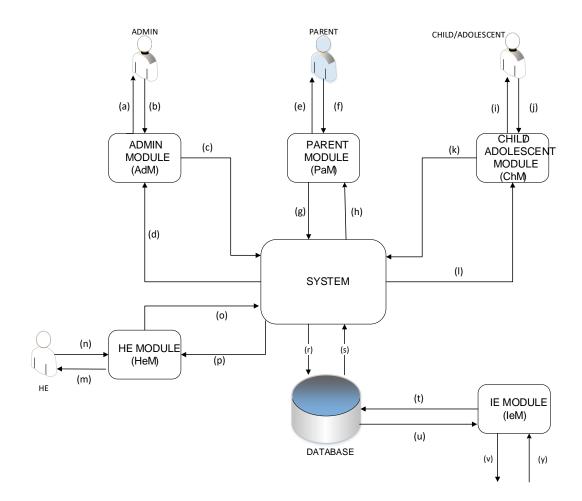
Protégé is an open source platform developed by Stanford University, that is used to develop knowledge-based applications using web semantics. It uses Web Ontology Language (OWL) to allow development of ontology-based applications. [64]. The knowledge-based expert systems used for decision making is created using Protégé editor. Further details will be given in the upcoming sections giving detailed information about the ontology-base of the system proposed in this thesis. In addition, Protégé provides a user interface for creating ontologies, making creation clarified and more schematic [64] [65].

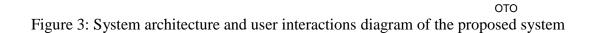
# Chapter 4

# **IMPLEMENTATION**

### 4.1 System Architecture

This section introduces the system architecture of the proposed system. Figure 3, demonstrates the system architecture and user interactions of the proposed system. As shown in the figure, the system includes five main modules which are (1) Administrator(Admin) Module (AdM), (2) HE Module (HeM), (3) Parent Module (PaM), (4) Child/Adolescent Module (ChM), and (5) Inference Engine Module (IEM). In addition, three types of interaction are defined and considered in the system: (1) User Interaction (UI) is between the user and system modules. (2) System Interaction (SI) is done among all modules and the system. (3) Component Interaction (CI) is found between the components of the system with each other.





The module functionalities are explained in detail in Sections 10.5 - 10.9. All interactions performed by the proposed system are shown in Table 6.

The data needed for performing the system's functionalities is explained in this section, which is gathered either by HE during inspection, or by parents at home, or by the adolescent using the mobile module of the system. The use of the proposed system starts when the child / adolescent patient periodically comes for medical examinations. HE is able to enter profile data with the key metrics of the child/adolescent etc. As mentioned earlier, BMI and WC are critical measurements

for child/adolescent patients that should be monitored to determine the development pattern and the risk of pediatric obesity. The time between medical examinations is usually more than two or three months [3] [66]. This fact means that, parents also are responsible and encouraged to enter the relevant measurements of their child/adolescent to the system for performing continuous and efficient obesity tracking. Because, the parents enter these measurements simply and in shorter periods of time to promote continuity. The information entered over the system according to the user types are categorized in three:

(1) **Personal data**: Personal data such as name, surname, date of birth, gender for all types of users are gathered. Parents can enter the information of their children using "Add Child" card. HEs also can add their patients' with their medical history and personal information by using a "Add Patient" card.

(2) Medical background: The parents can also enter available diseases of their children or medical history of the first/second degree relatives during registration by using the card. This data is needed to be collected since some diseases owned which may be genetic may increase the obesity risk of a child/adolescent patient. For instance; if parents or first/second degree relatives have obesity, fat level anomaly, Type 2 diabetes, hypertension or heart disease, then the risk of child/adolescent obesity becomes considerably higher. In addition, if the parents or any first/second degree relatives have an obesity history, or if the mother suffered from diabetes during pregnancy, then the risk also increases.

(3) **Key metrics:** The rest of the information requested by the system are key metrics such as date of birth, height, weight, HC, WC, gender, etc. The asserted key metrics are gathered by users to obtain the inferred key metrics which are needed to perform the following system functions as shown in Table 6.

| Definition            | finition Input Outputs   |   | User                |  |
|-----------------------|--------------------------|---|---------------------|--|
| <b>BMI Calculator</b> | Weight (kg), Height (cm) | BMI Value   | Parent, Patient, HE |  |
| BMI Z-Score           | BMI Value, Gender,       | BMI Z-Score Value   | HE                  |  |
| Calculator            | Decimal Age              |   |                     |  |
| <b>BMI Percentile</b> | BMI Z-Score, NDT         | BMI Percentile (%)  | HE                  |  |
| Calculator            |                          |   |                     |  |
| Weight Z-Score        | Weight Value, Gender,    | Weight Z-Score Value  | HE                  |  |
| Calculator            | Decimal Age              |   |                     |  |
| Weight Percentile     | Weight Z-Score, NDT      | Weight Percentile (%)   | HE                  |  |
| Calculator            |                          |   |                     |  |
| Height Z-Score        | Height Value, Gender,    | Height Z-Score Value  | HE                  |  |
| Calculator            | Decimal Age              |   |                     |  |
| Height Percentile     | Height Z-Score, NDT      | Height Percentile (%)   | HE                  |  |
| Calculator            |                          |   |                     |  |
| HC Z-Score            | HC Value, Gender,        | HC Z-Score Value  | HE                  |  |
| Calculator            | Decimal Age              |   |                     |  |
| HC Percentile         | HC Z-Score, NDT          | HC Percentile (%)   | HE                  |  |
| Calculator            |                          |   |                     |  |
| WC Z-Score            | WC Value, Gender,        | WC Z-Score Value  | HE                  |  |
| Calculator            | Decimal Age              |   |                     |  |
| WC Percentile         | WC Z-Score, NDT          | WC Percentile (%)   | HE                  |  |
| Calculator            |                          |   |                     |  |
| Weight Tracker        | Weight (kg), Date        | Weight Development Graph, Table                               | Parent, Patient, HE |  |
| Weight Percentile     | Weight Percentile (%),   | %), Weight Development Graph Including Reference Lines For HE |                     |  |
| Tracker               | Decimal Age              | Boundary Percentiles[31]                                      |                     |  |
| Height Tracker        | Height (cm), Date        | Height Development Graph, Table Parent, Patier                |                     |  |
| Height Percentile     | Height Percentile (%),   | Height Development Graph Including Reference Lines For        | HE                  |  |
| Tracker               | Decimal Age              | e Boundary Percentiles[31]                                    |                     |  |

Table 6: Features and functionalities shaped in the proposed system

| Fable 6 (continued)       |  |   |                     |  |
|---------------------------|--|---|---------------------|--|
| HC Percentile             | HC Percentile (%),   | HC Development Graph Including Reference Lines HE |                     |  |
| Tracker                   | Decimal Age  | For Boundary Percentiles[31]                      |                     |  |
| WC Tracker                | WC (cm), Date  | WC Development Graph, Table                       | Parent, Patient, HE |  |
| WC Percentile             | WC Percentile (%),   | WC Development Graph Including Reference Lines HE |                     |  |
| Tracker                   | Decimal Age  | For Boundary Percentiles[31]                      |                     |  |
| <b>Dietary Suggestion</b> | BMI Percentile, Gender,  | Appropriate Dietary Suggestions                   | Parent, Patient, HE |  |
|                           | Decimal Age  |   |                     |  |
| Physical Activity         | BMI Percentile, Gender,  | Appropriate Physical Activity Suggestions         | Parent, Patient, HE |  |
| Suggestion                | Decimal Age  |   |                     |  |
| Consultation              | Pediatric Patient File   | Consultation From Other HEs About the Sent        | HE                  |  |
| Requirement               |  | Patient   |                     |  |
| Laboratory Result         | Laboratory Results of  | Laboratory Result Table HE                        |                     |  |
| Tracking                  | Pediatric Patient  |   |                     |  |
| <b>Patient Summary</b>    | Pediatric Patient Info.  | Weekly, monthly, yearly etc. Summary              | HE                  |  |
| Award Assignment          | Pediatric Patient  | Awards  | HE                  |  |
|                           | Assignments  |   |                     |  |
| Notifications Service     | ifications ServiceData from All ModulesNotifications about new suggestion, suggestionA |   | All                 |  |
|                           |  | reminder, award etc.                              |                     |  |
| Display Profile           | User Profile Info.   | Profile   | All                 |  |
| Display Awards            | Patient Award Info.  | Awards  | Parent, Patient, HE |  |
| Display Current           | Patient Suggestion Info.   | o. Suggestions Parent, Patie                      |                     |  |
| Suggestions               |  |   |                     |  |
| <b>Display Suggestion</b> | Patient Suggestion   | Suggestion History Parent, Pat                    |                     |  |
| History                   | History.   |   |                     |  |
| User Registration         | User Personal Info.  | User Account                                      | Admin               |  |
| User Account              | User Account   | Edited User Account                               | Admin               |  |
| Editing                   |  |   |                     |  |

### **4.2 System Users and Interactions**

This section explains user types and their roles in the system. System architecture diagram and user interactions of the system are demonstrated in Figure 3. Table 7 summarizes the interactions found in the system. The system users and their responsibilities are defined as follows:

• **Health Expert (HE):** HEs provide professional support and monitor to the registered child/adolescent patients by observing their development. HEs constitute proper suggestions, awards, motivational strategies and give feedback to their patients in order to increase their motivation based on their achievements and measurements.

• **Parent:** Parents are responsible for monitoring and providing instant information required for the system about their children/adolescents. In the parent module, for continuity, entering of the key metrics of their child/adolescent at shorter intervals (weekly or twice a month) is expected. However, monitoring of HEs require continuous measurement about a patient at longer intervals (quarterly). In addition, the completion of the assigned activities and treatments by HEs are needed to be checked by parent users regularly.

• **Child/Adolescent Patient:** Patients are able to use their pediatric patient module to check their achievements and receive the rewards assigned to them. In addition, the patients can observe next milestones and suggestions proposed by the system, to be a healthier person and reach their planned goal. Patient also marks the physical activities which are assigned by his/her registered HE, as completed or not completed. Monitoring of physical activities, completed suggestions is important for monitoring obesity risk during treatment.

• Admin: Admin is responsible for creating and registering the users and configure the system. Also, the other user operations are all handled by admin.

Table 7: Description of user interactions in the system

| Interaction  | Туре | Description   |  |  |  |
|--------------|------|---|--|--|--|
| (a)          | UI   | System user profiles and other user information(info) are sent to the administrator(admin) by the AdM.  |  |  |  |
| (b)          | UI   | Admin sends requests to the system for user registration, user account editing through the AdM.   |  |  |  |
| (c)          | SI   | The admin requests about user registration etc. are sent to system using the AdM.   |  |  |  |
| ( <b>d</b> ) | SI   | User accounts and details requested by the admin are sent to the AdM.   |  |  |  |
| (e)          | UI   | Development graphs, assigned suggestions, achievements, awards(**), necessary measurements etc. of the pediatric patient are sent to the parent via PaM.                                      |  |  |  |
| ( <b>f</b> ) | UI   | Development graphs, assigned suggestions, achievements, awards, necessary measurements etc. of the requested child/adolescent are requested by parent through PaM.                            |  |  |  |
| (g)          | SI   | Parent requests about info of their child/adolescent(s) are sent to the system through PaM.   |  |  |  |
| ( <b>h</b> ) | SI   | Development graphs, assigned suggestions, achievements, awards, necessary measurements etc. of the requested child/adolescent are sent by the system to parent through PaM.                   |  |  |  |
| (i)          | UI   | Development graphs, assigned suggestions, achievements, awards, necessary measurements etc. are sent by the system to patient through ChM.  |  |  |  |
| (j)          | UI   | Development graphs, assigned suggestions, achievements, awards, necessary measurements etc. are requested by the child/adolescent through ChM.  |  |  |  |
| (k)          | SI   | Child/Adolescent requests are sent to the system via the ChM.   |  |  |  |
| (1)          | SI   | Requested info. are sent to the child/adolescent by the system through ChM.   |  |  |  |
| (m)          | UI   | Info. requested by HE are sent by the system through the HeM.   |  |  |  |
| (n)          | UI   | HE requests the necessary obesity tracking info. of all of the pediatric patients registered to the system. Clinical examinations, laboratory results etc. entered by HE are sent to the HeM. |  |  |  |
| (0)          | SI   | Requests from HE are transferred to the system by HeM.  |  |  |  |
| ( <b>p</b> ) | SI   | Clinical examinations, laboratory results, development graphs, assigned suggestions, achievements etc. of the registered pediatric patients are sent to HeM by the system.                    |  |  |  |
| ( <b>r</b> ) | SI   | Data of all registered patients are sent by the system and saved to the database.   |  |  |  |

| (s)          | SI | System requests all data from the database to be able to allow    |
|--------------|----|---|
|              |    | users display.  |
| (t)          | CI | IeM checks the uncalculated clinical examinations regularly.      |
| (u)          | CI | Data of uncalculated clinical examinations are sent to IeM by the |
|              |    | database for inferring.   |
| ( <b>v</b> ) | CI | IeM writes the data from uncalculated clinical examinations to    |
|              |    | OTO for inferring by the rule-based expert system.                |
| <b>(y)</b>   | CI | Inferred data and personalized treatment suggestions are read by  |
|              |    | IeM from OTO.   |

Table 7 (continued)

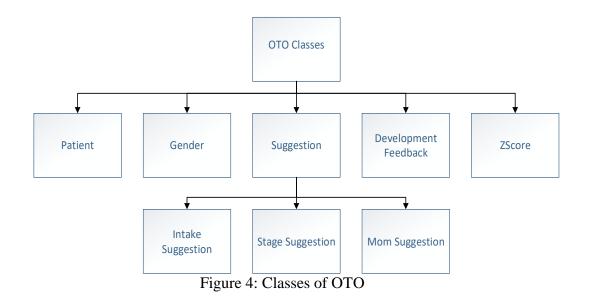
\*\* There are four types of awards that can be sent by the system which are: (1) Using the system regularly, (2) Attending clinical examinations regularly, (3) Applying dietician suggestions regularly, (4) Applying physical exercise suggestions regularly.

### 4.3 Obesity Tracking Ontology (OTO)

After analyzing the problem definition, as a first step OTO is implemented. Considering the pediatric patient obesity tracking metrics; classes, properties and rules are designed and OTO is created. The details of each component of OTO are given in the following sections.

### 4.3.1 Classes & Individuals

The classes are decided considering the requirements for pediatric obesity management. There are 7 important classes in OTO, demonstrated in Figure 4. Patient class is used to represent the pediatric patients registered to the system. In addition, the gender class represents the gender of the pediatric patient. Different type of suggestions are indicated by different classes in OTO. ZScore class stores the constant values that are used for calculating the necessary percentiles [36].



### 4.3.2 Data Type & Object Type Properties

The essential metrics required for obesity management and treatment are mentioned in Section 4.1. As mentioned previously, z-scores and percentiles are important parameters for pediatric patient obesity [23] [24]. Patient class should possess the data-type properties required for calculating percentiles. The data-type and objecttype properties are summarized in Table 8.

The DTP's named "hasDecimalAge", "hasHealthRisk", "hasWeight", "hasHeight", "hasWaistCircumference", "hasHeadCircumference" are used to hold personal information of each pediatric patient. In addition to the personal information DTP's, object-type property hasGender also has the personal gender information of each pediatric patient. The personal information DTP's are combined with the properties related with L,M,S values to find the inferred z-scores. L,M,S values depend on the decimal age and gender of the pediatric patient. Neyzi et. al, have found the L,M,S reference values for Turkish children in their study (2015). The references in this study are used to find the relevant values for each registered pediatric patient. In

some cases, the decimal age could not be found at the reference table; in such cases statistical averaging methods are used to find the L,M,S values for the pediatric patient with the absent decimal age.

| Attribute Name         | Property | Туре  | Domain  | Range        |
|------------------------|----------|-------|---------|--------------|
|                        | Туре     |       |         |              |
| hasDecimalAge          | DTP      | A (*) | Patient | (Double)     |
| hasHealthRisk          | DTP      | Α     | Patient | (Boolean)    |
| hasWeight              | DTP      | Α     | Patient | (Double)     |
| hasHeight              | DTP      | Α     | Patient | (Double)     |
| hasWaistCircumference  | DTP      | Α     | Patient | (Double)     |
| hasHeadCircumference   | DTP      | Α     | Patient | (Double)     |
| hasLvalue_W            | DTP      | Α     | Patient | (Double)     |
| hasMvalue_W            | DTP      | Α     | Patient | (Double)     |
| hasSvalue_W            | DTP      | Α     | Patient | (Double)     |
| hasLvalue_H            | DTP      | Α     | Patient | (Double)     |
| hasMvalue_H            | DTP      | A     | Patient | (Double)     |
| hasSvalue_H            | DTP      | A     | Patient | (Double)     |
| hasLValue_Waist        | DTP      | A     | Patient | (Double)     |
| hasMValue_Waist        | DTP      | A     | Patient | (Double)     |
| hasSValue_Waist        | DTP      | Α     | Patient | (Double)     |
| hasLValue_Head         | DTP      | A     | Patient | (Double)     |
| hasMValue_Head         | DTP      | A     | Patient | (Double)     |
| hasSValue_Head         | DTP      | A     | Patient | (Double)     |
| hasBMI                 | DTP      | I (*) | Patient | (Double)     |
| hasWeightZscore        | DTP      | Ι     | Patient | (Double)     |
| hasHeightZscore        | DTP      | Ι     | Patient | (Double)     |
| hasHeadCircZscore      | DTP      | Ι     | Patient | (Double)     |
| hasWaistCircZscore     | DTP      | Ι     | Patient | (Double)     |
| hasBMIPercentile       | DTP      | Ι     | Patient | (Double)     |
| hasWeightPercentile    | DTP      | Ι     | Patient | (Double)     |
| hasHeightPercentile    | DTP      | Ι     | Patient | (Double)     |
| hasHeadCircPercentile  | DTP      | Ι     | Patient | (Double)     |
| hasWaistCircPercentile | DTP      | Ι     | Patient | (Double)     |
| hasGender              | OTP      | A     | Patient | Gender       |
| hasDevelopmentFeedback | OTP      | Ι     | Patient | Development_ |
|                        |          |       |         | Feedback     |
| hasIntakeSuggestion    | OTP      | Ι     | Patient | Intake       |
|                        |          |       |         | Suggestions  |

Table 8: DTPs and OTP s in OTO

Table 8 (continued)

| hasMomSuggestion  | ОТР | Ι | Patient                            | MomSuggesti<br>ons |
|---|-----|---|------------------------------------|--------------------|
| hasSuggestion   | OTP | Ι | Patient                            | Suggestions        |
| hasSuggestionItem   | DTP | Ι | Suggestions,<br>MomSuggesti<br>ons | (String)           |
| hasDevelopmentFeedback<br>Item                                    | DTP | Ι | Development_<br>Feedback           | (String)           |
| hasCalorie_IntakeAmoun<br>t                                       | DTP | Ι | IntakeSuggest<br>ions              | (String)           |
| hasGrain_IntakeAmount   | DTP | I | IntakeSuggest<br>ions              | (String)           |
| hasVegetable_IntakeAmo<br>unt                                     | DTP | Ι | IntakeSuggest<br>ions              | (String)           |
| hasFruit_IntakeAmount   | DTP | Ι | IntakeSuggest<br>ions              | (String)           |
| hasDiary_IntakeAmount   | DTP | Ι | IntakeSuggest<br>ions              | (String)           |
| hasProtein_IntakeAmoun<br>t                                       | DTP | Ι | IntakeSuggest<br>ions              | (String)           |
| hasLiquid_IntakeAmount  | DTP | Ι | IntakeSuggest<br>ions              | (String)           |
| (*) "A" stands for asserted ke<br>(**) "I" stands for inferred ke | •   |   |                                    |                    |

The calculated z-scores are the required parameters for percentile calculations. Normal Distribution Table (NDT) are used together with the calculated z-scores to obtain the percentiles. NDT usage has some specific cases that are handled when obtaining the necessary percentiles. These cases are positive z-score values and negative z-score values. Percentiles for positive z-score values are not directly taken from the NDT, the value is subtracted from 100 to find the correct percentile. On the other hand, percentiles for negative z-score values are directly taken from NDT. BMI, percentiles and z-scores are inferred metrics and related properties contain the calculated values.

#### 4.3.3 Suggestions

Decimal age, gender and BMI percentile are used to determine the suggestions that should be assigned to the patient by the system using SQWRL rules. Suggestion assignment parameter for pediatric patients with age 0-2 years is weight-for-length. Furlong et al, have mentioned in the study performed that, the correlation between BMI and weight-for-length is strong (2016). Considering the result of this study, BMI percentile is used to decide on the suggestions that should be assigned to all pediatric patient at all age groups. Barlow et al, have suggested in the Pediatrics journal that obesity treatment can have multiple stages that are determined by considering the improvement of the pediatric patient. The stages are as follows: (1) Stage 0: Prevention Councelling (This category contains development feedbacks and suggestions), (2) Stage 1: Prevention Plus, (3) Stage 2: SWM (Structured Weight Management), (4) Stage 3: CMI (Comprehensive Multidisciplinary Intervention). Stage 0 is the prevention stage where the pediatric patients are given general suggestions to prevent obesity. On the other hand, the other stages are treatment stages where Stage 0 is not sufficient and more strict suggestions are needed. Appendix A demonstrates some instances of suggestions and treatment strategies included in each stage.

Traditionally, patient attends the clinical examination, the necessary measurements are taken by the health expert and improvement of the patient is inspected. Improvement can be given as 0.5 kg per week etc. In this thesis, the suggested system deisignates the appropriate and personalized suggestions to the patient by considering the measurements entered by the parents and/or health experts.

41

There are five types of system suggestions that can be assigned to the pediatric patient which are:

- (1) Development feedback suggestions (DS): The development suggestions are suggestions related with the development of the pediatric patient. The development includes cases such as poor, normal, more than expected development etc. Immediate health expert consultancy may be required in some cases emphasizing the importance of the development feedback suggestions [41].
- (2) Intake suggestions (IS): There are five types of nutrition elements that each child must take everyday with different amounts. These elements are: Protein, fruits, vegetables, grains and diary. In addition, the intake suggestions also include proposed daily intake amount for liquid. The amount of each element vary considering the gender and decimal age of the pediatric patient. The intake suggestions are designed with a dietician for professional consultancy.
- (3) Mom suggestions (MS): At certain age intervals, the mother also needs to be careful for the food consumed. The mom suggestions are related with the mother consumption warnings.
- (4) Stage Suggestions (SS): There are certain pediatric patient obesity treatment stages according to Barlow et. al. These stages are given as: Stage 0 (prevention counseling), stage 1 (prevention plus), stage 2 (structured weight management), stage 3 (comprehensive multidisciplinary intervention), stage 4(tertiary care intervention) [33].
- (5) General Suggestions (GS): The group of suggestions do not belong to any of the treatment stages and they are represented as SG\_YY\_GEN where YY is the order number of the suggestion. (e.g 01,02,10 etc.)

The suggestions other than the general suggestions are given as SGX\_YY\_ZZZ\_(Q) where SGX part corresponds to the category of techniques mentioned above. YY corresponds to the order number of the suggestion(e.g 01, 02, 10 etc.) and ZZZ corresponds to either EAT, PHY, DEV, INT, or MOM. EAT denotes the nutritional suggestions, PHY denotes the physical activity suggestions,DEV denotes the development feedbacks and INT corresponds to the daily nutritional intake suggestions for the pediatric patients. MOM denotes the suggestions given to the mother of the pediatric patient at a certain age. The component represented by Q is optional and if it does not exist, this means the suggestion is applicable for all genders. If it exists, Q denotes the gender(s) that the suggestion is applicable for. Q can be F or M. M corresponds to male and F corresponds to the female pediatric patients. For instance, SG0\_06\_INT\_F is categorized as the nutritional intake suggestion with order number 6(6th) that belongs to the prevention counselling category for female pediatric patients.

### 4.3.4 Semantic Web Rule Knowledge Base

SQWRL (Semantic Query-Enhanced Web Rule Language) [67] is a SWRL based expressive query language that can be used to query OWL ontologies. SQWRL is built on the Semantic Web Rule Language (SWRL) [68]. SWRL makes possible to write semantic rules and this provides more powerful deductive reasoning capabilities than OWL alone. SWRL combines OWL DL [69] and OWL Lite [68] sublanguages with sublanguages of the Rule Markup Language (RML) [68] [70]. The rules are used to check specified conditions and if they hold some actions are taken. Main difference between SWRL and SQWRL is that SWRL is an OWL rule language. SQWRL is an OWL query language. However, both of them have an antecedent part, which is known as the body, and a consequent part, which is known as the head. SQWRL uses SWRL semantics for its left-hand side (in body) but running a SQWRL query does not modify an on ontology in any way. Protégé editor, SWRL and SQWRL are used to define semantic rules of the system which provide user the combination of the problem definition facts and inference of the knowledge base.

SQWRL rules of OTO require the key metrics (e.g. height, weight, HC, WC, and gender) as inputs to calculate the values of the inferred key metrics (e.g. BMI, decimal age, BMI/weight/height z-score metrics, BMI/weight/height percentile metrics) to perceive latest developments about the child patient. In addition, the values of the key metrics are used to infer proper suggestions and activities about the patient and guide his/her HEs through decisions that shoulf be taken on medical treatment(s) for their patient. Totally, 113 different SQWRL rules are created on OTO. In general, the rules take height, weight, HC, WC and gender information as input and finds the inferred key metrics by using NDT and the mathematical formulas mentioned in Section 4.2 [31] [32] [33] [36] [37]. After the values of BMI/weight/height percentile metrics are calculated, the values are used as inputs by the system inference engine to find suitable personalized suggestions through the rules on OTO. Then, the system presents the suggestions to the HE to assign them to his/her patient to as treating or preventing activity. The SWRL rules are modelled and categorized based on the four suggestions categorization which is mentioned in Section 7, plus with inferred key metrics. The rules are implemented on different concepts on OTO such as (1) Inferred Key Metrics Calculation rules, (2) Development Feedback rules, (3) Mom Suggestion rules, (4) Intake Suggestion rules,

and (5) Stage Suggestion rules. Some instances are given below and the complete set of rules are given in Appendix B.

(1) Inferred Key Metrics Calculation rules are created and used to calculate the values of relevant z-score and percentile metrics from the asserted key metrics entered (e.g. weight, height, WC, and HC). To illustrate, some the rules are discussed below. Rules between the 7-9 are given as instances for asserted key metric percentile calculations and the rest of the rules in this category are used to calculate the z-score metrics.

The rules of the "*Inferred Key Metrics Calculation*" category are applicable to all pediatric patients present in the system. For instance, the Rule 1 shows how SWRL with its built-in functions can be used to calculate the value of BMI. The "?p" is a patient, "?h" is height information of the patient, "?w" is weight information of the patient, ?BMI represent the result value of BMI calculation which is evaluated using the "swrlm:eval" function. The function is used to implement the Eq (2) which takes the "?h" and "?w" parameters. Return value of the function is the "?BMI" result value which will be assigned to the "?p" patient. Moreover, the "?p" has the property association, "hasBMI" as DTP, that is result of the rules and indicated after arrow (after the query run). There are 56 SQWRL rules (in 113 rules) created for calculation of the inferred key metrics on OTO.

**Rule 1 for Eq (2):** Patient(?p) ^ hasHeight(?p, ?h) ^ hasWeight(?p, ?w) ^ swrlm:eval(?BMI, "10000\*w/(pow(h, 2))"^, ?w, ?h) -> hasBMI(?p, ?BMI)

**Rule 2 for Eq (3):** Patient(?p) ^ hasLvalue\_W(?p, ?Lw) ^ hasMvalue\_W(?p, ?Mw) ^ hasSvalue\_W(?p, ?Sw) ^ hasWeight(?p, ?w) ^ swrlm:eval(?WZScore, "(pow(w/Mw, Lw) -1)/(Lw \* Sw)"^, ?Lw, ?Mw, ?Sw, ?w) -> hasWeightZscore(?p, ?WZScore)

**Rule 3 for Eq (4):** Patient(?p) ^ hasHeight(?p, ?h) ^ hasLvalue\_H(?p, ?Lh) ^ hasMvalue\_H(?p, ?Mh) ^ hasSvalue\_H(?p, ?Sh) ^ swrlm:eval(?HZScore, "(pow(h/Mh, Lh) -1)/(Lh \* Sh)"^, ?Lh, ?Mh, ?Sh, ?h) -> hasHeightZscore(?p, ?HZScore)

Rule 4 for Eq (5): Patient(?p) ^ hasLValue\_Head(?p, ?Lw) ^ hasMValue\_Head(?p, ?Mw) ^ hasSValue\_Head(?p, ?Sw) ^ hasHeadCircumference(?p, ?w) ^ swrlm:eval(?HCZScore, "(pow(w/Mw, Lw) - 1)/(Lw \* Sw)"^, ?Lw, ?Mw, ?Sw, ?w) -> hasHeadCircZScore(?p, ?HCZScore)

Rule 5 for Eq (6): Patient(?p) ^ hasLValue\_Waist(?p, ?Lw) ^ hasMValue\_Waist(?p, ?Mw) ^ hasSValue\_Waist(?p, ?Sw) ^ hasWaistCircumference(?p, ?w) ^ swrlm:eval(?WCZScore, "(pow(w/Mw, Lw) -1)/(Lw \* Sw)"^, ?Lw, ?Mw, ?Sw, ?w) -> hasWaistCircZScore(?p, ?WCZScore)

Rule 6 for Eq (7): Patient(?p) ^ hasBMI(?p, ?bmi) ^ hasLvalue\_BMI(?p, ?Lbmi) ^ hasMvalue\_BMI(?p, ?Mbmi) ^ hasSvalue\_BMI(?p, ?Sbmi) ^ swrlm:eval(?BMIZScore, "(pow(bmi/Mbmi, Lbmi) -1)/(Lbmi \* Sbmi)"^, ?Lbmi, ?Mbmi, ?Sbmi, ?bmi) -> hasBMIZscore(?p, ?BMIZScore)

**Rule 7:** Patient(?p) ^ hasWeightZscore(?p, ?wzr) ^ hasWeightR3(?p, ?wzr3) ^ ZScore(?z) ^ hasZScore(?z, ?zs) ^ swrlb:equal(?zs, ?wzr3) ^ hasZSC2Percentile(?z, ?zp) ^ swrlb:greaterThan(?wzr, 0) ^ swrlm:eval(?zpr, "100-zp", ?zp) -> hasWeightPercentile(?p, ?zpr)

**Rule 8:** Patient(?p) ^ hasWaistCircZScore(?p, ?wzr) ^ hasWaistCircR3(?p, ?wzr3) ^ ZScore(?z) ^ hasZScore(?z, ?zs) ^ swrlb:equal(?zs, ?wzr3) ^ hasZSC2Percentile(?z, ?zp) ^ swrlb:greaterThan(?wzr, 0) ^ swrlm:eval(?zpr, "100-zp", ?zp) -> hasWaistCircPercentile(?p, ?zpr)

**Rule 9:** Patient(?p) ^ hasBMIZscore(?p, ?bzr) ^ hasBMIR3(?p, ?bzr3) ^ ZScore(?z) ^ hasZScore(?z, ?zs) ^ swrlb:equal(?zs, ?bzr3) ^ hasZSC2Percentile(?z, ?zp) ^ swrlb:greaterThan(?bzr, 0) ^ swrlm:eval(?zpr, "100-zp"^, ?zp) -> hasBMIPercentile(?p, ?zpr)

(2) Development Feedback rules are used to assign the development feedback type of suggestions to the pediatric patients. These rules are applicable for patients belonging to the age interval 0-11 years. For instance; Rule 10 is developed for pediatric patients with decimal age in interval 0-2 years and BMI percentile equal to 1. To clarify, more rules are given below. There are 6 development feedback rules created on OTO.

Rule 10: Patient(?p) ^ hasDecimalAge(?p, ?a) ^ hasBMIPercentile(?p, ?bp) ^ swrlb:greaterThanOrEqual(?a, 0) ^ swrlb:lessThanOrEqual(?a, 2) ^ swrlb:equal(?bp, 1) -> hasDevelopmentFeedback(?p, SG0\_01\_DEV)

**Rule 11:** Patient(?p) ^ hasDecimalAge(?p, ?a) ^ swrlb:greaterThanOrEqual(?a, 0) ^ swrlb:lessThanOrEqual(?a, 2) ^ hasBMIPercentile(?p, ?bp) ^ swrlb:greaterThan(?bp, 1) ^ swrlb:lessThanOrEqual(?bp, 3) -> hasDevelopmentFeedback(?p, SG0\_02\_DEV)

(3) Mom Suggestion rules are applicable for pediatric patients with decimal age 0-1 years. Several examples are given below. For instance; Rule 13 is for 6-9-month-old patients. There are 2 rules used for assigning mom suggestions to pediatric patients in OTO.

**Rule 12:** Patient(?p) ^ hasDecimalAge(?p, ?a) ^ swrlb:greaterThanOrEqual(?a, 0) ^ swrlb:lessThanOrEqual(?a, 1) -> hasMomSuggestion(?p, SG0\_26\_MOM) ^ hasMomSuggestion(?p, SG0\_27\_MOM)

**Rule 13:**Patient(?p) ^ hasDecimalAge(?p, ?a) ^ swrlb:greaterThanOrEqual(?a, 0.5) ^ swrlb:lessThanOrEqual(?a, 0.75) -> hasMomSuggestion(?p, SG0\_28\_MOM) ^ hasMomSuggestion(?p, SG0\_29\_MOM) ^ hasMomSuggestion(?p, SG0\_30\_MOM) ^ hasMomSuggestion(?p, SG0\_31\_MOM) ^ hasMomSuggestion(?p, SG0\_32\_MOM) ^ hasMomSuggestion(?p, SG0\_34\_MOM)

(4) Intake Suggestion rules are developed for all pediatric patients existing in the system which means patients 0-18 years old. Different rules apply for female and male patients. Several instances are given below to clarify. For instance; Rule 14 is for female patients aged between 6-9 with BMI percentile between 5-94. There are around 50 rules created for intake suggestion assignments.

Rule 14: Patient(?p) ^ hasGender(?p, Girl) ^ hasDecimalAge(?p, ?a) ^ hasBMIPercentile(?p, ?bp) ^ swrlb:greaterThan(?a, 6) ^ swrlb:lessThanOrEqual(?a, 8) ^ swrlb:greaterThanOrEqual(?bp, 5) ^ swrlb:lessThanOrEqual(?bp, 94) -> hasIntakeSuggestion(?p, SG0\_21\_INT\_F)

Rule15:Patient(?p)^ hasGender(?p, Boy)^ hasDecimalAge(?p, ?a)^hasBMIPercentile(?p,?bp)^ swrlb:greaterThan(?a,0.92)^swrlb:lessThanOrEqual(?a,1)^ swrlb:greaterThanOrEqual(?bp,5)^swrlb:lessThanOrEqual(?bp,94)-> hasIntakeSuggestion(?p,SG0\_17\_INT\_M)

(5) Stage Suggestion rules are the rules that are used to assign an appropriate obesity treatment or prevention stage to the pediatric patient. Different rules apply for different decimal ages and BMI percentiles. For instance, Rule 16 applies for pediatric patients aged 2-18 with BMI percentile in range 5-94.

**Rule 16:** Patient(?p) ^ hasDecimalAge(?p, ?a) ^ swrlb:greaterThanOrEqual(?a, 2) ^ ۸ swrlb:lessThanOrEqual(?a, 18) ۸ hasBMIPercentile(?p, (?bmip) swrlb:greaterThanOrEqual(?bmip, 5) ^ swrlb:lessThanOrEqual(?bmip, 94) ^ hasHealthRisk(?p, ?hr) ^ swrlb:equal(?hr, false) ahasSuggestion(?p, SG0 06 EAT) ^ SG0\_07\_EAT) hasSuggestion(?p, SG0\_08\_EAT) Λ hasSuggestion(?p, Λ hasSuggestion(?p, SG0\_09\_EAT) Λ hasSuggestion(?p, SG0\_10\_EAT) ۸ hasSuggestion(?p, SG0\_11\_EAT) hasSuggestion(?p, SG0\_12\_EAT) ۸ ۸ hasSuggestion(?p, hasSuggestion(?p, SG0 14 PHY) ۸ SG0 13 EAT) ۸ hasSuggestion(?p, SG0\_15\_PHY)

49

### 4.4 Database

Figure 5 and 6 demonstrate the class diagram of the complete proposed system. The classes and relationships between them are demonstrated. Each class corresponds to a table in the database. There are 17 classes in the proposed system corresponding to the important components of the system. To begin with, the "Pediatric Patient" class represents the child/adolescent patients and important features of patients are handled using this class. As the second main class, the "Inspection" class represent the clinical examinations of each pediatric patient. The "Suggestion" class, represents the suggestions, which are one of the main outputs of the proposed system. The classes and their properties are explained in detail in the following sections.




Figure 5: Class diagram of the proposed system(1)

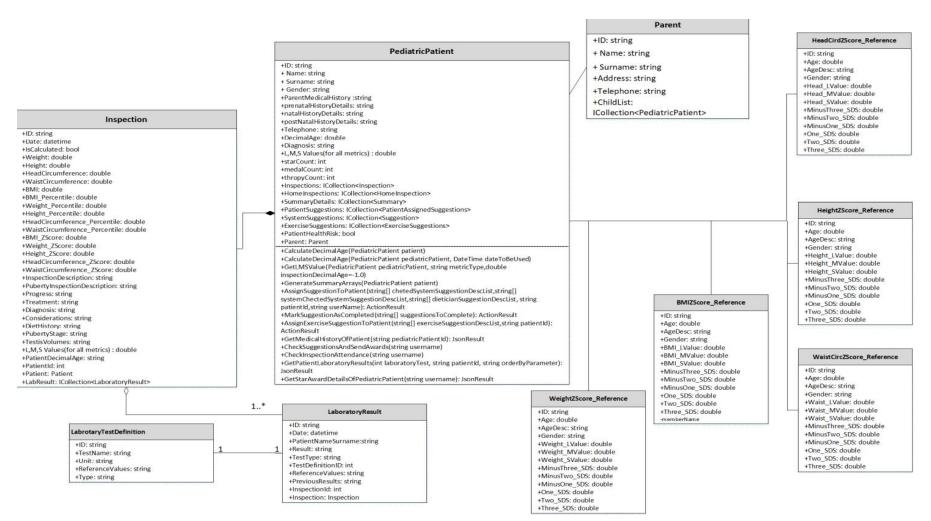


Figure 6: Class diagram of the proposed system(2)

### **4.4.1 Pediatric Patient Class**

Pediatric Patient class is the main class all system relies on. Figure 7, represents the pediatric patient class and its attributes. In addition to the attributes, the prototypes functions implemented inside this class are also demonstrated.

| PediatricPatient   |
|--|
| +ID: string  |
| + Name: string   |
| + Surname: string  |
| + Gender: string   |
| +ParentMedicalHistory :string  |
| +prenatalHistoryDetails: string  |
| +natalHistoryDetails: string   |
| +postNatalHistoryDetails: string   |
| +Telephone: string   |
| +DecimalAge: double  |
| +Diagnosis: string   |
| +L,M,S Values(for all metrics) : double  |
| +starCount: int  |
| +medalCount: int   |
| +thropyCount: int  |
| +Inspections: ICollection <inspection></inspection>  |
| +HomeInspections: ICollection <homeinspection></homeinspection>  |
| +SummaryDetails: ICollection <summary></summary>   |
| +PatientSuggestions: ICollection <patientassignedsuggestions></patientassignedsuggestions>                                     |
| +SystemSuggestions: ICollection <suggestion></suggestion>  |
| +ExerciseSuggestions: ICollection <exercisesuggestions><br/>+PatientHealthRisk: bool</exercisesuggestions>                     |
| +PatientHealthRisk: bool<br>+Parent: Parent  |
|  |
| +CalculateDecimalAge(PediatricPatient patient)   |
| +CalculateDecimalAge(PediatricPatient pediatricPatient, DateTime dateToBeUsed)   |
| +GetLMSValue(PediatricPatient pediatricPatient, string metricType,double inspectionDecimalAge=-1.0)                            |
| +GenerateSummaryArrays(PediatricPatient patient)   |
| +AssignSuggestionToPatient(string[] chetedSystemSuggestionDescList,string[]  |
| systemChectedSystemSuggestionDescList,string[] dieticianSuggestionDescList, string patientId,string<br>userName): ActionResult |
| +MarkSuggestionAsCompleted(string[] suggestionsToComplete): ActionResult   |
| +AssignExerciseSuggestionToPatient(string[] exerciseSuggestionDescList,string patientId): ActionResult                         |
| +GetMedicalHistoryOfPatient(string pediatricPatientId): JsonResult   |
| +CheckSuggestionsAndSendAwards(string username)  |
| +CheckInspectionAttendance(string username)  |
| +GetPatientLaboratoryResults(int laboratoryTest, string patientId, string orderByParameter): JsonResult                        |
| +GetStarAwardDetailsOfPediatricPatient(string username): JsonResult  |
|  |

Figure 7: Pediatric Patient Class

There are aggregation relationship between the pediatric patient and *Exercise* Suggestion, PatientAssignedSuggestion, Summary, HomeInspection, Inspection classes. In addition to the aggregation relationships, pediatric patient has association relationship with all other classes in the system. The registered child/adolescent patients are denoted by pediatric patient class. The table linked to this class holds personal information such as name, surname, prenatal history, decimal age etc. In addition to the personal information, awarding details such as star count, medal count and trophy count are stored in the table since these values are specific to each patient.

Each pediatric patient has clinical examinations, suggestions, summary details. Clinical examinations entered by HE are related with pediatric patients using the "Inspections" attribute, examinations entered by parents are related using the "HomeInspections" attribute. "SummaryDetails" attribute links the pediatric patient class with the Summary class to hold the summary details of the patient. Moreover, the suggestions of the pediatric patients are held in attributes "PatientSuggestions" and "ExerciseSuggestions".

There are 12 methods implemented in pediatric patient class. The method with signature "*CalculateDecimalAge(PediatricPatient patient)*", calculates the current decimal age of the patient considering the current date and updates the related field for the patient given as parameter. The overloaded function with signature "*CalculateDecimalAge(PediatricPatient patient, DateTime dateToBeUsed)*" is implemented to allow calculating decimal age of a patient at a specific date time. This is necessary when calculating the decimal age of the patient at a given clinical examination. "*GetLMS*" method uses the reference tables for metrics, decimal age and gender of the given patient and finds the L,M,S values for the parameter metric. In addition, "*GenerateSummaryArrays*" is used to generate the weekly, monthly etc. summary arrays considering the entered clinical examination dates of the patient. For assigning the suggestions sent to patient by HEs, "*AssignSuggestionToPatient*" and

*"AssignExerciseSuggestionToPatient"* methods are implemented. These methods get the suggestions selected by HEs and send them as to the related pediatric patient for personalized obesity treatment. Sending process also includes sending a notification to the patient regarding the assigned suggestions.

Furthermore, the awards that can be sent to the patients are categorized into 4 categories such as: (1) using the system regularly, (2) attending clinical examinations regularly, (3) applying dietician suggestions regularly, (4) applying physical exercise suggestions regularly. Suggestion reminders are sent to the pediatric patient at regular intervals to ensure that patient is following them. Assigning the awards require checking the dates of clinical examinations or checking the responses given to the suggestion reminders. For this purposes, "*CheckSuggestionAndSendAwards*", "*CheckInspectionAttendance*" methods are implemented. The rest of the methods are for displaying awards, marking the suggestions as completed etc. To sum up, pediatric patient class is related and associated with all of the other classes that exist in the system.

#### 4.4.2 Parent Class

The parent class denotes the parents of pediatric patients. Parent class has association relationship with the *PediatricPatient* class. When a pediatric patient is being registered to the system, parents are also registered and assigned to allow tracking of improvements of their child/adolescent(s). The attributes of the class are the personal information and child list of the parents. The child list attribute corresponds to the foreign keys with the pediatric patient class records. Figure 8, represents the parent class and its attributes.

| Parent  |
|---|
| +ID: string                                       |
| + Name: string                                    |
| + Surname: string                                 |
| +Address: string                                  |
| +Telephone: string                                |
| +ChildList:                                       |
| ICollection <pediatricpatient></pediatricpatient> |
| Figure 8: Parent Class                            |

# 4.4.3 Inspection Class

The inspection class represents the clinical examinations of the pediatric patients.

Figure 9, represents the inspection class and its attributes.

| +ID: string  |  |
|--|--|
| +Date: datetime  |  |
| +IsCalculated: bool  |  |
| +Weight: double  |  |
| +Height: double  |  |
| +HeadCircumference: double   |  |
| +WaistCircumference: double  |  |
| +BMI: double   |  |
| +BMI Percentile: double  |  |
| +Weight Percentile: double   |  |
| +Height Percentile: double   |  |
| +HeadCircumference Percentile: double  |  |
| +WaistCircumference_Percentile: double   |  |
| +BMI_ZScore: double  |  |
| +Weight_ZScore: double   |  |
| +Height_ZScore: double   |  |
| +HeadCircumference_ZScore: double  |  |
| +WaistCircumference_ZScore: double   |  |
| +InspectionDescription: string   |  |
| +PubertyInspectionDescription: string  |  |
| +Progress: string  |  |
| +Treatment: string   |  |
| +Diagnosis: string   |  |
| +Considerations: string  |  |
| +DietHistory: string   |  |
| +PubertyStage: string  |  |
| +TestisVolumes: string   |  |
| +L,M,S Values(for all metrics) : double  |  |
| +PatientDecimalAge: string   |  |
| +PatientId: int  |  |
| +Patient: Patient<br>+LabResult: ICollection <laboratoryresult></laboratoryresult> |  |

Figure 9: Inspection(Clinical Examination) Class

The inspection class is linked with the table that holds all of the clinical examinations of all patients. The inspection class has aggregation relationship with PediatricPatient and composition relationship between LabrotaryResult class. The "PatientId" and "Patient" attributes are used to specify which patient the examination belongs to. These two attributes are the foreign keys with the pediatric patient records. At time of a clinical examination, measurements of the pediatric patient are entered by HEs. These measurements are held in attributes "Weight", "Height", "HeadCircumference", "WaistCircumference". The rest of the information such as treatment, diagnosis etc. are also entered at time of an examination. The patient decimal age at time of the examination is calculated and held in "PatientDecimalAge" attribute. L,M,S values considering the date of clinical examination. The decimal age, L,M,S values and patient gender are transferred to the inference engine for calculating the z-scores and percentiles. The calculated percentiles and z-scores are held in related attributes. In addition, at each clinical examination blood, urine tests of pediatric patient may be required for tracking important blood values. These laboratory results are entered by responsible people and held in "LabResult" attribute.

#### 4.4.4 Home Inspection Class

Home inspection class work as the same manner with the inspection class. Home inspection class has aggregation relationship with *PediatricPatient* class. The only difference is that home inspections correspond to the examinations entered by the parents. The "PatientId" and "Patient" attributes are used to specify which patient the home examination belongs to. These two attributes are the foreign keys with the pediatric patient records. Figure 10, represents the home inspection class and its attributes.

| Home Inspection   |
|---|
| <ul> <li>+ID: string</li> <li>+Date: datetime</li> <li>+Weight: double</li> <li>+Height: double</li> <li>+HeadCircumference: double</li> <li>+WaistCircumference: double</li> <li>+PatientId: int</li> <li>+Patient: Patient</li> </ul> |

Figure 10: Home Inspection (Examination) Class

### 4.4.5 Suggestion Related Classes

The classes used for suggestion handling properties are explained in this section and

given in Figure 11.




Figure 11: Pediatric Patient Suggestion Related Classes

The suggestions class is linked to a table containing all defined suggestions present in the system. These suggestions are either suggestions proposed by the system or added by HEs. The suggestions are defined for a specific age group ("AgeBoundType", "AgeLowerBound", "AgeUpperBound"), a specific metric ("MetricType"), and specific percentile range ("BoundType", а "PercentileLowerBound", "PercentileUpperBound"). The suggestion type ("SuggestionType") denotes the type of suggestion for instance physical, nutrition etc. Metric type can be height, weight etc. denoting the metric that should be checked when assigning the suggestion. Health risk attribute is used to denote whether the suggestion is suitable for patients with health risk etc.

PatientAssignedSuggestions are the suggestions that are sent to the patient by HE considering the situation, improvement of the patient. The sent suggestions are held in the attribute "*PatientSuggestionList*". "*SuggestionProgress*" is used to determine whether the suggestion is sent new or it is completed etc. The "PatientId" and "Patient" attributes are used to specify which patient the health expert suggestion belongs to. These two attributes are the foreign keys with the pediatric patient records.

Exercise suggestions are the physical activity suggestions entered to the system and sent to the patient by HEs. The suggestions proposed by the inference engine are searched for in the suggestion table and found records assigned to the pediatric patient. The "PatientId" and "Patient" attributes are used to specify which patient the exercise suggestion belongs to. These two attributes are the foreign keys with the pediatric patient records.

### 4.4.6 Notification Class

The notification class is used for handling the notifications sent to the users of the system. The class and its attributes are demonstrated in Figure 12.

## Notification +ID: string +Date: datetime +SentBy: string +SentTo: string +Seen: bool +Message: string +NotificationType: int +PediatricPatient: int +suggestionReminded: PatientAssignedSuggestions +exerciseSuggestionReminded:ExerciseSuggestions +AnswerToSuggestionReminderInt: int +StarSent: bool +SendConsultationNotification(string sentUser, string receivedUser, string sMessage, int pediatricPatientId): ActionResult +GetNotificationRecipients(): JsonResult +GetNotificationsOfLoggedInUser(string userName): JsonResult +GetMessagesOfLoggedInUser(string userName): JsonResult +MarkNotificationAsSeen(int notificationID): ActionResult +GetExpectedConsultationsOfLoggedInUser(string userName): JsonResult +GetWaitingConsultationsOfLoggedInUser(string userName): **JsonResult**

Figure 12: Notification Class

The *Notification* class has association relationship with *PediatricPatient* class.There are several notification types such as: (1) consultation which are notifications related with consultation requirements of HEs from each other, (2) reminder notifications which are related with dietician and exercise suggestion reminders, (3) new suggestions. These are held in "*NotificationType*" attribute. First 7 attributes are the identity information for each notification. "*PediatricPatient*" is the attribute for the patient which notification sent to.

When a reminder notification is being constructed, the "suggestionReminded" or "exerciseSuggestionReminded" attributes are filled with the suggestion cards that are being reminded. "*AnswerToSuggestion Reminded*" corresponds to the answer given by the pediatric patient whether the pediatric patient applies the suggestions or not.

In addition to the attributes, the methods handle the sending, getting and marking the notifications as seen.

## 4.4.7 Laboratory Result Class

The classes used for entering and examining the laboratory results of the pediatric patient are "*LaboratoryResult*" class and "*LaboratoryTestDefinition*" classes. These classes and their attributes are demonstrated in Figure 13.

| LaboratoryResult   |      |
|--|------|
| +ID: string<br>+Date: datetime<br>+PatientNameSurname:st<br>+Result: string<br>+TestType: string<br>+TestDefinitionID: int<br>+ReferenceValues: string<br>+PreviousResults: string<br>+InspectionId: int<br>+Inspection: Inspection<br>1 | ring |
| 1  |      |
| LaboratoryTestDefinition   |      |
| +ID: string<br>+TestName: string<br>+Unit: string<br>+ReferenceValues: string<br>+Type: string   |      |

Figure 13: Pediatric Patient Laboratory Result Classes

The table linked to *Laboratory Result* class is used to hold the blood or urine test results of the pediatric patient. The results are important for obesity tracking of the

patient. The laboratory results, date of the results, test type are entered by the responsible people. The test type denotes whether the test is of type immunology, biochemistry etc. The *LaboratoryTestDefinition* class holds the tests that correspond to each test type. For instance, the biochemistry tests such as: glucose, sodium(Na), potassium(K) etc. are saved under the type biochemistry. All of the tests are saved to the table linked to *LaboratoryTestDefinition* class. When the test type is chosen during entrance of a lab result, the tests are filtered and only the tests corresponding to the chosen type are shown.

#### 4.4.8 Summary Class

The pediatric patient measurements and inferred metrics must be examined in regular periods for determining the progress of the patient. In addition to the progress, the treatment strategies proposed are evaluated by examining the measurements and inferred metrics. The periodical grouping of these measurements and metrics are given the term "*Summary*". The summary class and its attributes are demonstrated in Figure 14.

| Summary                                |
|--|
| +ID: string                            |
| +Date: datetime                        |
| +Weight: double                        |
| +Height: double                        |
| +HeadCircumference: double             |
| +WaistCircumference: double            |
| +BMI: double                           |
| +BMI_Percentile: double                |
| +Weight_Percentile: double             |
| +Height_Percentile: double             |
| +HeadCircumference_Percentile: double  |
| +WaistCircumference_Percentile: double |

Figure 14: Summary Class

The inspection data is filtered with the given summary type to form the summary details of the pediatric patient. For instance, if the required summary type is weekly then the inspection data for the last week is saved as weekly summary, if the summary type is 4-month then the inspections within the 4-month from current date are taken as summary. The inspection filtering operations are handled by the summary class. Pediatric patient has list of inspections that form the summary as summary details. This means that, the summary class has an aggregation relationship with the *PediatricPatient* class.

#### 4.4.9 Reference Classes

The reference classes are used for holding the L, M, S reference values for the reference ages determined in study performed by Neyzi et al.[32]. The pediatric patient gender and decimal age at time of the inspection is used to find the L, M, S values for z score calculation of the entered measurements. The L, M, S values are unique for each metric therefore, reference table for each metric exists. Figure 15, represents the classes that are used for saving the reference values for each provided pediatric patient age group.

#### HeightZScore\_Reference

+ID: string +Age: double +AgeDesc: string +Gender: string +Height\_LValue: double +Height\_MValue: double +Height\_SValue: double +MinusThree\_SDS: double +MinusThree\_SDS: double +One\_SDS: double +Two\_SDS: double +Three\_SDS: double

#### BMIZScore\_Reference

+ID: string +Age: double +AgeDesc: string +Gender: string +BMI\_LValue: double +BMI\_MValue: double +BMI\_SValue: double +MinusThree\_SDS: double +MinusThree\_SDS: double +One\_SDS: double +Two\_SDS: double +Three\_SDS: double

#### WaistCircZScore\_Reference

+ID: string +Age: double +AgeDesc: string +Gender: string +Waist\_LValue: double +Waist\_MValue: double +Waist\_SValue: double +MinusThree\_SDS: double +MinusThree\_SDS: double +MinusOne\_SDS: double +Two\_SDS: double +Three\_SDS: double

#### HeadCirdZScore Reference

+Age: double +AgeDesc: string +Gender: string +Head\_LValue: double +Head\_SValue: double +Head\_SValue: double +MinusThree\_SDS: double +MinusTwo\_SDS: double +One\_SDS: double +Three\_SDS: double

+ID: string

## 4.5 Admin Module (AdM)

The AdM is used by the admins of the system for maintaining the user accounts. User registration and user account maintenance can only be done by responsible admins. AdM is the user interaction module that allows admin requests to be sent to the system for performing necessary operations.

#### 4.6 HE Module (HeM)

The HeM module is used by the HEs to register their patients. The personal information of the patients are entered to the system by HEs. Personal information entered include name, surname, date of birth, family medical background and patient prenatal, natal, postnatal history. After registration, at each clinical examination necessary measurements such as weight, height, HC and WC of the patient are entered. In addition to the measurements other information necessary for patient

tracking are also entered. The other information include (1) puberty stage and examination, (2) diagnosis, (3) treatment(if necessary), (4) considerations about the patient, (5) for male patients testis volume, (6) diet history, (7) laboratory results. The information from clinical examinations are used for forming the necessary metric development graphs, summary, auxology monitoring.

HeM allows the HE to perform the following operations : (1) register new pediatric patient, (2) edit personal information of the pediatric patient, (3) display, enter and edit clinical examinations of patient, (4) auxology monitoring, (5) display home examinations of patient, (6) display, enter and edit laboratory results of the patient, (7) display, create personalized dietician and exercise suggestions of the patient, (8) display awards sent by the system to the patient, (9) display treatment summary and (10) display metric summary of the pediatric patient.

Clinical examinations are entered each time the child/adolescent comes to the examination by the HE. The details of clinical examinations are given previously.

Auxology monitoring correspond to the metric versus decimal age graphs including boundary percentiles. Neyzi et al. performed a study that resulted in the boundary percentiles in Turkish children [32]. These percentiles and related growth charts corresponding to these percentiles are used to produce the auxology monitoring graphs. Figure 16, demonstrates an instance weight growth chart for female Turkish child with decimal age 1.44. Certain percentiles such as 3,10,97 etc. are the boundary percentiles determined in the study conducted by Neyzi et al. The range, line followed by pediatric patient determines the development of the pediatric patient.Home examinations are entered by the parents of the patient. This allow the HE to monitor pediatric patient development and progress at shorter periods of time.

The personalized suggestions are generated by the system considering the current situation of the pediatric patient. HE displays the generated suggestions and chooses the necessary ones suitable and sends to the pediatric patient. At each 15 days, the most recent suggestions are sent as reminder to the pediatric patient to check whether they are being followed or not. Following the suggestions regularly and continuously results in patient earning an award (applying dietician and exercise suggestions regularly). All of the gained awards and treatment summary can be displayed by the HE. Moreover, the weekly, monthly, 3-month, 4-month, 6-month, yearly summary tables of the asserted and inferred key metrics are also demonstrated to the HE. These functionalities provide the necessary operations for pediatric patient obesity tracking.

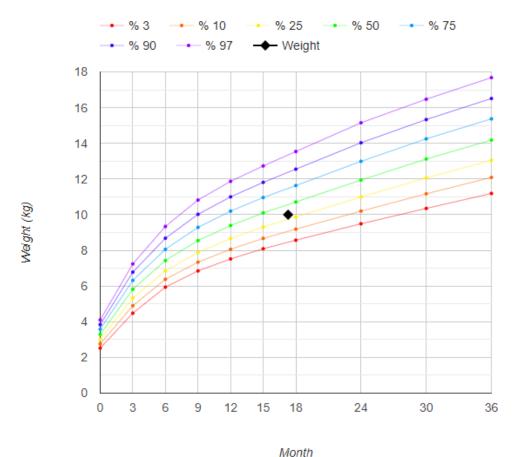


Figure 16: Growth Chart Example [71]

## 4.7 Parent Module (PaM)

PaM is used by parent users to enter personal information and necessary measurements of their child/adolescent taken weekly/twice a month. The entered data are required to keep track of the development and achievements of the pediatric patient. In addition to the measurements and personal information entrance, parents can also display the graph based analysis of development of their child/adolescent(s) through the development graphs. Moreover, the achievements, gained awards, assigned dietary or exercise suggestions of the child/adolescent(s) are displayed.

### 4.8 Child/Adolescent Module (ChM)

The ChM is used by child/adolescent patients which shows HE suggestions, awards, personal achievements and development etc. Moreover, ChM gathers information about whether activities assigned by the HE for the child/adolescent patients are performed or not by sending reminder notifications continuously. To sum up, the operations that can be carried out through ChM are (1) display own profile including personal information, (2) display current suggestions and suggestion history, (3) display development graphs, (4) display and receive awards, (5) display and respond to the reminder notifications. Providing the mentioned operations allow the pediatric patient user keep track of the progress and to be included in the treatment process more.

### **4.9 Inference Engine Module (IeM)**

The IeM component is used to constitute the connection between OTO and the database. IeM, writes the necessary data to OTO, run the queries in the rule based expert system and reads the results. The gathered results are the inferred key metrics and the suggestions that should be proposed to the pediatric patient after inferring. IeM, is implemented in Java language since the communication between ontology and Java language is set up easier.

The entered clinical examinations are marked as uncalculated initially and when an edit operation occurs. The examinations are continuously checked by the IeM and the ones that are marked as uncalculated are transferred to the OTO. Instead of sending all clinical examinations only the uncalculated examinations are sent to decrease the complexity and processing time of the operation.

After the rule base expert running is completed, the inferred data and suggestions are transferred back to the database by IeM. The steps of transferring inferred data from OTO to database are as follows: (1) necessary inferred DTPs of the processed clinical examination are read which include BMI, z-score metrics and percentile metrics etc., (2) necessary inferred OTPs of the processed clinical examination are read which include suggestions are OTPs which include the suggestion items as text held in DTPs. The DTPs of suggestions are read to obtain the suggestion items, (4) all read data is saved to the database.

The system then preprocess the database data if necessary and demonstrate to the users. Suggestions proposed by OTO are saved to the database as concatenated strings. Preprocessing step may include converting the concatenated strings to lists for easy demonstration to users.

Figure 17 represents the class diagram of the IeM classes. The get classes such as getClassesOfOTO or getDTPClass etc. are related with reading data from OTO. In addition to the get classes, the remove classes are related with removing data from OTO. The class that is used to run the SQWRL rules and infer the metrics is named as "runSQWRLRulesOfOTO". "OTOCalculationAgent" class is used as the IeM, performing the procedures explained.

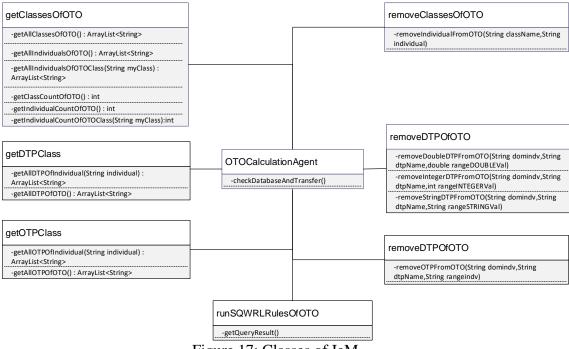


Figure 17: Classes of IeM

## 4.10 User Application

The user application is designed with an approach where it can be used in multiple platforms without being dependent to a specific platform or machine. This section includes the views of the designed application and detailed information about the views. In addition to the view information, the modules for different user groups are explained.

Each user group can observe different type of information and views. For instance, the admin user group can only see the system users and information about their profile. The rest of the information about patients such as clinical examinations, laboratory results etc. are not visible for admin user group. The child/adolescent user group can see their profile, development graphs, awards and suggestions using their module. Moreover, the parents see the profiles, development graphs, awards and suggestions for their each child/adolescent. The health experts have the most detailed module to be able to see all necessary details of the pediatric patients needed for obesity treatment. The views of the modules are given below.

Figure 18, demonstrates the card that is used by the admin to register new users. Depending on the roles of the user to be registered, necessary information appears and is gathered by the admin to create the user.

| Create a new accour | nt. |  |   |
|---------------------|-----|--|---|
| Role                |     |  |   |
| Dietician           |     |  | • |
| Name                |     |  |   |
|                     |     |  |   |
| Surname             |     |  |   |
|                     |     |  |   |
| Email               |     |  |   |
|                     |     |  |   |
| Password            |     |  |   |
|                     |     |  |   |
| Confirm Password    |     |  |   |
|                     |     |  |   |
|                     |     |  |   |

Figure 18: Register User View For Admin

Figure 19, represents the view that is used for logging in to the system. The registered users of the system log in to the system using this view. The users who are not registered, are registered to the system by the Admin.

| Use a you | ur registered E-mail to log |
|-----------|-----------------------------|
| n.        | -                           |
| Email     |                             |
| Password  |                             |
| Remem     | ber me?                     |
| Log in    |                             |
|           |                             |
|           |                             |
|           |                             |

Figure 19: Login View

After the user account is created by the admin, the user can login with the registered e-mail using the login view provided.

Figure 20 demonstrate the pediatric patient list for the HE module. The list is scrollable towards right to be able to see all the coloumns. The pagination property is implemented for the child list and at ach page only 10 patients are demonstrated. Only 6 of the patient records are demonstrated in Figure 20.

|    | Add Child |         |        |                                    |             |
|----|-----------|---------|--------|------------------------------------|-------------|
| i= | Name      | Surname | Gender | Decimal Age                        | Diagnosis   |
|    | Adil      | Sayman  | Воу    | 16.56 (16 years 6 months 23 days)  |             |
| 4  | Alexandra | Chalk   | Воу    | 17.94 (17 years 11 months 10 days) | diagnosis 1 |
|    | Ali       | Jawid   | Воу    | 1.55 (1 year 6 months 19 days)     | diagnosis   |
|    | Jack      | Jones   | Воу    | 17.81 (17 years 9 months 21 days)  |             |
|    | Alya      | Comzy   | Girl   | 9.91 (9 years 10 months 27 days)   |             |
|    | Aaron     | Comzy   | Воу    | 14.91 (14 years 10 months 27 days) |             |

Figure 20: Pediatric Patient List Enlarged View HE Module

Figure 21, demonstrate the view that HEs used to enter and edit the pediatric patient.

The pediatric patients can be registered to the system by the HEs, using this view.

| Ali   |        |       |  |  |
|---|--------|-------|--|--|
| Surname   |        |       |  |  |
| Jawid   |        |       |  |  |
| Gender<br>Wale ® Female ©<br>Date Of Birth<br>Day 21 ▼ Month<br>Child Medical History ▼ | 7 Vear | 201 * |  |  |
| Family Medical History 🔻<br>Parent Telephone  |        |       |  |  |

Figure 21: Patient Addition View HE Module

The patient addition view include the personal information and other medical background information of the patient necessary for the calculations and inferring

mechanisms of the proposed system. Figure 22 show the views used by the HE to add the medical background of the family of the child.

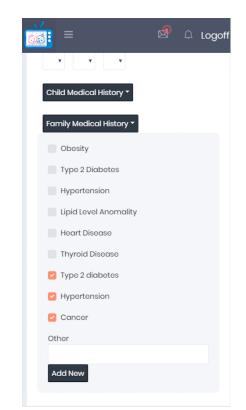


Figure 22: Family Medical Background Addition View HE Module

Figure 23 demonstrates the complete view used by HE for tracking the pediatric patient. In this view, the personal information, most recent puberty stage and testis volumes(for male patients), all of the diagnosis of the patient are displayed.

| Edit Information   | Delete Patient Ask For Consultation   |
|--|---|
| Name Ali Date Of Birth   | 21/07/2018  |
| Surname Jawid Decimal Age  | 1.55 (1 years 6 months 19 days)   |
| Gender Boy Parent Teleph   | none Number 0533  |
|  |   |
|  | Type 2 Diabetes,Hypertension,Cancer   |
| Risk Status(Family Medical History)<br>Risk Status(Child Medical History)<br>Puberty Stage | Type 2 Diabetes,Hypertension,Cancer   |
| Risk Status(Child Medical History)   |   |
| Risk Status(Child Medical History)<br>Puberty Stage  | Tanner 1<br>weight over expected(22/7/2019 - 00:00), excessive fat in waist circumference(6/11/2019 - |

Figure 23: Patient Details Tracking View

The patient personal information can be edited using the "*Edit Information*" button. Furthermore, the patient file shown in this view can be sent to another HE for consultation using "*Ask For Consultation*" button. The consultation related messages sent by other health experts are displayed using the message icon found at the top right corner. The other notifications, for instance the notifications related with progress or reverse progress of a patient are displated using the bell icon found at the top right corner. Whenever a new message is received or there are unread messages, the pop up "You have new messages!" appears at the top right corner to remind the health expert. The same case applies for the other type of notifications too.

The consultations received from other health experts are viewed using the left menu option "*Consultations Pending Reply*", the ones waiting reply from other health experts are displayed using the option "*Consultations Waiting Reply From*".

All of the modules have the language changing capability. This can be done using the "EN|TR" button where a dropdown appears to choose the desired language. In the current version, only two languages are included as options. Figure 24, demonstrates the view used for editing pediatric patient information.

| <b>1</b>                                   | ⊠        | ۵    | Logo  |
|--|----------|------|-------|
| Child Informati 🕀 You                      | have new | mess | ages! |
| Name                                       |          |      |       |
| Ali  |          |      |       |
| Surname                                    |          |      |       |
| Jawid                                      |          |      |       |
| Male  Female  Date Of Birth Day Month Year |          |      |       |
| Child Medical History *                    |          |      |       |
| Family Medical History 🕶                   |          |      |       |
| Parent Telephone Number                    |          |      |       |
| 0533                                       |          |      |       |

Figure 24: Edit Information of Pediatric Patient View

Figure 25 demonstrates one of the consultation handling screens for pending consultations. This view is similar to the pediatric patient list except, a new patient cannot be added using the consultation views. Instead, the existing patient files and all of their information can be displayed by clicking on the desired patient row.

|      |         |        |                    | Messages   |
|------|---------|--------|--------------------|--|
| Name | Surname | Gender | Decimal Age        |  |
| Jhon | Leon    | Воу    | 1.55 (1 years 6 r  | Sonsultation expected for chil                       |
| Ali  | Jawid   | Воу    | 1.55 (1 years 6 r  | 25/10/2019 - 23:05                                   |
| Mary | Gary    | Girl   | 1.11 (1 years 1 mc | Özgü Taçyıldız                                       |
| Joey | Doe     | Воу    | 1.11 (1 years 1 mc | Consultation expected for chil<br>25/10/2019 - 23:06 |
|      |         |        |                    | See All >  |

Figure 25: Consultations Pending Reply View

The consultations appear in the message box of the HEs. The pop up screen that appears when the message icon is clicked is also demonstrated in Figure 25. The sender of the message, date of sending and some part of the message is displayed at the message list. The messages that are unread are shown with a slightly different background. For instance, the last message at Figure 25 is not read yet. Clicking on a specific message shows the details.

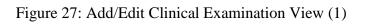
Figure 26, demonstrates the clinical examination list of the pediatric patient when the related menu option is used.

| Clinical Examination  | IS   |               |                |                     |
|-----------------------|------|---------------|----------------|---------------------|
| Add Clinical Examinat | tion |               |                |                     |
| Examination Date      | Age  | Puberty Stage | Considerations |                     |
| 22/7/2019 - 00:00     | 1    | Tanner 5      | Dikkat 1       | Examination Details |
| 8/11/2019 - 20:50     | 1.3  | Tanner 5      |                | Examination Details |
| 29/1/2020 - 12:29     | 1.52 | Tanner 1      | consider       | Examination Details |

Figure 26: Clinical Examinations Of Pedric Patient

The clinical examinations of the pediatric patient are entered and tracked using the "Clinical Examinations" menu option. The date of examination, decimal age,puberty stage of the patient at the date of examination and considerations can be directly displayed at the initial table. Further details are examined using the "Examination Details" button. Figure 27 and 28 demonstrate the view that is used to add a new or edit an existing clinical examination information.

| <b>Clinical Examination</b><br>22/7/2019 - 00:00 |  |   |
|--|--|---|
| Weight (kg)                                      |  | • |
| 10   |  |   |
| Height (cm)                                      |  |   |
| 85   |  |   |
| Head Circumference<br>(cm)                       |  |   |
| 25   |  |   |
| Waist Circumference<br>(cm)                      |  |   |
| 34   |  |   |
| Examination Details                              |  |   |
|  |  |   |
| Puberty Examination                              |  |   |
|  |  |   |



| consideration   |  |
|---|--|
| Puberty Stage -   |  |
| Tanner 1  |  |
| Tanner 2  |  |
| Tanner 3  |  |
| Tanner 4  |  |
| O Tanner 5  |  |
| Other   |  |
|   |  |
|   | _  |
| Testis Volume (ml   |  |
|   |  |
| Riaht   | Left   |
| Right   | Left 1   |
|   |  |
| 1   | • 1  |
| 1 2   | 1<br>2   |
| 1<br>2<br>3   | 1<br>2<br>3  |
| 1<br>2<br>3<br>4  | 1<br>2<br>3<br>4   |
| 1<br>2<br>3<br>4<br>5   | 1<br>2<br>3<br>4<br>5  |
| 1<br>2<br>3<br>4<br>5<br>6  | 1<br>2<br>3<br>4<br>5<br>6   |
| 1<br>2<br>3<br>4<br>5<br>6<br>8   | 1<br>2<br>3<br>4<br>5<br>6<br>8  |
| 1<br>2<br>3<br>4<br>5<br>6<br>8<br>10   | 1<br>2<br>3<br>4<br>5<br>6<br>8<br>10  |
| 1<br>2<br>3<br>4<br>5<br>6<br>8<br>10<br>12                                       | 1<br>2<br>3<br>4<br>5<br>6<br>8<br>10<br>12  |
| 1<br>2<br>3<br>4<br>5<br>6<br>8<br>10<br>12<br>15                                 | 1         2         3         4         5         6         8         10         12         15                       |
| 1<br>2<br>3<br>4<br>5<br>6<br>8<br>10<br>12<br>15<br>20<br>25<br>1n Inguinal Cana | 1<br>2<br>3<br>4<br>5<br>6<br>8<br>10<br>12<br>12<br>15<br>20<br>25<br>al In Inguinal Canal                          |
| 1<br>2<br>3<br>4<br>5<br>6<br>8<br>10<br>12<br>15<br>20<br>25                     | 1         2         3         4         5         6         8         10         12         15         20         25 |

Figure 28: Add/Edit Clinical Examination View (2)

Figure 29 demonstrates the clinical examination details view where all of the calculated values are displayed. In addition to the calculated values, laboratory results can also be displayed and added using the "Laboratory Results" button.

| Edit Examination I                             | nformation                   | Laboratory Results | Delete Clinical Examination |                   |
|--|------------------------------|--------------------|-----------------------------|-------------------|
| Clinical<br>Examination                        | 22/7/2019 -                  | 00:00              |                             |                   |
| Date<br>Decimal Age<br>Puberty Stage<br>Testis | 1<br>Tanner 5<br>In inguinal | canal              | Testis                      | In inguinal canal |
| Volume(ml)<br>(Left)                           |                              |                    | Volume(ml)<br>(Right)       |                   |
| Weight (kg)<br>Weight ZScore                   | 10<br>- 0.156                |                    |                             |                   |
| Weight<br>Percentile (%)                       | 43.64                        |                    |                             |                   |
| Height (cm)<br>Height ZScore                   | 85<br>2.508                  |                    |                             |                   |
| Height Percentile<br>(%)                       | 99.4                         |                    |                             |                   |
| Head<br>Circumference<br>(cm)                  | 25                           |                    |                             |                   |
| Head<br>Circumference<br>ZScore                | -15.136                      |                    |                             |                   |
| Head<br>Circumference<br>Percentile (%)        | 0                            |                    |                             |                   |
| Waist<br>Circumference<br>(cm)                 | 34                           |                    |                             |                   |
| Waist<br>Circumference<br>ZScore               | -3.881                       |                    |                             |                   |
| Waist<br>Circumference<br>Percentile (%)       | 0                            |                    |                             |                   |
| BMI (kg/m2))<br>BMI ZScore)                    | 13.84<br>-2.506              |                    |                             |                   |
| BMI Percentile<br>(%))                         | 0.6                          |                    |                             |                   |

## Figure 29: Examination Details

The HEs, enter laboratory result of the patients using the add laboratory result view demonstrated in Figure 30. Result date, test type, test and result are entered for laboratory result tracking.

| iest                         | sult Date        |         |           |     |  |   |
|------------------------------|------------------|---------|-----------|-----|--|---|
| Immunology                   | y 1 ▼ Mo         | nth 1 🔻 | Year 2018 | 3 🔻 |  |   |
| Test Insulin Anticore Result | est Type         |         |           |     |  |   |
| Insulin Anticore  Result     | Immunology       |         |           |     |  | • |
| 30                           | Insulin Anticore |         |           |     |  | • |
|                              | 30               |         |           |     |  |   |

Figure 30: Add Laboratory Result View

Figure 31 demonstrate all of the menu options available for the HEs in the proposed system for obesity management of the pediatric patients. The menu options to display relevant information are given as "*Clinical Examinations*", "*Auxology Monitoring*", "*Home Examinations*", "*Dietician Suggestions*", "*Exercise Suggestions*", "*Awards*", "*Treatments*", "*Laboratory*" and "*Summary*".

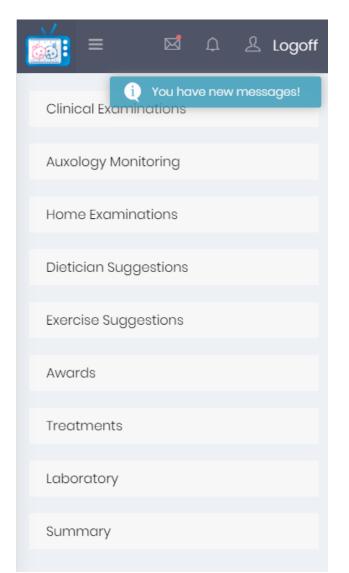


Figure 31: Menu Options For Patient Tracking

The next menu option to be considered is "Auxology Monitoring" where the development graphs of the pediatric patient are given with respect to the reference percentile curves which are 3%, 10%, 25%, 50%, 75%, 90%, 97%. The clinical examination measurements of the pediatric patients are plotted with the percentile curves to inspect the development and progress of the patient. The patient curve determines which percentile the patient is closer to.

Figure 32 demontstrates the view used by HE for auxology monitoring graphs of the pediatric patients. The graphs are dynamically created considering the age,gender and measurements of the tracked pediatric patient. The reason for this is that, the percentile curves differ with age and gender. The curves for age 0-2 are different than the curves for 2-18. The auxology monitoring can be inspected using two forms. The values can either be shown as tables (Figure 32) or graphs (Figure 33).

| <b>⊮</b> s  | how As Gra    | on     | L≁ Sr        | now As Table |        |              |           |       |           |        |                |                   |                   |               |                  |                  |
|-------------|---------------|--------|--------------|--------------|--------|--------------|-----------|-------|-----------|--------|----------------|-------------------|-------------------|---------------|------------------|------------------|
| Dec.<br>Age | Pub.<br>Stage | Height | Height<br>Z. | Height(%)    | Weight | Weight<br>Z. | Weight(%) | BMI   | BMI<br>Z. | вмі(%) | Waist<br>Circ. | Waist<br>Circ. Z. | Waist<br>Circ.(%) | Head<br>Circ. | Head<br>Circ. Z. | Head<br>Circ.(%) |
| 1           | Tanner<br>5   | 85     | 2.51         | 99.40        | 10     | -0.16        | 43.64     | 13.84 | -2.51     | 0.60   | 34             | -3.88             | 0.00              | 25            | -15.14           | 0.00             |
| 1.3         | Tanner<br>5   | 172    | 26.56        | 99.98        | 63     | 14.42        | 99.98     | 21.30 | 2.49      | 99.36  | 7              | -44.68            | 0.00              | 10            | -25.53           | 0.00             |

Figure 32: Auxology Monitoring Table View

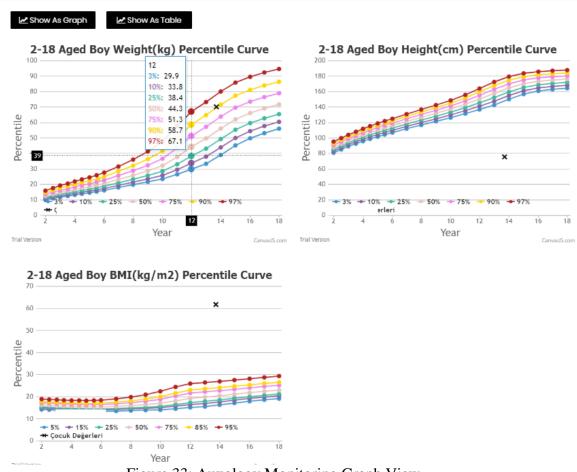


Figure 33: Auxology Monitoring Graph View

Next menu option is "*Home Examinations*". Home examinations correspond to the measurements entered by parents of the registered pediatric patients. The view of home examinations are similar to the clinical examinations view except only weight, height, HC and WC measurements can be entered by the parents.

"*Dietician Suggestions*" menu option is used by the HEs to examine the suggestions proposed by the system for the pediatric patient and decide on the appropriate ones. If required, a completely new suggestion can also be created by the HE. In addition to this, the suggestion history of the pediatric patient can also be viewed using this menu option. Figure 34 demonstrates the dietician suggestions view for a particular patient. The dietician suggestions are proposed by the system using the inferred metrics of the patient.

| Cysem Suggestions   Choose All   Daily approx.15 portion protein, 265 – 350 g fruits. 365 – 640g vegetables, 140 – 255g grains. 3 portion diary. 2100 ml liquid   Reduce amount of oil put in food   Choose Mall   Eat healthy snocks at predetermined intervals between meals   Eat healthy snocks at predetermined intervals between meals   Consume water instaad of juice   Consume more vegetables/fruits per day (2 cups for 2 years old 4.5 cups for 17-18 years old)   Decrease carbohydrate consumption(1 slice of bread each meal)   Decrease consuming sweetened food like chocolate, soda.cola   Decrease number of consuming food from outside(max once in two weeks)   Be active 60 minutes a day  |  | Cuggestion History                                      |                         |
|--|--|---|-------------------------|
| <ul> <li>Please choose the appropriate suggestion(s) for the pediatric patient)</li> <li>Choose All</li> <li>Daily approx. 15 portion protein, 265 – 350 g fruits, 365 – 640g vegetables, 140 – 255g grains, 3 portion diary, 2100 ml liquid</li> <li>Reduce amount of oil put in food</li> <li>Eat healthy snacks at predetermined intervals between meals</li> <li>Eat three meals every day</li> <li>Consume water instead of juice</li> <li>Consume more vegetables/fruits per day (2 cups for 2 years old 4.5 cups for 17-18 years old)</li> <li>Watch TV / use computer max 2 hours a day</li> <li>Decrease carbohydrate consumption(1 slice of bread each meal)</li> <li>Decrease consuming sweetened food like chocolate, soda,cola</li> <li>Decrease number of consuming food from outside(max. once in two weeks)</li> <li>Be active 60 minutes a day</li> </ul> | System Suggestions                                   |   |                         |
| <ul> <li>Daily approx 15 portion protein, 265 - 350 g fruits, 365 - 640g vegetables, 140 - 255g grains, 3 portion diary, 2100 ml liquid</li> <li>Reduce amount of oil put in food</li> <li>Eat healthy snacks at predetermined intervals between meals</li> <li>Eat three meals every day</li> <li>Consume water instead of juice</li> <li>Consume more vegetables/fruits per day (2 cups for 2 years old 4.5 cups for 17-18 years old)</li> <li>Watch TV / use computer max 2 hours a day</li> <li>Decrease carbohydrate consumption(1 slice of bread each meal)</li> <li>Decrease consuming sweetened food like chocolate, soda,cola</li> <li>Decrease number of consuming food from outside(max. once in two weeks)</li> <li>Be active 60 minutes a day</li> </ul>  |  |   | pediatric patient.      |
| <ul> <li>Reduce amount of oil put in food</li> <li>Eat healthy snacks at predetermined intervals between meals</li> <li>Eat three meals every day</li> <li>Consume water instead of juice</li> <li>Consume more vegetables/fruits per day (2 cups for 2 years old 4.5 cups for 17-18 years old)</li> <li>Watch TV / use computer max 2 hours a day</li> <li>Decrease carbohydrate consumption(1 slice of bread each meal)</li> <li>Decrease consuming sweetened food like chocolate, soda,cola</li> <li>Decrease number of consuming food from outside(max once in two weeks)</li> <li>Be active 60 minutes a day</li> </ul>   | Choose All   |   |                         |
| <ul> <li>Eat healthy snacks at predetermined intervals between meals</li> <li>Eat three meals every day</li> <li>Consume water instead of juice</li> <li>Consume more vegetables/fruits per day (2 cups for 2 years old 4.5 cups for 17-18 years old)</li> <li>Watch TV / use computer max 2 hours a day</li> <li>Decrease carbohydrate consumption(1 slice of bread each meal)</li> <li>Decrease consuming sweetened food like chocolate, soda,cola</li> <li>Decrease number of consuming food from outside(max. once in two weeks)</li> <li>Be active 60 minutes a day</li> </ul>  | Daily approx. 1.5 portion protein, 265 – 350 g fruit | ts, 365 – 640g vegetables, 140 – 255g grains, 3 portion | ı diary, 2100 ml liquid |
| <ul> <li>Eat three meals every day</li> <li>Consume water instead of juice</li> <li>Consume more vegetables/fruits per day (2 cups for 2 years old 4.5 cups for 17-18 years old)</li> <li>Watch TV / use computer max 2 hours a day</li> <li>Decrease carbohydrate consumption(1 slice of bread each meal)</li> <li>Decrease consuming sweetened food like chocolate, soda,cola</li> <li>Decrease number of consuming food from outside(max. once in two weeks)</li> <li>Be active 60 minutes a day</li> </ul>   | Reduce amount of oil put in food                     |   |                         |
| <ul> <li>Consume water instead of juice</li> <li>Consume more vegetables/fruits per day (2 cups for 2 years old 4.5 cups for 17-18 years old)</li> <li>Watch TV / use computer max 2 hours a day</li> <li>Decrease carbohydrate consumption(1 slice of bread each meal)</li> <li>Decrease consuming sweetened food like chocolate, soda,cola</li> <li>Decrease number of consuming food from outside(max. once in two weeks)</li> <li>Be active 60 minutes a day</li> </ul>  | 2 Eat healthy snacks at predetermined intervals b    | oetween meals   |                         |
| <ul> <li>Consume more vegetables/fruits per day (2 cups for 2 years old 4.5 cups for 17-18 years old)</li> <li>Watch TV / use computer max 2 hours a day</li> <li>Decrease carbohydrate consumption(1 slice of bread each meal)</li> <li>Decrease consuming sweetened food like chocolate, soda,cola</li> <li>Decrease number of consuming food from outside(max. once in two weeks)</li> <li>Be active 60 minutes a day</li> </ul>  | 2 Eat three meals every day                          |   |                         |
| Watch TV / use computer max 2 hours a day         Decrease carbohydrate consumption(1 slice of bread each meal)         Decrease consuming sweetened food like chocolate, soda,cola         Decrease number of consuming food from outside(max.once in two weeks)         Be active 60 minutes a day   | Consume water instead of juice                       |   |                         |
| Decrease carbohydrate consumption(1 slice of bread each meal)<br>Decrease consuming sweetened food like chocolate, soda,cola<br>Decrease number of consuming food from outside(max. once in two weeks)<br>Be active 60 minutes a day   | Consume more vegetables/fruits per day (2 cu         | ps for 2 years old 4.5 cups for 17-18 years old)        |                         |
| Decrease consuming sweetened food like chocolate, soda,cola<br>Decrease number of consuming food from outside(max. once in two weeks)<br>Be active 60 minutes a day  | Watch TV / use computer max 2 hours a day            |   |                         |
| Decrease number of consuming food from outside(max. once in two weeks)<br>Be active 60 minutes a day   | Decrease carbohydrate consumption(1 slice of         | bread each meal)  |                         |
| Be active 60 minutes a day   | Decrease consuming sweetened food like choo          | colate, soda,cola                                       |                         |
|  | Decrease number of consuming food from out           | side(max. once in two weeks)                            |                         |
| O Add Suggestion → All Suggestions O Choose  | Be active 60 minutes a day                           |   |                         |
|  | Add Suggestion                                       | All Suggestions   | © Choose                |
|  |  |   |                         |
|  |  |   |                         |

The HE, decides on and selects the suggestions to be sent to the patient. The selected

suggestions are then listed for the HE, for confirmation, using the dietician

suggestion view shown in Figure 35.

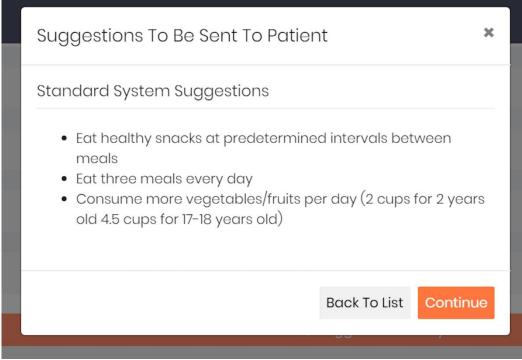


Figure 35: Send Dietician Suggestion View

If another suggestions are added by HE and are also selected, these will also appear below the standart system suggestions. The HE, then either confirms the demonstrated list or checks the suggestion list again for adding further suggestions to be sent. Exercise suggestions are also added and sent to the patient using the same approach.

Figure 36 demonstrates the view for adding and assigning exercise suggestions for the related patient. The exercise suggestion is entered to the "Exercise Suggestion" text box and the "Add" button is clicked to move the exercise suggestion to the sending list.

| ~                                 |   | _  |  |
|-----------------------------------|---|----|--|
|                                   | Exercise Suggestion Card - 9/1/2020 - 21:51 | ×  |  |
|                                   |   |    |  |
| Do                                | Exercise Suggestion                         |    |  |
| l De<br>Po                        | 30 min walk                                 |    |  |
| <sup>,</sup> Medica<br>/Iedical ŀ | Add<br>Exercise Suggestions To Be Sent      |    |  |
|                                   | 30 min walk                                 |    |  |
| ie (ml)<br>(ml)                   | - So min waik                               |    |  |
|                                   | Cancel Ser                                  | nd |  |
| tions                             |   |    |  |
|                                   |   |    |  |
| ring                              |   |    |  |
|                                   | Element 26. Cond Elements - Constant Viene  |    |  |

Figure 36: Send Exercise Suggestions View

The menu options "*Awards*", "*Treatments*", "*Laboratory*" and "*Summary*" are used to track the information entered previously. This means that, no new information is being entered using these menu options. The entered information are displayed by HE. "*Awards*" option is used to display four types of awards gained by the pediatric patients. These awards are assigned to the patient automatically by the system considering the entered information. Figure 37, shows the awards view.

| Awards                                   |      |
|--|------|
| Regular System Using Award               | **** |
| Applying Dietician Suggestions Regularly | **   |
| Applying Exercise Suggestions Regularly  | ***  |
| Attending Examinations Regularly         | **   |

Figure 37: Awards View

"*Treatments*" are entered by the HE, during the clinical examinations. These are summarized in this menu option. Figure 38, represents the treatment summary view listed for HE, when the related menu option is chosen.

| reatments         |             |               |             |                |
|-------------------|-------------|---------------|-------------|----------------|
| Date              | Decimal Age | Puberty Stage | Treatment   | Diet Treatment |
| 22/7/2019 - 00:00 | 1           | Tanner 5      | Treatment 1 |                |
| 6/11/2019 - 10:19 | 1.29        | Tanner 5      |             |                |

Figure 38: Treatments View

Figure 39 demonstrates the "*Laboratory*" menu option view. The tests that have been entered in the clinical examinations of the patient are summarized here. Even though a test may be carried out multiple times, unique names are taken.

| Laboratory |                                       |  |
|------------|---------------------------------------|--|
|            | Islet Cell Antibody (Scan titer 1/10) |  |
|            | Anti - GAD                            |  |
|            | IgA                                   |  |
|            | Insulin Antibody                      |  |
| 4          |                                       |  |

Figure 39: Laboratory View

The results and the result dates are either displayed as table using the table icon or graph using the graph icon. Figure 40 demonstrates a sample graph for a sample test for a patient. The graph is produced monthly because the test was carried out each month, however in the table exact dates and values are given. Graphs are only used to see the overall flow of test values.

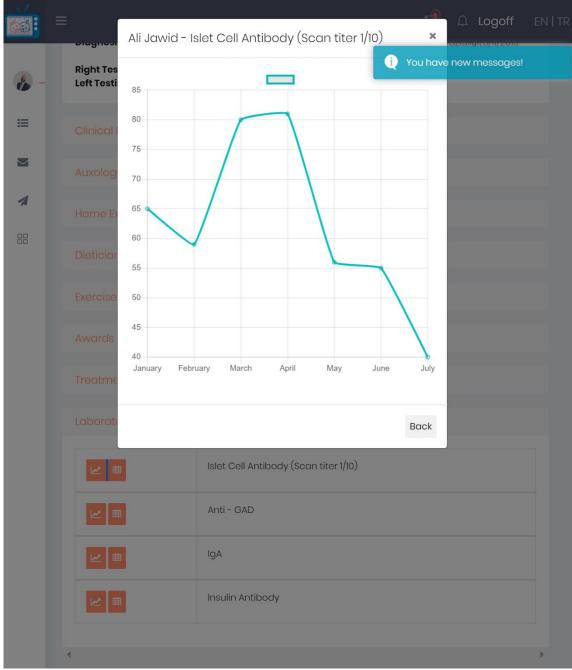


Figure 40: Laboratory Result Graph View

The "*Summary*" option view is demonstrated in Figure 41. The summary interval is selected from the options weekly, monthly, 3 mont, 4 month, 6 month and yearly. The clinical examination dates are considered and the ones that fall into the chosen interval are brought as summary. Summary can be viewed as table or each metric values can be viewed as graphs.

| 4 Month             | •      | Show.  | As Graph   | 🛃 Shov      | v As Ta | ble       |           |               |                |        |
|---------------------|--------|--------|------------|-------------|---------|-----------|-----------|---------------|----------------|--------|
| Date                | Height | Weight | Head Circ. | Waist Circ. | BMI     | Height(%) | Weight(%) | Head Circ.(%) | Waist Circ.(%) | вмі(%) |
| 06/11/2019 00:28:28 | 0      | 0      | 0          | 0           | 0       | 0         | 0         | 0             | 0              | 0      |
| 06/11/2019 10:19:48 | 172    | 20.2   | 50         | 50          | 6.83    | 99.98     | 99.98     | 91.62         | 0              | 0.01   |
| 08/11/2019 20:50:50 | 172    | 63     | 10         | 7           | 21.3    | 99.98     | 99.98     | 0             | 0              | 99.36  |

Figure 41: Summary View

# Chapter 5

# **EXPERIMENTAL RESULTS**

The proposed system is exposed to 80 pediatric patients where data were retrospectively collected by scanning the patient files with the pediatrics experts. The data gathered were entered to the system and the system is tested and evaluated in terms of the calculations performed and suggestions provided. The calculation results are checked against the results provided in CeddCozum website created by Turkish Pediatric Endocrinology and Diabetes Society [71] and the calculation results provided by the pediatrics expert. In addition to the calculation results, the suggestions provided by the system are checked if they are logical and in line with the suggestions that would be provided by the health expert.

### **5.1 CeddCozum Calculation Comparisons**

The calculation comparisons are summarized in Appendix C. The pediatric patient personal information and measurements necessary for the calculations are given at the "*Pediatric Patient Info*" column. The results either provided by the CeddCozum or pediatric experts are given in the column named "*CeddCozum Result*" and the calculation results provided by the system are given in the column named "*System Result*". The metric values calculated by both systems are compared correct to 2 decimal places.

Graphs are produced by considering the results obtained from the system and the results obtained from CeddCozum. The line graph with cross marker (X) demonstrate the results obtained from the proposed system. The line graph with

diamond marker demonstrate the results obtained from CeddCozum. As it can clearly be seen, nearly all of the values are aligned and equal meaning that the system accuracy is high. Several statistical techniques are used to compare these values and determine the reliability of the proposed system. Each point in the line graphs corresponds to a pediatric patient. Figure 42 to 48 represent the line graphs for value comparisons for the inferred metrics.



Figure 42: Weight Z-Score Comparison

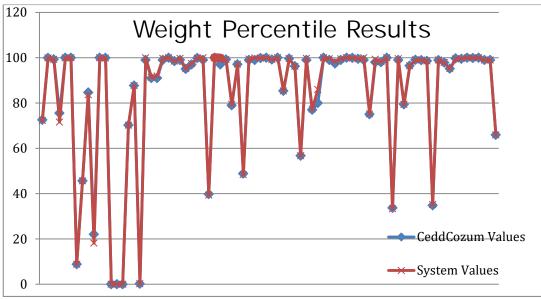


Figure 43: Weight Percentile Comparison

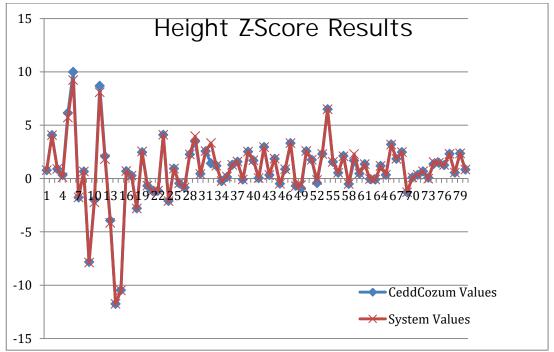


Figure 44: Height Z-Score Comparison

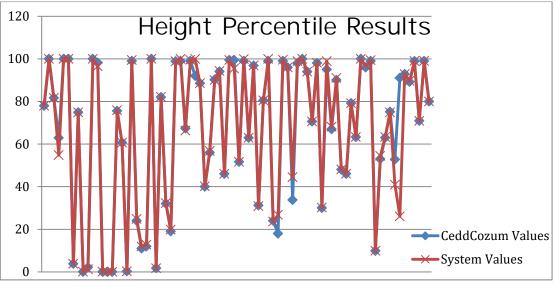


Figure 45: Height Percentile Comparison

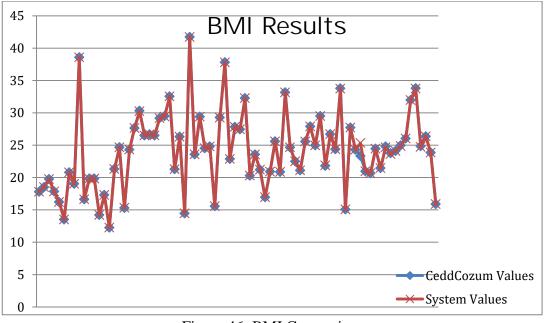


Figure 46: BMI Comparison

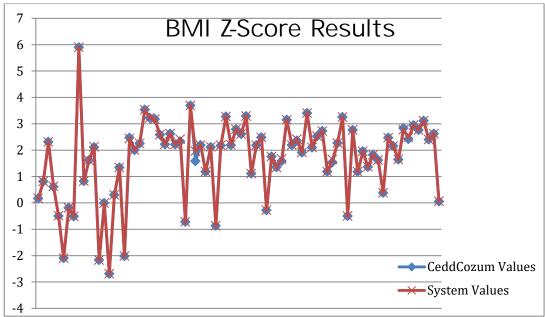


Figure 47: BMI Z-Score Comparison

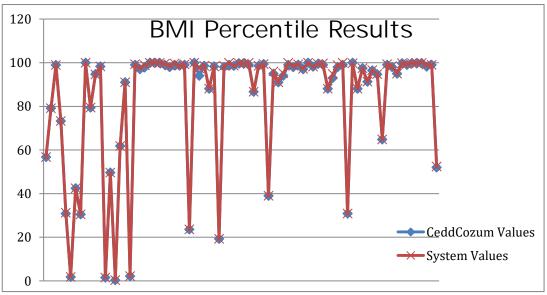


Figure 48: BMI Percentile Comparison

It can be observed that, some of the results slightly differ. The reason for the differences is that, the L, M, S values for the decimal ages that are not included in the reference values provided (Neyzi et al., 2015) are calculated as approximates using statistical and mathematical approximation methods. Estimating the L, M,S values can cause inspection of slight differences in metric percentiles produced by the expert system ontology, for some cases.

The accuracy of the system are calculated for all of the metrics by considering them as units. There are no true negatives in the system yielding the equation for  $accuracy_x$  [72] given as:

$$=??QN = \mathcal{U}_{e} L \stackrel{\text{(b)}}{\longrightarrow} \stackrel{\text{(c)}}{\longrightarrow} \stackrel{\text{(c)}}{$$

"X" corresponds to each metric calculated by the proposed system. Weight, height, BMI, weight z-score, height z-score, BMI z-score, weight percentile, height percentile and BMI percentile are the most important metrics for pediatric obesity tracking [3]. Due to this reason, the accuracy calculations for these metrics are considered and calculated to evaluate the proposed system.

For calculating the metric accuracy, the acceptable interval is  $\pm 0.1$  for z-scores. This is the interval between each number found in the NDT. This means that the comparisons are done correct to one decimal places.

The accuracies are calculated for z-scores only because percentiles are determined by using the z-scores. This means that the accuracies for z-scores and percentiles are aligned and can be accepted as equal. Equations used for all metric accuracy calculations [72] and the results of the system are given as:

In addition to the accuracy calculations, the differences between the values calculated in CeddCozum and the proposed system are analyzed. The mean numbers of weight, height and BMI percentiles and SDS values were compared in terms of Ceddcozum and newly designed system. There was no statistically significant difference between the systems in terms of weight, height and BMI percentiles and SDS values as demonstrated in Table 9.

The Statistical Package for Social Sciences Software [74] was used for data analysis. All continuous variables were expressed as the mean, standard deviation, maximum and minimum values. A paired t-test is used to compare two different methods of measurement where the measurements were applied to the same subjects. Statistical significance was defined as p < 0.05. The results of the analysis are summarized in Table 9.

| ~      |     |                 |                 |         |
|--------|-----|-----------------|-----------------|---------|
|        |     | Ceddcozum       | Newly           | p value |
|        |     | Mean±SD         | Designed        |         |
|        |     |                 | System          |         |
|        |     |                 | Mean±SD         |         |
| Weight | %   | 84.6±25.7       | 84.5±25.8       | 0.31    |
|        |     |                 |                 |         |
|        | SDS | $1.88 \pm 1.66$ | $1.85 \pm 1.65$ | 0.23    |
| Height | %   | 66.7±32.3       | 66.3±32.3       | 0.27    |
|        |     |                 |                 |         |
|        | SDS | $0.86{\pm}1.7$  | $0.85 \pm 1.7$  | 0.25    |
| BMI    | %   | 84.0±26.8       | 85.2±25.5       | 0.29    |
|        |     |                 |                 |         |
|        | SDS | $1.7{\pm}1.3$   | $1.7 \pm 1.3$   | 0.41    |

Table 9: Comparison of weight, height and BMI percentiles and SDS values between systems

#### **5.2 Suggestion Comparisons**

The suggestions proposed by the system for the pediatric patients that are used as case studies in the system are given in . For most of the patients the suggestion set that is proposed is " $SGO_O2\_GEN$ ,  $SG1\_O1\_EAT$ ,  $SG1\_O2\_EAT$ ,  $SG1\_O3\_EAT$ ,  $SG1\_O4\_EAT$ ,  $SG1\_O5\_EAT$ ,  $SG1\_O6\_PHY$ ,  $SG1\_O7\_PHY$ ". The reason for this is that, most of the patients belong to the obese and overweight group and Stage 1 suggestions are proposed by the system for such patients. In addition to the Stage 1 suggestions,  $SGO\_O2\_GEN$  suggestion is proposed. This is related with the high risk of obesity confirming the high BMI percentiles the related patients possess. The suggestions proposed by the system and the suggestions proposed by the HE for the pediatric patients whose files were retrospectively scanned, are given in Appendix D. In some cases, the system suggests some suggestions that are not suggested by the HE and in some cases vice versa.

The suggestions that are proposed by both the system and the HE are defined as the True Positives(TP) of the system. In addition to this, the suggestions proposed by the system but are not proposed by the HE are defined as False Positives(FP) of the system. The suggestions that are not proposed by the system and are not actually suitable for the pediatric patient are the True Negatives (TN) of the proposed system. Furthermore, the suggestions that are not proposed for the pediatric patient but actually should have been proposed are the False Negatives(FN) of the system. Considering these metrics, the accuracy, precision and recall of the system are calculated with the given formulas [75]:

=???QN=
$$\mathcal{U}_{\vec{p}}$$
  $L \frac{\tilde{E} > \hat{C}}{\tilde{E} > \hat{C} > \hat{E} > \hat{C}}$  (13)

=???QN=
$$U_{p}$$
 L  $\frac{;59 > :655}{;59 > :655 > 78 > <}$ 

=???QN=
$$U_{gM}$$
 L  $\frac{:59 > :655}{:59 > :655 > 78 > <}$  L r äl L { äv.

LNA?EOFKJ 
$$L \frac{\tilde{E}}{\tilde{E} > \dot{E}}$$
 (14)

$$NA?=H \qquad L \frac{\tilde{E}}{\tilde{E} > c}$$
(15)

NA?=HH 
$$L_{\frac{59}{59}><}L r ät \{ L t t ät \}$$

The metric accuracy<sub>suggestions</sub> determines how accurate the system is meaning how accurately the suggestions are proposed. Precision metric is related with to what extend the proposed system defines correct suggestions for the pediatric patients. In addition to precision and accuracy, recall is defined as the specificity of the system [75]. In other words, relevantly proposed suggestions affect the metric recall. It can

be observed that for 80 patients, the system has made 749 suggestions. From these 749 suggestions, 34 of them are classified as unnecessary by the HE and are not suggested. In addition to the suggested suggestions, 8 suggestions are suggested additionally for the pediatric patients. 6211 suggestions are not suggested and are not valid meaning that the FN for the system is 6211 for 80 patients.

Considering the precision and recall of the proposed system, it can be said that 95.4% of the suggestions proposed are correct for the pediatric patients considered, and considering the suggestions that should have been proposed, 98.9% of them are assigned by the system.

### Chapter 6

## CONCLUSION

From the beginning of the childhood and adolescence, obesity causes other health problems to emerge such as Type 2 diabetes, certain types of cancer, high blood pressure, heart diseases, sleep apnea, etc. in the long run. Early detection of obesity during childhood and adolescence is crucial to start individual-based treatments at an early stage like other health problems. In our daily life, due to the widespread use of intelligent mobile devices and increment in the number of m-Health apps to struggle against diseases, m-Health technology can be a good choice to manage obesity for individuals. However, major number of recent mobile-based obesity tracking systems are being developed for adults. The paper discusses an ontology based mobile obesity consultation and tracking system which is a rule-based healthcare expert system for child and adolescence patients. Proposed system provides remote consultation and monitoring of child and adolescent patients during their treatments of obesity management. The system does not only share instant gathered medical data to a physician but also examines the data as a smart medical assistant. It infers instant proper suggestions via its inference engine to perform certain supportive suggestions and physical activities as treatment steps when necessary. The main contributions of the proposed are (1) Obesity Tracking Ontology, (2) Semantic Web Rule Knowledge base and (3) Inference Engine.

OTO is formalized in OWL and implemented as a system ontology. In addition, SQWRL rules is formalized in SWRL and stored in the OTO. In the rule knowledge base, 22 rules are referred as semantic-based medical rules are developed by cooperating with pediatric experts and ontology engineers. Rules hold several dietary habit suggestions, supportive physical activities that can be applied at home, crucial inferred metrics in obesity management (i.e. Body Mass Index (BMI), BMI z-score, Height z-score, Weight z-score, HC z-score, WC z-score, BMI percentile, Height Perce percentile, Weight percentile, HC percentile, WC percentile) calculated using key metrics (i.e. date of birth, height, weight, HC, WC and gender). The rules examine the key metrics and medical profile gathered from patients such as age, height, weight, WC, height circumference in addition to patient's age, gender, parent information, genetic background and so forth. The system has its own modules that provides and guides how to gather the medical data before suggesting several dietary habits and supportive physical activities to its users through its inference engine. The system is expected to be useful for patients and all other people who worked as pediatric healthcare professional or researching in this area.

### REFERENCES

- [1] Obesity and Overweight. (2016, June). Retrieved from http://www.who.int/mediacentre/factsheets/fs311/en/
- [2] Pi-Sunyer, X. (2009). The medical risks of obesity. *Postgraduate medicine*, 121(6), 21-33.
- [3] Barlow, S. E., & Dietz, W. H. (1998). Obesity evaluation and treatment: expert committee recommendations. *Pediatrics*, 102(3), e29-e29.
- [4] Jensen, M. D., Ryan, I., Apovian, C. M., Ard, J. D., Comuzzie, A. G., Donato, K. A., Loria, C. M. (2014). 2013 AHA/ACC/TOS guideline for the management of overweight and obesity in adults: a report of the American College of Cardiology/American Heart Association Task Force on Practice Guidelines and The Obesity Society. *Journal of the American college of cardiology*, 63(25 Part B), 2985-3023.
- [5] Blundell, J. E., Dulloo, A. G., Salvador, J., Frühbeck, G., & EASO, S. Working Group on BMI. 2014. Beyond BMI—Phenotyping the obesities. *Obesity Facts*, 7(5), 322-328.
- [6] Nainggolan, L. (2013). New obesity guidelines: authoritative 'roadmap' to treatment. *Medscape Medical News* [serial online].

- [7] Zhu, S., Wang, Z., Heshka, S., Heo, M., Faith, M. S., & Heymsfield, S. B. (2002). Waist circumference and obesity-associated risk factors among whites in the third National Health and Nutrition Examination Survey: clinical action thresholds. *The American journal of clinical nutrition*, 76(4), 743-743.
- [8] Silver, H. J., Welch, E. B., Avison, M. J., & Niswender, K. D. (2010). Imaging body composition in obesity and weight loss: challenges and opportunities. *Diabetes, metabolic syndrome and obesity: targets and therapy*, 3, 337.
- [9] Bolanowski, M., & Nilsson, B. E. (2001). Assessment of human body composition using dual-energy x-ray absorptiometry and bioelectrical impedance analysis. *Medical Science Monitor*, 7(5), 1029-1033.
- [10] Cornier, M. A., Després, J. P., Davis, N., Grossniklaus, D. A., Klein, S., Lamarche, B. & Poirier, P. (2011). Physical Activity and Metabolism; Council on Arteriosclerosis; Thrombosis and Vascular Biology; Council on Cardiovascular Disease in the Young; Council on Cardiovascular Radiology and Intervention; Council on Cardiovascular Nursing, Council on Epidemiology and Prevention; Council on the Kidney in Cardiovascular Disease, and Stroke Council. Assessing adiposity: a scientific statement from the American Heart Association. Circulation, 124(18), 1996-2019.
- [11] Yumuk, V., Frühbeck, G., Oppert, J. M., Woodward, E., & Toplak, H. (2014).An EASO position statement on multidisciplinary obesity management in adults. *Obesity facts*, 7(2), 96-101.

- [12] Slentz, C. A., Duscha, B. D., Johnson, J. L., Ketchum, K., Aiken, L. B., Samsa, G. P., ... & Kraus, W. E. (2004). Effects of the amount of exercise on body weight, body composition, and measures of central obesity: STRRIDE—a randomized controlled study. *Archives of internal medicine*, 164(1), 31-39.
- [13] Gannon, M. (2014, June 20) What, Me Fat? Most Americans Don't Think They're Overweight, Poll Finds. Retrieved from https://www.livescience.com/46246-most-americans-dont-think-theyreoverweight.html
- [14] Sharma, M. (2007). Behavioural interventions for preventing and treating obesity in adults. *Obesity reviews*, 8(5), 441-449.
- [15] Lang, A., & Froelicher, E. S. (2006). Management of overweight and obesity in adults: behavioral intervention for long-term weight loss and maintenance. *European Journal of Cardiovascular Nursing*, 5(2), 102-114.
- [16] Tao, D., & Or, C. K. (2013). Effects of self-management health information technology on glycaemic control for patients with diabetes: a meta-analysis of randomized controlled trials. *Journal of telemedicine and telecare*, 19(3), 133-143.
- [17] Moffitt, R., Haynes, A., & Mohr, P. (2015). Treatment beliefs and preferences for psychological therapies for weight management. *Journal of clinical psychology*, 71(6), 584-596.

- [18] Sukhraj, R. (2016, October 3) 31 Mobile Marketing Statistics to Help You Plan for 2017. Retrieved from https://www.impactbnd.com/blog/mobile-marketingstatistics-for-2016
- [19] Pai, A. (2015, November 5) Survey:58 percent of smartphone users have downloaded a fitness or health app. Retrieved from http://www.mobihealthnews.com/48273/survey-58-percent-of-smartphoneusers-have-downloaded-a-fitness-or-health-app
- [20] Weaver, J. U. (2008). Classical endocrine diseases causing obesity. In Obesity and Metabolism (Vol. 36, pp. 212-228). Karger Publishers.
- [21] Cali, A. M., & Caprio, S. (2008). Obesity in children and adolescents. *The Journal of Clinical Endocrinology & Metabolism*, 93(11\_supplement\_1), s31-s36.
- [22] Lubans, D. R., Smith, J. J., Skinner, G., & Morgan, P. J. (2014). Development and implementation of a smartphone application to promote physical activity and reduce screen-time in adolescent boys. *Frontiers in public health*, 2.
- [23] Pagoto, S., Schneider, K., Jojic, M., DeBiasse, M., & Mann, D. (2013).
   Evidence-based strategies in weight-loss mobile apps. *American journal of preventive medicine*, 45(5), 576-582.

- [24] Chen, J., About Intrinsic Motivation from the Perspective of Self-determination Theory, Retrieved from http://smhp.psych.ucla.edu/pdfdocs/selfdeter.pdf
- [25] Anonymous. (2010). Retrieved from https://en.wikipedia.org/wiki/Social\_cognitive\_theory
- [26] Chi, Y. L., Chen, T. Y., & Tsai, W. T. (2015). A chronic disease dietary consultation system using OWL-based ontologies and semantic rules. *Journal* of biomedical informatics, 53, 208-219.
- [27] Azar, K. M., Lesser, L. I., Laing, B. Y., Stephens, J., Aurora, M. S., Burke, L. E., & Palaniappan, L. P. (2013). Mobile applications for weight management: theory-based content analysis. *American journal of preventive medicine*, 45(5), 583-589.
- [28] Quelly, S. B., Norris, A. E., & DiPietro, J. L. (2016). Impact of mobile apps to combat obesity in children and adolescents: A systematic literature review. *Journal for Specialists in Pediatric Nursing*, 21(1), 5-17.
- [29] Rivera, J., McPherson, A., Hamilton, J., Birken, C., Coons, M., Iyer, S., ... & Stinson, J. (2016). Mobile apps for weight management: a scoping review. *JMIR mHealth and uHealth*, 4(3).

- [30] Schoffman, D. E., Turner-McGrievy, G., Jones, S. J., & Wilcox, S. (2013).
   Mobile apps for pediatric obesity prevention and treatment, healthy eating, and physical activity promotion: just fun and games? *Translational behavioral medicine*, 3(3), 320-325.
- [31] Hatipoglu, N., Mazicioglu, M. M., Poyrazoglu, S., Borlu, A., Horoz, D., & Kurtoglu, S. (2013). Waist circumference percentiles among Turkish children under the age of 6 years. *European journal of pediatrics*, 172(1), 59-69.
- [32] Neyzi, O., Bundak, R., Gökçay, G., Günöz, H., Furman, A., Darendeliler, F., & Baş, F. (2015). Reference values for weight, height, head circumference, and body mass index in Turkish children. *Journal of clinical research in pediatric endocrinology*, 7(4), 280.
- [33] Cole, T. J. (1990). The LMS method for constructing normalized growth standards. *European journal of clinical nutrition*, 44(1), 45-60.
- [34] Edmunds, L., Waters, E., & Elliott, E. J. (2001). Evidence based paediatrics: evidence based management of childhood obesity. *BMJ: British Medical Journal*, 323(7318), 916.
- [35] Cole TJ, Green PJ. Smoothing reference centile curves: the LMS method and penalized likelihood. *Stat Med.* 1992;11:1305–1319.

- [36] Wang, Y., & Chen, H. J. (2012). Use of percentiles and z-scores in anthropometry. In Handbook of anthropometry (pp. 29-48). Springer New York.
- [37] Hatipoglu, N., Ozturk, A., Mazicioglu, M. M., Kurtoglu, S., Seyhan, S., & Lokoglu, F. (2008). Waist circumference percentiles for 7-to 17-year-old Turkish children and adolescents. *European journal of pediatrics*, 167(4), 383-389.
- [38] Anonymous, Clinical guidelines, Retrieved from https://www.gosh.nhs.uk/health-professionals/clinical-guidelines/headcircumference-measuring-child
- [39] Anonymous. (2018, July 3). Retrieved from https://www.cdc.gov/healthyweight/assessing/bmi/childrens\_bmi/about\_childrens\_bmi.html
- [40] May Clinical Staff. (2017, June 15). Nutrition for kids: Guidelines for a healthy diet. Retrieved from https://www.mayoclinic.org/healthy-lifestyle/childrenshealth/in-depth/nutrition-for-kids/art-20049335
- [41] Kaya, A. (2016, May 12). Persentil Nedir?. Retrieved from https://www.techworm.com/persentil-nedir/
- [42] Hamdy, O., Khardori, R. (2017, March 02). Obesity Treatment & Management. Retrieved from http://emedicine.medscape.com/article/123702-treatment.

- [43] WHO Multicentre Growth Reference Study Group. (2006). WHO Child Growth Standards based on length/height, weight and age. *Acta paediatrica* (Oslo, Norway: 1992). Supplement, 450, 76.
- [44] Onis, M. D., Onyango, A. W., Borghi, E., Siyam, A., Nishida, C., & Siekmann, J. (2007). Development of a WHO growth reference for school-aged children and adolescents. *Bulletin of the World health Organization*, 85, 660-667.
- [45] Schwandt, P., & Haas, G. M. (2012). Waist circumference in children and adolescents from different ethnicities. *In Childhood Obesity*. InTech.
- [46] Ogden CL, Kuczmarski RJ, Flegal KM, Mei Z, Guo S, Wei R, Grummer-Strawn LM, Curtin LR, Roche AF, Johnson CL. Centers for Disease Control and Prevention 2000 growth Charts for the United States: improvements to the 1977 National Center for Health Statistics Version. *Pediatrics*. 2002;109:45– 60.
- [47] Juliusson PB, Roelantes M, Nordal E, Furevik L, Eide GE, Moster D, Hauspie R, Bjerknes R. Growth references for 0-19-year-old Norwegian children for length/height, weight, body mass index and head circumference. *Ann Hum Biol.* 2013; 40:220–227.
- [48] Bundak R, Furman A, Gunoz H, Darendeliler F, Bas F, Neyzi O. Body mass index references for Turkish children. *Acta Paediatr.* 2006; 95:194–198.

- [49] Neyzi O, Binyildiz P, Alp H. Türk cocuklarında büyüme-gelişme normları Istanbul Tıp Fak Mecm. 1978;41(Suppll 74):3–22.
- [50] Hacettepe University Faculty of Health Sciences Nutrition and Dietetics Department. 2015. Türkiye'ye Özgü Besin ve Beslenme Rehberi. http://www.bdb.hacettepe.edu.tr/TOBR\_ kitap.pdf. Ankara. (Access Date: 08.12.2019).
- [51] Satman, İ., Yumuk, V. D., Erem, C., Bayram, F., Bahçeci, M., Araz, M., & Küçükerdönmez, O. (2015). Obezite Tanı ve Tedavi Klavuzu. Ankara: Türkiye Endokrinoloji ve Metabolizma Derneği.
- [52] MDN Contributors. (2019, March 18). MVC. Retrieved from https://developer.mozilla.org/en-US/docs/Glossary/MVC
- [53] Solution S. (2017, July 12). Why MVC Architecture?. Retrieved from https://medium.com/@socraticsol/why-mvc-architecture-e833e28e0c76
- [54] Anonymous. (2017, Jan 16). Top 6 Most Important Benefits Of MVC Architecture For Web Application Development Process. Retrieved from http://siyainfo.com/2017/01/16/top-6-important-benefits-mvc-architecture-webapplication-development-process/
- [55] Anonymous. (2019). Usage of ASP.NET broken down by ranking. Retrieved from https://w3techs.com/technologies/breakdown/pl-aspnet/ranking

- [56] Matt, W. (2018). *What is ASP.NET and Why Should I Use It?*. Retrieved from https://www.wakefly.com/blog/what-is-asp-net-and-why-should-i-use-it/
- [57] Anonymous. (2019, Dec 1). Microsoft Visual Studio. Retrieved from https://en.m.wikipedia.org/wiki/Microsoft\_Visual\_Studio
- [58] Singh, R. R. (2015). Mastering Entity Framework. Packt Publishing Ltd.
- [59] Anonymous. (2019). *What is Entity Framework?*. Retrieved from https://www.entityframeworktutorial.net/what-is-entityframework.aspx
- [60] Anonymous. (2019). What is Entity Framework?. Retrieved from https://www.tutorialspoint.com/entity\_framework/entity\_framework\_overview. htm
- [61] Anonymous. (2017, Feb 2). Language Integrated Query(LINQ). Retrieved from https://docs.microsoft.com/en-us/dotnet/csharp/programmingguide/concepts/linq/
- [62] Albahari J. Why LINQ beats SQL. Retrieved from https://www.linqpad.net/WhyLINQBeatsSQL.aspx
- [63] Segal N. 10 Common Uses of Bootstrap. Retrieved from https://www.htmlgoodies.com/html5/markup/10-common-uses-ofbootstrap.html

[64] Anonymous. (2019). Protégé. Retrieved from https://protege.stanford.edu/

- [65] Knublauch, H., Fergerson, R. W., Noy, N. F., & Musen, M. A. (2004, November). The Protégé OWL plugin: An open development environment for semantic web applications. *In International Semantic Web Conference* (pp. 229-243). Springer, Berlin, Heidelberg.
- [66] WHO. Childhood overweight and obesity. Retrieved from http://www.who.int/dietphysicalactivity/childhood/en/, Last access date: 18.01.2018
- [67] O'Connor, M. J., & Das, A. K. (2009, October). SQWRL: A Query Language for OWL. In OWLED (Vol. 529).
- [68] Harrocks, I., Patel-Schneider, P.F., Boley, H., Tabet, S., Grosof, B., Dean, M. (2004, May 21). SWRL: A Semantic Web Rule Language Combining OWL and RuleML[Web log post]. Retrieved Dec 26, 2019, from https://www.w3.org/Submission/SWRL/
- [69] Patel-Schneider, P.F. (2007, Dec 12). OWL DL/ Full Compatibility[Web log post]. Retrieved Dec 26, 2019, from https://www.w3.org/2007/OWL/wiki/images/9/9a/Pfps-f2f1.pdf,
- [70] McGuinness, D.L., Harmelen, F. (2009, Nov 12). OWL Web Ontology Language Overview[Web log post]. Retrieved Dec 26, 2019, from https://www.w3.org/TR/owl-features/

- [71] Cedd Cozum Child Endocrinology and Diabetes Association (2016), Retrieved from http://www.ceddcozum.com/
- [72] Baratloo, A., Hosseini, M., Negida, A., & El Ashal, G. (2015). Part 1: simple definition and calculation of accuracy, sensitivity and specificity.
- [73] Furlong, K. R., Anderson, L. N., Kang, H., Lebovic, G., Parkin, P. C., Maguire,
  J. L. & TARGet Kids! Collaboration. (2016). BMI-for-age and weight-forlength in children 0 to 2 years. *Pediatrics*, 138(1), e20153809.
- [74] SPSS, I. (2013). Statistical Package for Social Sciences Software, version 24, New York, USA. SPSS, IBM.
- [75] Baratloo, A., Hosseini, M., Negida, A., & El Ashal, G. (2015). Part 1: simple definition and calculation of accuracy, sensitivity and specificity.

# APPENDICES

| # | Stage | Туре | Code  | Stage<br>Description      | Gender           | Age Interval -<br>Condition                             | Suggestion Description  |
|---|-------|------|---|---------------------------|------------------|---|---|
| 1 | 0     | DS   | SG0 <sup>(*)</sup> _01_DEV <sup>(a)</sup>   | Prevention<br>Councelling | Male &<br>Female | 0-2 years<br>BMI Percentile<br>=1                       | Very poor development! You should consult to expert immediately.  |
| 2 | 0     | DS   | SG0_02_DEV                                  | Prevention<br>Councelling | Male &<br>Female | 0-2 years 1 <<br>BMI Percentile<br>≤ 5                  | Poor development! You should consult to expert immediately.   |
| 3 | 0     | DS   | SG0_03_DEV                                  | Prevention<br>Councelling | Male &<br>Female | 0-2 years 5 <<br>BMI Percentile<br>≤ 15                 | Slightly poor development. Consult to the expert for help.  |
| 4 | 0     | DS   | SG0_04_DEV                                  | Prevention<br>Councelling | Male &<br>Female | $0-2$ years $16 \le$<br>BMI Percentile $\le 84$         | The child development is as expected.   |
| 5 | 0     | DS   | SG0_05_DEV                                  | Prevention<br>Councelling | Male &<br>Female | 2-18 years 16<br>$\leq$ BMI<br>Percentile $\leq$ 84     | The child/adolescent development/form is good,<br>keep it, and follow the general health<br>recommendations to protect it. (Suggestion number<br>61-70) |
| 6 | 0     | DS   | SG0_06_DEV                                  | Prevention<br>Councelling | Male &<br>Female | 0-2 years 85 <<br>BMI Percentile<br>≤ 100               | Development more than expected. You must consult to the expert.   |
| 7 | 0     | IS   | SG0_07_INT <sup>(b)</sup> _F <sup>(c)</sup> | Prevention<br>Councelling | Female           | 0-1 months<br>( $15 \le BMI$<br>Percentile $\le$<br>84) | Daily approx. 445 kilocalories(kcal) / 1860<br>kilojoules(kj), 100-190 ml per kg liquid (met by<br>breast milk)   |
| 8 | 0     | IS   | SG0_07_INT_M <sup>(d)</sup>                 | Prevention                | Male             | 0-1 months  | Daily approx. 470 kcal / 1965 kj, 100-190 ml per kg   |

# **Appendix A: Suggestion Types**

|    |   |    |              | Councelling               |        | (15≤ BMI<br>Percentile ≤<br>84)  | liquid (met by breast milk)   |
|----|---|----|--------------|---------------------------|--------|--|---|
| 9  | 0 | IS | SG0_08_INT_F | Prevention<br>Councelling | Female | $\begin{array}{l} 1\text{-}2 \text{ months} \\ (15 \leq \text{BMI} \\ \text{Percentile} \leq \\ 84) \end{array}$ | Daily approx. 505 kcal /2115 kj , 100-190 ml per kg liquid (met by breast milk)     |
| 10 | 0 | IS | SG0_08_INT_M | Prevention<br>Councelling | Male   | 1-2 months<br>(15≤ BMI<br>Percentile ≤<br>84)  | Daily approx. 550 kcal / 2300 kj , 100-190 ml per kg<br>liquid (met by breast milk) |
| 11 | 0 | IS | SG0_09_INT_F | Prevention<br>Councelling | Female | 2-3  months<br>$(15 \le \text{BMI} \text{Percentile} \le 84)$  | Daily approx. 545 kcal / 2280 kj , 100-190 ml per kg<br>liquid (met by breast milk) |
| 12 | 0 | IS | SG0_09_INT_M | Prevention<br>Councelling | Male   | $\begin{array}{l} 2\text{-}3 \text{ months} \\ (15 \leq \text{BMI} \\ \text{Percentile} \leq \\ 84) \end{array}$ | Daily approx. 610 kcal / 2550 kj , 100-190 ml per kg liquid (met by breast milk)    |
| 13 | 0 | IS | SG0_10_INT_F | Prevention<br>Councelling | Female | 3-4<br>months(15 $\leq$<br>BMI Percentile<br>$\leq$ 84)  | Daily approx. 590 kcal / 2470 kj , 100-190 ml per kg<br>liquid (met by breast milk) |

| 14 | 0 | IS | SG0_10_INT_M | Prevention<br>Councelling | Male   | 3-4  months<br>$(15 \le \text{BMI} \text{Percentile} \le 84)$  | Daily approx. 655 kcal / 2740 kj , 100-190 ml per kg<br>liquid (met by breast milk) |
|----|---|----|--------------|---------------------------|--------|--|---|
| 15 | 0 | IS | SG0_11_INT_F | Prevention<br>Councelling | Female | $\begin{array}{l} \text{4-5 months} \\ (15 \leq \text{BMI} \\ \text{Percentile} \leq \\ 84) \end{array}$ | Daily approx. 630 kcal / 2635 kj , 100-190 ml per kg<br>liquid (met by breast milk) |
| 16 | 0 | IS | SG0_11_INT_M | Prevention<br>Councelling | Male   | 4-5 months<br>(15≤ BMI<br>Percentile ≤<br>84)  | Daily approx. 695 kcal / 2910 kj, 100-190 ml per kg<br>liquid (met by breast milk)  |
| 17 | 0 | IS | SG0_12_INT_F | Prevention<br>Councelling | Female | 5-6 months<br>( $15 \le BMI$<br>Percentile $\le$<br>84)  | Daily approx. 670 kcal / 2800 kj, 100-190 ml per kg<br>liquid (met by breast milk)  |
| 18 | 0 | IS | SG0_12_INT_M | Prevention<br>Councelling | Male   | 5-6 months<br>(15≤ BMI<br>Percentile ≤<br>84)  | Daily approx. 730 kcal / 3055 kj, 100-190 ml per kg<br>liquid (met by breast milk)  |
| 19 | 0 | IS | SG0_13_INT_F | Prevention<br>Councelling | Female | $6-7 \text{ months} \\ (15 \le \text{BMI} \\ \text{Percentile} \le \\ 84)$                               | Daily approx. 720 k cal / 3010 kj, 800-1000 ml<br>liquid                            |

| 20 | 0 | IS | SG0_13_INT_M | Prevention<br>Councelling | Male   | 6-7  months<br>$(15 \le \text{BMI} \text{Percentile} \le 84)$ | Daily approx. 765 kcal / 3220 kj, 800-1000 ml liquid    |
|----|---|----|--------------|---------------------------|--------|---|---|
| 21 | 0 | IS | SG0_14_INT_F | Prevention<br>Councelling | Female | 7-8 months<br>( $15 \le BMI$<br>Percentile $\le$<br>84)       | Daily approx. 750 kcal / 3140 kj, 800-1000 ml<br>liquid |
| 22 | 0 | IS | SG0_14_INT_M | Prevention<br>Councelling | Male   | 7-8 months<br>( $15 \le BMI$<br>Percentile $\le$<br>84)       | Daily approx. 810 kcal / 3390 kj, 800-1000 ml liquid    |
| 23 | 0 | IS | SG0_15_INT_F | Prevention<br>Councelling | Female | 8-9 months<br>( $15 \le BMI$<br>Percentile $\le$<br>84)       | Daily approx. 800 kcal / 3350 kj, 800-1000 ml liquid    |
| 24 | 0 | IS | SG0_15_INT_M | Prevention<br>Councelling | Male   | 8-9 months<br>(15≤ BMI<br>Percentile ≤<br>84)                 | Daily approx. 855 kcal / 3580 kj, 800-1000 ml liquid    |
| 25 | 0 | IS | SG0_16_INT_F | Prevention<br>Councelling | Female | 9-10 months<br>( $15 \le BMI$<br>Percentile $\le$             | Daily approx. 865 kcal / 3260 kj, 800-1000 ml liquid    |

|    |   |    |              |                           |        | 84)  |   |
|----|---|----|--------------|---------------------------|--------|--|---|
| 26 | 0 | IS | SG0_16_INT_M | Prevention<br>Councelling | Male   | 9-10 months<br>(15≤ BMI<br>Percentile ≤<br>84)   | Daily approx. 925 kcal / 3870 kj, 800-1000 ml liquid    |
| 27 | 0 | IS | SG0_17_INT_F | Prevention<br>Councelling | Female | 10-11 months<br>( $15 \le BMI$<br>Percentile $\le$<br>84)  | Daily approx. 905 kcal / 3790 kj, 800-1000 ml liquid    |
| 28 | 0 | IS | SG0_17_INT_M | Prevention<br>Councelling | Male   | 10-11 months<br>(15≤ BMI<br>Percentile ≤<br>84)  | Daily approx. 970 kcal / 4060 kj, 800-1000 ml liquid    |
| 29 | 0 | IS | SG0_18_INT_F | Prevention<br>Councelling | Female | $\begin{array}{l} 11\text{-}13 \text{ months} \\ (15 \leq \text{BMI} \\ \text{Percentile} \leq \\ 84) \end{array}$ | Daily approx. 975 kcal / 4080 kj, 800-1000 ml liquid    |
| 30 | 0 | IS | SG0_18_INT_M | Prevention<br>Councelling | Male   | 11-13 months<br>(15≤ BMI<br>Percentile ≤<br>84)  | Daily approx. 1050 cal / 4395 kj, 800-1000 ml<br>liquid |
| 31 | 0 | IS | SG0_19_INT_F | Prevention<br>Councelling | Female | 13-24 months<br>(15≤ BMI   | Daily approx. 108 kcal per weight, 1100-1200 ml liquid  |

|    |   |    |              |                           |        | Percentile ≤<br>84)   |  |
|----|---|----|--------------|---------------------------|--------|---|--|
| 32 | 0 | IS | SG0_19_INT_M | Prevention<br>Councelling | Male   | 13-24  months<br>$(15 \le \text{BMI} \text{Percentile} \le 84)$ | Daily approx. 104 kcal per weight, 1100-1200 ml<br>liquid  |
| 33 | 0 | IS | SG0_20_INT_F | Prevention<br>Councelling | Female |   | Daily approx. 0.75-1 portion <sup>(i)</sup> protein <sup>(ii)</sup> , $175 - 265$ g fruits, $180 - 265$ g vegetables, $85 - 145$ g grains, 2 portion <sup>(iii)</sup> diary <sup>(iv)</sup> , 1300 ml liquid |
| 34 | 0 | IS | SG0_20_INT_M | Prevention<br>Councelling | Male   | 2-3 years ( $15 \le$ BMI Percentile $\le 84$ )                  | Daily approx. 0.75-1 portion protein , $175 - 265$ g fruits, $180 - 265$ g vegetables, $85 - 145$ g grains <sup>(v)</sup> , 2.5 portion diary, 1300 ml liquid  |
| 35 | 0 | IS | SG0_21_INT_F | Prevention<br>Councelling | Female | 3-6 years $(15 \le BMI$ Percentile $\le 84)$                    | Daily approx. 1 portion protein, $175 - 265$ g fruits, $275 - 450$ g vegetables, $110 - 170$ g grains, 2.5 portion diary, 1600 ml liquid   |
| 36 | 0 | IS | SG0_21_INT_M | Prevention<br>Councelling | Male   | 3-6 years (15≤<br>BMI Percentile<br>≤ 84)                       | Daily approx. 1-1.5 portion protein, $175 - 350g$<br>fruits, $275 - 450$ g vegetables, $110 - 170g$ grains, 2.5<br>portion diary, 1600 ml liquid   |
| 37 | 0 | IS | SG0_22_INT_F | Prevention<br>Councelling | Female | 6-8 years $(15 \le BMI$ Percentile $\le 84)$                    | Daily approx. 1.5 portion protein, $175 - 350$ g fruits, $275 - 450$ g vegetables, $110 - 170$ g grains, 3 portion diary, 1600 ml liquid   |
| 38 | 0 | IS | SG0_22_INT_M | Prevention                | Male   | 6-8 years (15≤  | Daily approx. 1.5 portion protein, 175 – 350g fruits,  |

| _ |    |   |    |              | Councelling               |        | BMI Percentile $\leq 84$ )                               | 275 - 450 g vegetables, $110 - 170$ g grains, 3 portion diary, 1600 ml liquid  |
|---|----|---|----|--------------|---------------------------|--------|--|--|
|   | 39 | 0 | IS | SG0_23_INT_F | Prevention<br>Councelling | Female | 8-10 years<br>( $15 \le BMI$<br>Percentile $\le$<br>84)  | Daily approx. 1.5 portion protein, 265 – 350 g fruits, 275 – 550 g vegetables, 140 – 195 g grains , 3 portion diary, 1900 ml liquid      |
|   | 40 | 0 | IS | SG0_23_INT_M | Prevention<br>Councelling | Male   | 8-10 years<br>(15≤ BMI<br>Percentile ≤<br>84)            | Daily approx. 1.5 portion protein, 265 – 350 g fruits, 275 – 550 g vegetables, 140 – 195 g grains , 3 portion diary, 2100 ml liquid      |
|   | 41 | 0 | IS | SG0_24_INT_F | Prevention<br>Councelling | Female | 10-14 years<br>( $15 \le BMI$<br>Percentile $\le$<br>84) | Daily approx. 1.5 portion protein, 265 – 350 g fruits, 275 – 550 g vegetables, 140 – 195 g grains , 3 portion diary, 1900 ml liquid      |
|   | 42 | 0 | IS | SG0_24_INT_M | Prevention<br>Councelling | Male   | 10-14 years<br>( $15 \le BMI$<br>Percentile $\le$<br>84) | Daily approx. 1.5 portion protein, 265 – 350 g fruits, 365 – 640g vegetables, 140 – 255g grains, 3 portion diary , 2100 ml liquid        |
|   | 43 | 0 | IS | SG0_25_INT_F | Prevention<br>Councelling | Female | 14 years $(15 \le BMI \text{ Percentile} \le 84)$        | Daily approx. 1.5 portion protein, $265 - 350$ g fruits, $455 - 545$ g vegetables, $170 - 225$ g grains, 3 portion diary, 2000 ml liquid |
|   | 44 | 0 | IS | SG0_25_INT_M | Prevention<br>Councelling | Male   | 14 years (15≤<br>BMI Percentile                          | Daily approx. 1.5 portion protein, $350 - 440g$ fruits, $455 - 730 g$ vegetables, $170 - 280g$ grains, 3 portion                         |

|    |   |    |                           |                           |                  | ≤ 84)   | diary, 2500 ml liquid  |
|----|---|----|---------------------------|---------------------------|------------------|---|--|
| 45 | 0 | IS | SG0_26_INT_F              | Prevention<br>Councelling | Female           | 14 -18 years<br>( $15 \le BMI$<br>Percentile $\le$<br>84) | Daily approx. 1.5 portion protein, 350 – 440g fruits, 455 – 730 g vegetables, 170 – 280g grains, 3 portion diary, 2000 ml liquid   |
| 46 | 0 | IS | SG0_26_INT_M              | Prevention<br>Councelling | Male             | 14 -18 years<br>( $15 \le BMI$<br>Percentile $\le$<br>84) | Daily approx. 2 portion protein, $350 - 440g$ fruits, $455 - 730 g$ vegetables, $170 - 280g$ grains, 3 portion diary, 2500 ml liquid   |
| 47 | 0 | MS | SG0_27_MOM <sup>(e)</sup> | Prevention<br>Councelling | Male &<br>Female | 0-6 months  | Only breastfeeding is suitable. In the absence of<br>breast milk, formula formula, which is the equivalent<br>of breast milk, can be used. Do not start<br>supplementary food earlier than 6 months. |
| 48 | 0 | MS | SG0_28_MOM                | Prevention<br>Councelling | Male &<br>Female | 0-12 months   | If your baby has gas problem, you should avoid gas making food. (i.e legume, cauliflower)  |
| 49 | 0 | MS | SG0_29_MOM                | Prevention<br>Councelling | Male &<br>Female | 0-12 months   | You should take enough liquid (approx. 2.5 lt) to<br>support breast milk production. (Oat consumption<br>also supports breast milk production)   |
| 50 | 0 | MS | SG0_30_MOM                | Prevention<br>Councelling | Male &<br>Female | 6-9 months  | Avoid honey, including pasteurized or cooked, until<br>1 year of age for child.  |
| 51 | 0 | MS | SG0_31_MOM                | Prevention<br>Councelling | Male &<br>Female | 6-9 months  | Avoid raw or undercooked eggs or products containing raw or undercooked eggs for child   |
| 52 | 0 | MS | SG0_32_MOM                | Prevention                | Male &           | 6-9 months  | Avoid raw or undercooked fish and shellfish for  |

|    |   |    |                           | Councelling               | Female           |  | child.   |
|----|---|----|---------------------------|---------------------------|------------------|--|--|
| 53 | 0 | MS | SG0_33_MOM                | Prevention<br>Councelling | Male &<br>Female | 6-9 months   | Avoid raw or undercooked meat, deli meats and hotdogs for child.   |
| 54 | 0 | MS | SG0_34_MOM                | Prevention<br>Councelling | Male &<br>Female | 6-9 months   | Avoid raw or lightly cooked sprouts for child.   |
| 55 |   | MS | SG0_35_MOM                | Prevention<br>Councelling | Male &<br>Female | 6-9 months   | Avoid unpasteurized cow/goat milk and milk products (including raw cheese) for child.  |
| 56 | 0 | MS | SG0_36_MOM                | Prevention<br>Councelling | Male &<br>Female | 6-9 months   | Avoid unpasteurized fruit and vegetable juice unless<br>produce is washed and freshly squeezed immediately<br>before consumption for child |
| 57 | 0 | MS | SG0_37_MOM                | Prevention<br>Councelling | Male &<br>Female | 6-12 months  | Start supplementary foods at 6th month and get advice from the pediatrician for the number of meals  |
| 58 | 0 | MS | SG0_38_MOM                | Prevention<br>Councelling | Male &<br>Female | 0-1 years  | Do not add salt and sugar to the baby's supplementary foods under the age of 1.  |
| 59 | 0 | MS | SG0_39_MOM                | Prevention<br>Councelling | Male &<br>Female | 0-2 years  | If possible, continue breastfeeding until the age of 2   |
| 60 | 0 | MS | SG0_40_MOM                | Prevention<br>Councelling | Male &<br>Female | 0-2 years  | Diet is not recommended in this age group since the most important factor affecting growth below 2 years of age is nutrition.              |
| 61 | 0 | SS | SG0_41_EAT <sup>(†)</sup> | Prevention<br>Councelling | Male &<br>Female | 2-18 years ( $5 \le$<br>BMI Percentile<br>$\le 94$ with no<br>health risk <sup>(g)</sup> ) | Consume more vegetables/fruits per day, 2 cups for 2 years old and 4.5 cups for 17-18 years old  |
| 62 | 0 | SS | SG0_42_EAT                | Prevention<br>Councelling | Male &<br>Female | 2-18 years ( $5 \le$ BMI Percentile $\le 94$ with no                                       | Decrase consuming sweetened food ( e.g chocolate), avoid from cola)  |

|    |   |    |                           |                           |                     | health risk)   |  |
|----|---|----|---------------------------|---------------------------|---------------------|--|--|
| 63 | 0 | SS | SG0_43_EAT                | Prevention<br>Councelling | Male<br>&Femal<br>e | 2-18 years ( $5 \le$<br>BMI Percentile<br>$\le 94$ with no<br>health risk) | Decrease number of consuming food from outside<br>(max. Once in two weeks) |
| 64 | 0 | SS | SG0_44_EAT                | Prevention<br>Councelling | Male &<br>Female    | 2-18 years ( $5 \le$<br>BMI Percentile<br>$\le 94$ with no<br>health risk) | Reduce amount of oil put in food   |
| 65 | 0 | SS | SG0_45_EAT                | Prevention<br>Councelling | Male &<br>Female    | 2-18 years ( $5 \le$<br>BMI Percentile<br>$\le 94$ with no<br>health risk) | Decrease carbohydrate consumption  |
| 66 | 0 | SS | SG0_46_EAT                | Prevention<br>Councelling | Male &<br>Female    | 2-18 years ( $5 \le$<br>BMI Percentile<br>$\le 94$ with no<br>health risk) | Promote healthy snacks at predetermined intervals<br>between meals         |
| 67 | 0 | SS | SG0_47_EAT                | Prevention<br>Councelling | Male &<br>Female    | 2-18 years ( $5 \le$ BMI Percentile<br>$\le 94$ with no<br>health risk)    | Eat 3 meals a day  |
| 68 | 0 | SS | SG0_48_EAT                | Prevention<br>Councelling | Male &<br>Female    | 2-18 years ( $5 \le$<br>BMI Percentile<br>$\le 94$ with no<br>health risk) | Consume water instead of juice.  |
| 69 | 0 | SS | SG0_49_PHY <sup>(h)</sup> | Prevention<br>Councelling | Male &<br>Female    | 2-18 years ( $5 \le$<br>BMI Percentile<br>$\le 94$ with no<br>health risk) | Watch TV / use computer max 2 hours a day                                  |

| 70 | 0 | SS | SG0_50_PHY                               | Prevention<br>Councelling | Male &<br>Female | 2-18 years ( $5 \le$<br>BMI Percentile<br>$\le 94$ with no<br>health risk)   | Be active 60 minutes a day  |
|----|---|----|--|---------------------------|------------------|--|---|
| 71 | 1 | SS | SG1 <sup>(</sup> ** <sup>)</sup> _01_EAT | Prevention<br>Plus        | Male &<br>Female | 2-18 years $(85 \le$<br>BMI Percentile<br>$\le 94$ with<br>health risk), 2-<br>5 years (BMI<br>Percentile $\ge$<br>95), 6-11 years<br>(95 $\le$ BMI<br>Percentile), 12-<br>18 years (95 $\le$<br>BMI<br>Percentile)    | Total calori should be reduced, you need a diet<br>prepared by a specialist                       |
| 72 | 1 | SS | SG1_02_EAT                               | Prevention<br>Plus        | Male &<br>Female | 2-18 years<br>$(85 \le BMI$<br>Percentile $\le 94$<br>with health<br>risk), 2-5 years<br>( BMI<br>Percentile $\ge$<br>95), 6-11 years<br>(95 $\le BMI$<br>Percentile), 12-<br>18 years (95 $\le$<br>BMI<br>Percentile) | Remove sweetened food from eating habits (If<br>consuming is too much decrase to 1 portion a day) |

| 73 | 1 | SS | SG1_03_EAT | Prevention<br>Plus | Male &<br>Female | 2-18 years<br>$(85 \le BMI$<br>Percentile $\le 94$<br>with health<br>risk), 2-5 years<br>( BMI<br>Percentile $\ge$<br>95), 6-11 years<br>(95 $\le BMI$<br>Percentile), 12-<br>18 years (95 $\le$<br>BMI<br>Percentile) | Eat at dinner table at home 5,6 times a week             |
|----|---|----|------------|--------------------|------------------|--|--|
| 74 | 1 | SS | SG1_04_EAT | Prevention<br>Plus | Male &<br>Female | 2-18 years<br>$(85 \le BMI$<br>Percentile $\le 94$<br>with health<br>risk), 2-5 years<br>( BMI<br>Percentile $\ge$<br>95), 6-11 years<br>(95 $\le BMI$<br>Percentile), 12-<br>18 years (95 $\le$<br>BMI<br>Percentile) | Eat healthy breakfast every day                          |
| 75 | 1 | SS | SG1_05_EAT | Prevention<br>Plus | Male &<br>Female | 2-18 years<br>( $85 \le BMI$<br>Percentile $\le 94$  | Encourage child/adolescent to regulate his/her own meals |

|           |   |    |                              |                    |                  | with health<br>risk), 2-5 years<br>( BMI<br>Percentile $\geq$<br>95), 6-11 years<br>(95 $\leq$ BMI<br>Percentile), 12-<br>18 years (95 $\leq$<br>BMI<br>Percentile)   |  |
|-----------|---|----|------------------------------|--------------------|------------------|---|--|
| 76        | 1 | SS | SG1_06_PHY                   | Prevention<br>Plus | Male &<br>Female | 2-18 years<br>( $85 \le BMI$<br>Percentile $\le 94$<br>with health<br>risk)   | Reduce tv/screen activities to less than 2 hours a day<br>Remove tv from room for children younger than 2<br>years |
| 77        | 1 | SS | SG1_07_PHY                   | Prevention<br>Plus | Male &<br>Female | 2-18 years<br>$(85 \le BMI$<br>Percentile $\le 94$<br>with health<br>risk), 2-5<br>years (BMI<br>Percentile $\ge$<br>95), 6-11 years<br>(95 $\le BMI$<br>Percentile), 12-<br>18 years (95 $\le$<br>BMI<br>Percentile) | Be active more than 1 hour a day   |
| <b>78</b> | 2 | SS | SG2 <sup>(***)</sup> _01_EAT | SVM                |                  | All age groups  | Consume foods with lower energy (have a planned  |

|    |   |    |            |     | carrying out<br>Stage 0 or<br>Stage 1<br>suggestions<br>and do not<br>make any<br>improvements<br>can be<br>assigned this<br>suggestion.                   | diet which has equal nutrition values)                 |
|----|---|----|------------|-----|--|--|
| 79 | 2 | SS | SG2_02_EAT | SVM | All age groups<br>carrying out<br>Stage 0 or<br>Stage 1<br>suggestions<br>and do not<br>make any<br>improvements<br>can be<br>assigned this<br>suggestion. | Have low calorie 3 meals and 1 or 2 snacks a day       |
| 80 | 2 | SS | SG2_03_PHY | SVM | All age groups<br>carrying out<br>Stage 0 or<br>Stage 1<br>suggestions<br>and do not<br>make any<br>improvements   | Reduce tv/screen activities to less than 1 hours a day |

|    |   |    |  |     | can be<br>assigned this<br>suggestion.   |  |
|----|---|----|--|-----|--|--|
| 81 | 2 | SS | SG2_04_PHY                                 | SVM | All age groups<br>carrying out<br>Stage 0 or<br>Stage 1<br>suggestions<br>and do not<br>make any<br>improvements<br>can be<br>assigned this<br>suggestion. | Be active 60 minutes a day (planned and controlled activity) |
| 82 | 3 | SS | SG3 <sup>(</sup> **** <sup>)</sup> _01_EAT | CMI | All age groups<br>carrying out<br>Stage 2<br>suggestions<br>and do not<br>make any<br>improvements<br>can be<br>assigned this<br>suggestion.               | Go to your doctor and dietician again                        |
| 83 | 3 | SS | SG3_02_EAT                                 | CMI | All age groups<br>carrying out<br>Stage 2<br>suggestions<br>and do not   | Go to inspection minimum every 8-12 weeks                    |

|    |   |    |   |   | make any<br>improvements<br>can be<br>assigned this<br>suggestion.   |   |
|----|---|----|---|---|--|---|
| 84 | 3 | SS | SG3_03_PHY                                | CMI                                     | All age groups<br>carrying out<br>Stage 2<br>suggestions<br>and do not<br>make any<br>improvements<br>can be<br>assigned this<br>suggestion. | Be active at least 60 minutes a day   |
| 85 | 0 | SS | SG0_01_GEN <sup>(j)</sup>                 | -                                       | All age groups<br>BMI Percentile<br>< 5  | There is a risk of malnutrition. You must consult to your health expert as soon as possible.  |
| 86 | 0 | SS | SG0_02_GEN                                | -                                       | All age groups<br>BMI Percentile<br>> 95   | You have obesity. You must consult to your health expert as soon as possible.   |
| 87 | 0 | SS | SG0_03_GEN                                | -                                       | 2-18 years<br>( $85 \le BMI$<br>Percentile $\le 94$ )  | You are overweight!!. If you don't take precautions,<br>you can progress to obesity !! You should go a<br>specialist and dietician to prevent obesity!! |
|    |   |    | feedbacks and sugge<br>(**) Stage 1 (SG1) | estions.<br>is the stage for Prevention | n Plus (treatment  | g(prevention).This category contains development<br>t stage) suggestions.   |

(\*\*\*) Stage 2 (SG2) SVM(Structured Weight Management)( treatment stage) suggestions.

(\*\*\*\*) Stage 3 (SG3) CMI(Comprehensive Multidisciplinary Intervention)( treatment stage) suggestions.

(a) Denotes the development suggestions for pediatric patients.

(b) Denotes the nutritional intake amount suggestions for pediatric patients.

(c) The suggestion is applicable for only female pediatric patients.

(d) The suggestion is applicable for only male pediatric patients.

(e) Denotes the suggestions for mothers.

(f) Denotes the general nutritional suggestions for pediatric patients.

(g) First/second relatives medical history (type 2 diabetes, obesity, hypertension etc.) can impose a health risk on the child, that can increase the risk of obesity.

(h) Denotes the physical suggestions for pediatric patients.

(j) General suggestions for risky conditions of pediatric patients, that do not belong to any treatment stages.

(i) Portion for protein is the amount of protein that should be consumed by the child at that age.

(ii) Protein is denoted by the group of food in table 1.

(iii) Portion of diary is the amount of diary that should be consumed by the child ad that age.

(iv) Diary is denoted by the group of food in table 2.

(v) Grains are food that are made from wheat, rice, oats, barley etc. (i.e bread, pasta, oatmeal etc.)

| # | Rule Code         | Related         | SQWRL Rule   |
|---|-------------------|-----------------|--|
|   |                   | Suggestion Code |  |
| 1 | 0_2_Age_Dev_SG_1  | SG0_01_DEV      | Patient(?p) ^ hasDecimalAge(?p, ?a) ^ hasBMIPercentile(?p, ?bp) ^<br>swrlb:greaterThanOrEqual(?a, 0) ^ swrlb:lessThanOrEqual(?a, 2) ^  |
| 2 | 0_2_Age_Dev_SG_2  | SG0_02_DEV      | swrlb:equal(?bp, 1) -> hasDevelopmentFeedback(?p, SG0_01_DEV)Patient(?p) ^ hasDecimalAge(?p, ?a) ^ swrlb:greaterThanOrEqual(?a, 0) ^swrlb:lessThanOrEqual(?a, 2) ^ hasBMIPercentile(?p, ?bp) ^swrlb:greaterThan(?bp, 1) ^ swrlb:lessThanOrEqual(?bp, 5) ->hasDevelopmentFeedback(?p, SG0_02_DEV) |
| 3 | 0_2_Age_Dev_SG_3  | SG0_03_DEV      | Patient(?p) ^ hasDecimalAge(?p, ?a) ^ hasBMIPercentile(?p, ?bp) ^<br>swrlb:greaterThanOrEqual(?a, 0) ^ swrlb:lessThanOrEqual(?a, 2) ^<br>swrlb:greaterThan(?bp, 5) ^ swrlb:lessThanOrEqual(?bp, 15) -><br>hasDevelopmentFeedback(?p, SG0_03_DEV)   |
| 4 | 0_2_Age_Dev_SG_4  | SG0_04_DEV      | Patient(?p) ^ hasDecimalAge(?p, ?a) ^ hasBMIPercentile(?p, ?bp) ^<br>swrlb:greaterThanOrEqual(?a, 0) ^ swrlb:lessThanOrEqual(?a, 2) ^<br>swrlb:greaterThan(?bp, 16) ^ swrlb:lessThanOrEqual(?bp, 84) -><br>hasDevelopmentFeedback(?p, SG0_04_DEV)  |
| 5 | 2_18_Age_Dev_SG_5 | SG0_05_DEV      | Patient(?p) ^ hasDecimalAge(?p, ?a) ^ hasBMIPercentile(?p, ?bp) ^<br>swrlb:greaterThanOrEqual(?a, 2) ^ swrlb:lessThanOrEqual(?a, 18) ^<br>swrlb:greaterThan(?bp, 16) ^ swrlb:lessThanOrEqual(?bp, 84) -><br>hasDevelopmentFeedback(?p, SG0_06_DEV)   |
| 6 | 0_2_Age_Dev_SG_6  | SG0_06_DEV      | Patient(?p) ^ hasDecimalAge(?p, ?a) ^ hasBMIPercentile(?p, ?bp) ^<br>swrlb:greaterThanOrEqual(?a, 0) ^ swrlb:lessThanOrEqual(?a, 2) ^<br>swrlb:greaterThan(?bp, 85) ^ swrlb:lessThanOrEqual(?bp, 100) -><br>hasDevelopmentFeedback(?p, SG0_05_DEV)   |
| 7 | 2_11_Age_Dev_SG_2 | SG0_02_DEV      | swrlb:lessThanOrEqual(?a, 11) ^ swrlb:greaterThanOrEqual(?a, 2) ^ Patient(?p) ^ swrlb:lessThan(?bmip, 5) ^ hasDecimalAge(?p, ?a) ^   |

## Appendix B: SQWRL Rules in OTO

| I I | 1                          | 1               |  |
|-----|----------------------------|-----------------|--|
|     |                            |                 | hasBMIPercentile(?p, ?bmip) -> hasDevelopmentFeedback(?p,              |
|     |                            |                 | SG0_02_DEV)  |
| 8   | 0_1_Month_Girl_BMI_Between | SG0_07_INT_F    | Patient(?p) ^ hasGender(?p, Girl) ^ hasDecimalAge(?p, ?a) ^            |
|     | 5_94                       |                 | hasBMIPercentile(?p, ?bp) ^ swrlb:greaterThanOrEqual(?a, 0) ^          |
|     |                            |                 | swrlb:lessThanOrEqual(?a, 0.083) ^ swrlb:greaterThanOrEqual(?bp, 15) ^ |
|     |                            |                 | swrlb:lessThanOrEqual(?bp, 84) -> hasIntakeSuggestion(?p,              |
|     |                            |                 |  |
| 0   |                            |                 | SG0_07_INT_F)  |
| 9   | 0_1_Month_Boy_BMI_Between  | SG0_07_INT_M    | Patient(?p) ^ hasGender(?p, Boy) ^ hasDecimalAge(?p, ?a) ^             |
|     | _5_94                      |                 | hasBMIPercentile(?p, ?bp) ^ swrlb:greaterThanOrEqual(?a, 0) ^          |
|     |                            |                 | swrlb:lessThanOrEqual(?a, 0.083) ^ swrlb:greaterThanOrEqual(?bp, 15) ^ |
|     |                            |                 | swrlb:lessThanOrEqual(?bp, 84) -> hasIntakeSuggestion(?p,              |
|     |                            |                 | SG0_07_INT_M)  |
| 10  | 1_2_Month_Girl_BMI_Between | SG0_08_INT_F    | Patient(?p) ^ hasGender(?p, Girl) ^ hasDecimalAge(?p, ?a) ^            |
|     | _5_94                      |                 | hasBMIPercentile(?p, ?bp) ^ swrlb:greaterThan(?a, 0.083) ^             |
|     |                            |                 | swrlb:lessThanOrEqual(?a, 0.17) ^ swrlb:greaterThanOrEqual(?bp, 15) ^  |
|     |                            |                 | swrlb:lessThanOrEqual(?bp, 84) -> hasIntakeSuggestion(?p,              |
|     |                            |                 | SG0 08 INT F)  |
| 11  | 1_2_Month_Boy_BMI_Between  | SG0_08_INT_M    | Patient(?p) ^ hasGender(?p, Boy) ^ hasDecimalAge(?p, ?a) ^             |
| ••• | 5 94                       | 500_00_00101_00 | hasBMIPercentile(?p, ?bp) ^ swrlb:greaterThan(?a, 0.083) ^             |
|     |                            |                 | swrlb:lessThanOrEqual(?a, 0.17) ^ swrlb:greaterThanOrEqual(?bp, 15) ^  |
|     |                            |                 |  |
|     |                            |                 | swrlb:lessThanOrEqual(?bp, 84) -> hasIntakeSuggestion(?p,              |
| 10  |                            |                 | $SG0_08\_INT_M)$   |
| 12  | 2_3_Month_Girl_BMI_Between | SG0_09_INT_F    | Patient(?p) ^ hasGender(?p, Girl) ^ hasDecimalAge(?p, ?a) ^            |
|     | _5_94                      |                 | hasBMIPercentile(?p, ?bp) ^ swrlb:greaterThan(?a, 0.17) ^              |
|     |                            |                 | swrlb:lessThanOrEqual(?a, 0.25) ^ swrlb:greaterThanOrEqual(?bp, 15) ^  |
|     |                            |                 | swrlb:lessThanOrEqual(?bp, 84) -> hasIntakeSuggestion(?p,              |
|     |                            |                 | SG0_09_INT_F)  |
| 13  | 2_3_Month_Boy_BMI_Between  | SG0_09_INT_M    | Patient(?p) ^ hasGender(?p, Boy) ^ hasDecimalAge(?p, ?a) ^             |
|     | _5_94                      |                 | hasBMIPercentile(?p, ?bp) ^ swrlb:greaterThan(?a, 0.17) ^              |

|    |                            |              | swrlb:lessThanOrEqual(?a, 0.25) ^ swrlb:greaterThanOrEqual(?bp, 15) ^   |
|----|----------------------------|--------------|---|
|    |                            |              | swrlb:lessThanOrEqual(?bp, 84) -> hasIntakeSuggestion(?p,   |
|    |                            |              | SG0_09_INT_M)   |
| 14 | 3_4_Month_Girl_BMI_Between | SG0_10_INT_F | Patient(?p) ^ hasGender(?p, Girl) ^ hasDecimalAge(?p, ?a) ^   |
|    | _5_94                      |              | hasBMIPercentile(?p, ?bp) ^ swrlb:greaterThan(?a, 0.25) ^   |
|    |                            |              | swrlb:lessThanOrEqual(?a, 0.34) ^ swrlb:greaterThanOrEqual(?bp, 15) ^   |
|    |                            |              | swrlb:lessThanOrEqual(?bp, 84) -> hasIntakeSuggestion(?p,   |
|    |                            |              | SG0_10_INT_F)   |
| 15 | 3_4_Month_Boy_BMI_Between  | SG0_10_INT_M | Patient(?p) ^ hasGender(?p, Boy) ^ hasDecimalAge(?p, ?a) ^  |
|    | _5_94                      |              | hasBMIPercentile(?p, ?bp) ^ swrlb:greaterThan(?a, 0.25) ^   |
|    |                            |              | swrlb:lessThanOrEqual(?a, 0.34) ^ swrlb:greaterThanOrEqual(?bp, 15) ^   |
|    |                            |              | swrlb:lessThanOrEqual(?bp, 84) -> hasIntakeSuggestion(?p,   |
|    |                            |              | SG0_10_INT_M)   |
| 16 | 4_5_Month_Girl_BMI_Between | SG0_11_INT_F | Patient(?p) ^ hasGender(?p, Girl) ^ hasDecimalAge(?p, ?a) ^   |
|    | _5_94                      |              | hasBMIPercentile(?p, ?bp) ^ swrlb:greaterThan(?a, 0.34) ^   |
|    |                            |              | swrlb:lessThanOrEqual(?a, 0.42) ^ swrlb:greaterThanOrEqual(?bp, 15) ^   |
|    |                            |              | swrlb:lessThanOrEqual(?bp, 84) -> hasIntakeSuggestion(?p,   |
| 17 | 4.5 Month Doy DMI Detween  | CCO 11 INT M | $\frac{\text{SGO}_{11}\text{INT}_{F}}{\text{Potient}(2\pi) \land \text{has}Can der(2\pi, \text{Part)} \land \text{has}Dacimal \land ac(2\pi, 2\pi) \land$ |
| 1/ | 4_5_Month_Boy_BMI_Between  | SG0_11_INT_M | Patient(?p) ^ hasGender(?p, Boy) ^ hasDecimalAge(?p, ?a) ^  |
|    | _5_94                      |              | hasBMIPercentile(?p, ?bp) ^ swrlb:greaterThan(?a, 0.34) ^<br>swrlb:lessThanOrEqual(?a, 0.42) ^ swrlb:greaterThanOrEqual(?bp,15) ^                         |
|    |                            |              | swrlb:lessThanOrEqual(?bp, 84) -> hasIntakeSuggestion(?p,   |
|    |                            |              | SG0_11_INT_M)   |
| 18 | 5_6_Month_Girl_BMI_Between | SG0 12 INT F | Patient(?p) ^ hasGender(?p, Girl) ^ hasDecimalAge(?p, ?a) ^   |
|    | 5 94                       | ~~~I         | hasBMIPercentile(?p, ?bp) ^ swrlb:greaterThan(?a, 0.42) ^   |
|    |                            |              | swrlb:lessThanOrEqual(?a, 0.50) ^ swrlb:greaterThanOrEqual(?bp, 15) ^   |
|    |                            |              | swrlb:lessThanOrEqual(?bp, 84) -> hasIntakeSuggestion(?p,   |
|    |                            |              | SG0_12_INT_F)   |
| 19 | 5_6_Month_Boy_BMI_Between  | SG0_12_INT_M | Patient(?p) ^ hasGender(?p, Boy) ^ hasDecimalAge(?p, ?a) ^  |

|    | _5_94                               |              | hasBMIPercentile(?p, ?bp) ^ swrlb:greaterThan(?a, 0.42) ^<br>swrlb:lessThanOrEqual(?a, 0.50) ^ swrlb:greaterThanOrEqual(?bp,15) ^<br>swrlb:lessThanOrEqual(?bp, 84) -> hasIntakeSuggestion(?p,<br>SG0_12_INT_M)   |
|----|-------------------------------------|--------------|---|
| 20 | 6_7_Month_Girl_BMI_Between<br>_5_94 | SG0_13_INT_F | Patient(?p) ^ hasGender(?p, Girl) ^ hasDecimalAge(?p, ?a) ^<br>hasBMIPercentile(?p, ?bp) ^ swrlb:greaterThan(?a, 0.50) ^<br>swrlb:lessThanOrEqual(?a, 0.58) ^ swrlb:greaterThanOrEqual(?bp, 15) ^<br>swrlb:lessThanOrEqual(?bp, 84) -> hasIntakeSuggestion(?p,<br>SG0_13_INT_F) |
| 21 | 6_7_Month_Boy_BMI_Between<br>_5_94  | SG0_13_INT_M | Patient(?p) ^ hasGender(?p, Boy) ^ hasDecimalAge(?p, ?a) ^<br>hasBMIPercentile(?p, ?bp) ^ swrlb:greaterThan(?a, 0.50) ^<br>swrlb:lessThanOrEqual(?a, 0.58) ^ swrlb:greaterThanOrEqual(?bp, 15) ^<br>swrlb:lessThanOrEqual(?bp, 84) -> hasIntakeSuggestion(?p,<br>SG0_13_INT_M)  |
| 22 | 7_8_Month_Girl_BMI_Between<br>_5_94 | SG0_14_INT_F | Patient(?p) ^ hasGender(?p, Girl) ^ hasDecimalAge(?p, ?a) ^<br>hasBMIPercentile(?p, ?bp) ^ swrlb:greaterThan(?a, 0.58) ^<br>swrlb:lessThanOrEqual(?a, 0.67) ^ swrlb:greaterThanOrEqual(?bp,15) ^<br>swrlb:lessThanOrEqual(?bp, 84) -> hasIntakeSuggestion(?p,<br>SG0_14_INT_F)  |
| 23 | 7_8_Month_Boy_BMI_Between<br>_5_94  | SG0_14_INT_M | Patient(?p) ^ hasGender(?p, Boy) ^ hasDecimalAge(?p, ?a) ^<br>hasBMIPercentile(?p, ?bp) ^ swrlb:greaterThan(?a, 0.58) ^<br>swrlb:lessThanOrEqual(?a, 0.67) ^ swrlb:greaterThanOrEqual(?bp,15) ^<br>swrlb:lessThanOrEqual(?bp, 84) -> hasIntakeSuggestion(?p,<br>SG0_14_INT_M)   |
| 24 | 8_9_Month_Girl_BMI_Between<br>_5_94 | SG0_15_INT_F | Patient(?p) ^ hasGender(?p, Girl) ^ hasDecimalAge(?p, ?a) ^<br>hasBMIPercentile(?p, ?bp) ^ swrlb:greaterThan(?a, 0.67) ^<br>swrlb:lessThanOrEqual(?a, 0.75) ^ swrlb:greaterThanOrEqual(?bp, 15) ^<br>swrlb:lessThanOrEqual(?bp, 84) -> hasIntakeSuggestion(?p,<br>SG0_15_INT_F) |

| 25 | 8_9_Month_Boy_BMI_Between<br>_5_94    |              | Patient(?p) ^ hasGender(?p, Boy) ^ hasDecimalAge(?p, ?a) ^<br>hasBMIPercentile(?p, ?bp) ^ swrlb:greaterThan(?a, 0.67) ^<br>swrlb:lessThanOrEqual(?a, 0.75) ^ swrlb:greaterThanOrEqual(?bp,15) ^<br>swrlb:lessThanOrEqual(?bp, 84) -> hasIntakeSuggestion(?p,<br>SG0_15_INT_M)   |
|----|---------------------------------------|--------------|---|
| 26 | 9_10_Month_Girl_BMI_Betwee<br>n_5_94  | SG0_16_INT_F | Patient(?p) ^ hasGender(?p, Girl) ^ hasDecimalAge(?p, ?a) ^<br>hasBMIPercentile(?p, ?bp) ^ swrlb:greaterThan(?a, 0.75) ^<br>swrlb:lessThanOrEqual(?a, 0.83) ^ swrlb:greaterThanOrEqual(?bp, 15) ^<br>swrlb:lessThanOrEqual(?bp, 84) -> hasIntakeSuggestion(?p,<br>SG0_16_INT_F) |
| 27 | 9_10_Month_Boy_BMI_Betwee<br>n_5_94   | SG0_16_INT_M | Patient(?p) ^ hasGender(?p, Boy) ^ hasDecimalAge(?p, ?a) ^<br>hasBMIPercentile(?p, ?bp) ^ swrlb:greaterThan(?a, 0.75) ^<br>swrlb:lessThanOrEqual(?a, 0.83) ^ swrlb:greaterThanOrEqual(?bp, 15) ^<br>swrlb:lessThanOrEqual(?bp, 84) -> hasIntakeSuggestion(?p,<br>SG0_16_INT_M)  |
| 28 | 10_11_Month_Girl_BMI_Betwe<br>en_5_94 | SG0_17_INT_F | Patient(?p) ^ hasGender(?p, Girl) ^ hasDecimalAge(?p, ?a) ^<br>hasBMIPercentile(?p, ?bp) ^ swrlb:greaterThan(?a, 0.83) ^<br>swrlb:lessThanOrEqual(?a, 0.92) ^ swrlb:greaterThanOrEqual(?bp, 15) ^<br>swrlb:lessThanOrEqual(?bp, 84) -> hasIntakeSuggestion(?p,<br>SG0_17_INT_F) |
| 29 | 10_11_Month_Boy_BMI_Betwe<br>en_5_94  | SG0_17_INT_M | Patient(?p) ^ hasGender(?p, Boy) ^ hasDecimalAge(?p, ?a) ^<br>hasBMIPercentile(?p, ?bp) ^ swrlb:greaterThan(?a, 0.83) ^<br>swrlb:lessThanOrEqual(?a, 0.92) ^ swrlb:greaterThanOrEqual(?bp, 15) ^<br>swrlb:lessThanOrEqual(?bp, 84) -> hasIntakeSuggestion(?p,<br>SG0_17_INT_M)  |
| 30 | 11_12_Month_Girl_BMI_Betwe<br>en_5_94 | SG0_18_INT_F | Patient(?p) ^ hasGender(?p, Girl) ^ hasDecimalAge(?p, ?a) ^<br>hasBMIPercentile(?p, ?bp) ^ swrlb:greaterThan(?a, 0.92) ^<br>swrlb:lessThanOrEqual(?a, 1) ^ swrlb:greaterThanOrEqual(?bp, 15) ^<br>swrlb:lessThanOrEqual(?bp, 84) -> hasIntakeSuggestion(?p,                     |

|    |                                      |              | SG0 18 INT F)   |
|----|--------------------------------------|--------------|---|
| 31 | 11_12_Month_Boy_BMI_Betwe<br>en_5_94 | SG0_18_INT_M | Patient(?p) ^ hasGender(?p, Boy) ^ hasDecimalAge(?p, ?a) ^<br>hasBMIPercentile(?p, ?bp) ^ swrlb:greaterThan(?a, 0.92) ^<br>swrlb:lessThanOrEqual(?a, 1) ^ swrlb:greaterThanOrEqual(?bp, 15) ^<br>swrlb:lessThanOrEqual(?bp, 84) -> hasIntakeSuggestion(?p,<br>SG0_18_INT_M) |
| 32 | 1_2_Years_Girl_BMI_Between_<br>5_94  | SG0_19_INT_F | Patient(?p) ^ hasGender(?p, Girl) ^ hasDecimalAge(?p, ?a) ^<br>hasBMIPercentile(?p, ?bp) ^ swrlb:greaterThan(?a, 1) ^<br>swrlb:lessThanOrEqual(?a, 2) ^ swrlb:greaterThanOrEqual(?bp, 15) ^<br>swrlb:lessThanOrEqual(?bp, 84) -> hasIntakeSuggestion(?p,<br>SG0_19_INT_F)   |
| 33 | 1_2_Years_Boy_BMI_Between<br>_5_94   | SG0_19_INT_M | Patient(?p) ^ hasGender(?p, Boy) ^ hasDecimalAge(?p, ?a) ^<br>hasBMIPercentile(?p, ?bp) ^ swrlb:greaterThan(?a, 1) ^<br>swrlb:lessThanOrEqual(?a, 2) ^ swrlb:greaterThanOrEqual(?bp, 15) ^<br>swrlb:lessThanOrEqual(?bp, 84) -> hasIntakeSuggestion(?p,<br>SG0_19_INT_M)    |
| 34 | 2_3_Years_Girl_BMI_Between_<br>5_94  | SG0_20_INT_F | Patient(?p) ^ hasGender(?p, Girl) ^ hasDecimalAge(?p, ?a) ^<br>hasBMIPercentile(?p, ?bp) ^ swrlb:greaterThan(?a, 2) ^<br>swrlb:lessThanOrEqual(?a, 3) ^ swrlb:greaterThanOrEqual(?bp, 15) ^<br>swrlb:lessThanOrEqual(?bp, 84) -> hasIntakeSuggestion(?p,<br>SG0_20_INT_F)   |
| 35 | 2_3_Years_Boy_BMI_Between<br>_5_94   | SG0_20_INT_M | Patient(?p) ^ hasGender(?p, Boy) ^ hasDecimalAge(?p, ?a) ^<br>hasBMIPercentile(?p, ?bp) ^ swrlb:greaterThan(?a, 2) ^<br>swrlb:lessThanOrEqual(?a, 3) ^ swrlb:greaterThanOrEqual(?bp, 15) ^<br>swrlb:lessThanOrEqual(?bp, 84) -> hasIntakeSuggestion(?p,<br>SG0_20_INT_M)    |
| 36 | 3_6_Years_Girl_BMI_Between_<br>5_94  | SG0_21_INT_F | Patient(?p) ^ hasGender(?p, Girl) ^ hasDecimalAge(?p, ?a) ^ hasBMIPercentile(?p, ?bp) ^ swrlb:greaterThan(?a, 3) ^ swrlb:lessThanOrEqual(?a, 6) ^ swrlb:greaterThanOrEqual(?bp, 15) ^   |

|    | 1                           | 1            |   |
|----|-----------------------------|--------------|---|
|    |                             |              | swrlb:lessThanOrEqual(?bp, 84) -> hasIntakeSuggestion(?p,               |
|    |                             |              | SG0_21_INT_F)   |
| 37 | 3_6_Years_Boy_BMI_Between   | SG0_21_INT_M | Patient(?p) ^ hasGender(?p, Boy) ^ hasDecimalAge(?p, ?a) ^              |
|    | _5_94                       |              | hasBMIPercentile(?p, ?bp) ^ swrlb:greaterThan(?a, 3) ^                  |
|    |                             |              | swrlb:lessThanOrEqual(?a, 6) ^ swrlb:greaterThanOrEqual(?bp, 15) ^      |
|    |                             |              | swrlb:lessThanOrEqual(?bp, 84) -> hasIntakeSuggestion(?p,               |
|    |                             |              | SG0_21_INT_M)   |
| 38 | 6_8_Years_Girl_BMI_Between_ | SG0_22_INT_F | Patient(?p) ^ hasGender(?p, Girl) ^ hasDecimalAge(?p, ?a) ^             |
|    | 5_94                        |              | hasBMIPercentile(?p, ?bp) ^ swrlb:greaterThan(?a, 6) ^                  |
|    |                             |              | swrlb:lessThanOrEqual(?a, 8) ^ swrlb:greaterThanOrEqual(?bp, 15) ^      |
|    |                             |              | swrlb:lessThanOrEqual(?bp, 84) -> hasIntakeSuggestion(?p,               |
|    |                             |              | SG0_22_INT_F)   |
| 39 | 6_8_Years_Boy_BMI_Between   | SG0_22_INT_M | Patient(?p) ^ hasGender(?p, Boy) ^ hasDecimalAge(?p, ?a) ^              |
|    | _5_94                       |              | hasBMIPercentile(?p, ?bp) ^ swrlb:greaterThan(?a, 6) ^                  |
|    |                             |              | swrlb:lessThanOrEqual(?a, 8) ^ swrlb:greaterThanOrEqual(?bp, 15) ^      |
|    |                             |              | swrlb:lessThanOrEqual(?bp, 84) -> hasIntakeSuggestion(?p,               |
|    |                             |              | SG0_22_INT_M)   |
| 40 | 8_10_Years_Girl_BMI_Between | SG0_23_INT_F | Patient(?p) ^ hasGender(?p, Girl) ^ hasDecimalAge(?p, ?a) ^             |
|    | _5_94                       |              | hasBMIPercentile(?p, ?bp) ^ swrlb:greaterThan(?a, 8) ^                  |
|    |                             |              | swrlb:lessThanOrEqual(?a, 10) ^ swrlb:greaterThanOrEqual(?bp, 15) ^     |
|    |                             |              | swrlb:lessThanOrEqual(?bp, 84) -> hasIntakeSuggestion(?p,               |
|    |                             |              | SG0_23_INT_F)   |
| 41 | 8_10_Years_Boy_BMI_Betwee   | SG0_23_INT_M | Patient(?p) ^ hasGender(?p, Boy) ^ hasDecimalAge(?p, ?a) ^              |
|    | n_5_94                      |              | hasBMIPercentile(?p, ?bp) ^ swrlb:greaterThan(?a, 8) ^                  |
|    |                             |              | swrlb:lessThanOrEqual(?a, 10) ^ swrlb:greaterThanOrEqual(?bp, 15) ^     |
|    |                             |              | <pre>swrlb:lessThanOrEqual(?bp, 84) -&gt; hasIntakeSuggestion(?p,</pre> |
|    |                             |              | SG0_23_INT_M)   |
| 42 | 10_13_Years_Girl_BMI_Betwee | SG0_24_INT_F | Patient(?p) ^ hasGender(?p, Girl) ^ hasDecimalAge(?p, ?a) ^             |
|    | n_5_94                      |              | hasBMIPercentile(?p, ?bp) ^ swrlb:greaterThan(?a, 10) ^                 |

|    |                                       |   | <pre>swrlb:lessThanOrEqual(?a, 13) ^ swrlb:greaterThanOrEqual(?bp, 15) ^ swrlb:lessThanOrEqual(?bp, 84) -&gt; hasIntakeSuggestion(?p, SG0_24_INT_F)</pre>   |
|----|---------------------------------------|---|---|
| 43 | 10_13_Years_Boy_BMI_Betwe<br>en_5_94  | SG0_24_INT_M  | Patient(?p) ^ hasGender(?p, Boy) ^ hasDecimalAge(?p, ?a) ^<br>hasBMIPercentile(?p, ?bp) ^ swrlb:greaterThan(?a, 10) ^<br>swrlb:lessThanOrEqual(?a, 13) ^ swrlb:greaterThanOrEqual(?bp, 15) ^<br>swrlb:lessThanOrEqual(?bp, 84) -> hasIntakeSuggestion(?p,<br>SG0_24_INT_M)  |
| 44 | 14_Years_Girl_BMI_Between_5<br>_94    | SG0_25_INT_F  | Patient(?p) ^ hasGender(?p, Girl) ^ hasDecimalAge(?p, ?a) ^<br>hasBMIPercentile(?p, ?bp) ^ swrlb:equal(?a, 14) ^<br>swrlb:greaterThanOrEqual(?bp, 15) ^ swrlb:lessThanOrEqual(?bp, 84) -><br>hasIntakeSuggestion(?p, SG0_25_INT_F)  |
| 45 | 14_Years_Boy_BMI_Between_<br>5_94     | SG0_25_INT_M  | Patient(?p) ^ hasGender(?p, Boy) ^ hasDecimalAge(?p, ?a) ^<br>hasBMIPercentile(?p, ?bp) ^ swrlb:equal(?a, 14) ^<br>swrlb:greaterThanOrEqual(?bp, 15) ^ swrlb:lessThanOrEqual(?bp, 84) -><br>hasIntakeSuggestion(?p, SG0_25_INT_M)   |
| 46 | 14_18_Years_Girl_BMI_Betwee<br>n_5_94 | SG0_26_INT_F  | Patient(?p) ^ hasGender(?p, Girl) ^ hasDecimalAge(?p, ?a) ^<br>hasBMIPercentile(?p, ?bp) ^ swrlb:greaterThan(?a, 14) ^<br>swrlb:lessThanOrEqual(?a, 18) ^ swrlb:greaterThanOrEqual(?bp, 15) ^<br>swrlb:lessThanOrEqual(?bp, 84) -> hasIntakeSuggestion(?p,<br>SG0_26_INT_F) |
| 47 | 14_18_Years_Boy_BMI_Betwe<br>en_5_94  | SG0_26_INT_M  | Patient(?p) ^ hasGender(?p, Boy) ^ hasDecimalAge(?p, ?a) ^<br>hasBMIPercentile(?p, ?bp) ^ swrlb:greaterThan(?a, 14) ^<br>swrlb:lessThanOrEqual(?a, 18) ^ swrlb:greaterThanOrEqual(?bp, 15) ^<br>swrlb:lessThanOrEqual(?bp, 84) -> hasIntakeSuggestion(?p,<br>SG0_26_INT_M)  |
| 48 | 0_1_Years_Mom_Suggestions             | SG0_28_MOM <sup>(f)</sup> ,<br>SG0_29_MOM ,<br>SG0_38_MOM | Patient(?p) ^ hasDecimalAge(?p, ?a) ^ swrlb:greaterThanOrEqual(?a, 0) ^ swrlb:lessThanOrEqual(?a, 1) -> hasMomSuggestion(?p, SG0_28_MOM) ^ hasMomSuggestion(?p, SG0_29_MOM) ^ hasMomSuggestion(?p,  |

|    |                                  |   | SG0 38 MOM)   |
|----|----------------------------------|---|---|
| 49 | 0_6_Month_Mom_Suggestions        | SG0_27_MOM  | Patient(?p) ^ hasDecimalAge(?p, ?a) ^ swrlb:greaterThanOrEqual(?a, 0) ^<br>swrlb:lessThanOrEqual(?a, 0.5) -> hasMomSuggestion(?p,<br>SG0_27_MOM)  |
| 50 | 6_9_Month_Mom_Suggestions        | SG0_30_MOM,<br>SG0_31_MOM,<br>SG0_32_MOM,<br>SG0_33_MOM,<br>SG0_34_MOM,   | Patient(?p) ^ hasDecimalAge(?p, ?a) ^ swrlb:greaterThanOrEqual(?a, 0.5)<br>^ swrlb:lessThanOrEqual(?a, 0.75) -> hasMomSuggestion(?p,<br>SG0_28_MOM) ^ hasMomSuggestion(?p, SG0_29_MOM) ^<br>hasMomSuggestion(?p, SG0_30_MOM) ^ hasMomSuggestion(?p,<br>SG0_31_MOM) ^ hasMomSuggestion(?p, SG0_32_MOM) ^   |
|    |                                  | SG0_35_MOM,<br>SG0_36_MOM   | hasMomSuggestion(?p, SG0_33_MOM) ^ hasMomSuggestion(?p, SG0_34_MOM)   |
| 51 | 6_12_Month_Mom_Suggestions       | SG0_37_MOM  | Patient(?p) ^ hasDecimalAge(?p, ?a) ^ swrlb:greaterThanOrEqual(?a, 0.5)<br>^ swrlb:lessThanOrEqual(?a, 1) -> hasMomSuggestion(?p,<br>SG0_37_MOM)  |
| 52 | 0_2_Age_Mom_Suggestions          | SG0_39_MOM,<br>SG0_40_MOM   | Patient(?p) ^ hasDecimalAge(?p, ?a) ^ swrlb:greaterThanOrEqual(?a, 0) ^ swrlb:lessThanOrEqual(?a, 2) -> hasMomSuggestion(?p, SG0_39_MOM) ^ hasMomSuggestion(?p, SG0_40_MOM)   |
| 53 | 0_2_Age_Eat_Phy_SG_0             | SG0_35_EAT,<br>SG0_36_EAT,<br>SG0_37_EAT,<br>SG0_38_EAT,<br>SG0_39_EAT,<br>SG0_40_EAT,<br>SG0_41_EAT,<br>SG0_42_EAT,<br>SG0_43_PHY,<br>SG0_44_PHY | Patient(?p) ^ hasDecimalAge(?p, ?a) ^ swrlb:lessThanOrEqual(?a, 2) ^<br>swrlb:greaterThanOrEqual(?a, 0) ^ hasBMIPercentile(?p, ?wp) ^<br>swrlb:lessThan(?wp, 95)-> hasSuggestion(?p, SG0_35_EAT) ^<br>hasSuggestion(?p, SG0_36_EAT) ^ hasSuggestion(?p, SG0_37_EAT) ^<br>hasSuggestion(?p, SG0_38_EAT) ^ hasSuggestion(?p, SG0_39_EAT) ^<br>hasSuggestion(?p, SG0_40_EAT) ^ hasSuggestion(?p, SG0_41_EAT) ^<br>hasSuggestion(?p, SG0_42_EAT) ^ hasSuggestion(?p, SG0_43_PHY) ^<br>hasSuggestion(?p, SG0_44_PHY) |
| 54 | 2_18_Age_SG_NoHealthRisk_S<br>G0 | SG0_35_EAT,<br>SG0_36_EAT,  | Patient(?p) ^ hasDecimalAge(?p, ?a) ^ swrlb:greaterThanOrEqual(?a, 2) ^ swrlb:lessThanOrEqual(?a, 18) ^ hasBMIPercentile(?p, ?bmip) ^   |

|    |                            | SG0_37_EAT, | <pre>swrlb:greaterThanOrEqual(?bmip, 5) ^ swrlb:lessThanOrEqual(?bmip, 94)</pre> |
|----|----------------------------|-------------|--|
|    |                            | SG0_38_EAT, | ^ hasHealthRisk(?p, ?hr) ^ swrlb:equal(?hr, false) ^ -> hasSuggestion(?p,        |
|    |                            | SG0_39_EAT, | SG0_35_EAT) ^ hasSuggestion(?p, SG0_36_EAT) ^ hasSuggestion(?p,                  |
|    |                            | SG0_40_EAT, | SG0_37_EAT) ^ hasSuggestion(?p, SG0_38_EAT) ^ hasSuggestion(?p,                  |
|    |                            | SG0_41_EAT, | SG0_39_EAT) ^ hasSuggestion(?p, SG0_40_EAT) ^ hasSuggestion(?p,                  |
|    |                            | SG0_42_EAT, | SG0_41_EAT) ^ hasSuggestion(?p, SG0_42_EAT) ^ hasSuggestion(?p,                  |
|    |                            | SG0_43_PHY, | SG0_43_PHY) ^ hasSuggestion(?p, SG0_44_PHY)                                      |
|    |                            | SG0_44_PHY  |  |
| 55 | 2_18_Age_SG_HealthRisk_BMI | SG0_35_EAT, | Patient(?p) ^ hasDecimalAge(?p, ?a) ^ swrlb:greaterThanOrEqual(?a, 2) ^          |
|    | _LessThan_85               | SG0_36_EAT, | swrlb:lessThanOrEqual(?a, 18) ^ hasBMIPercentile(?p, ?bmip) ^                    |
|    |                            | SG0_37_EAT, | swrlb:lessThan(?bmip, 85) ^ hasHealthRisk(?p, ?hr) ^ swrlb:equal(?hr,            |
|    |                            | SG0_38_EAT, | true) -> hasSuggestion(?p, SG0_35_EAT) ^ hasSuggestion(?p,                       |
|    |                            | SG0_39_EAT, | SG0_36_EAT) ^ hasSuggestion(?p, SG0_37_EAT) ^ hasSuggestion(?p,                  |
|    |                            | SG0_40_EAT, | SG0_38_EAT) ^ hasSuggestion(?p, SG0_39_EAT) ^ hasSuggestion(?p,                  |
|    |                            | SG0_41_EAT, | SG0_40_EAT) ^ hasSuggestion(?p, SG0_41_EAT) ^ hasSuggestion(?p,                  |
|    |                            | SG0_42_EAT, | SG0_42_EAT) ^ hasSuggestion(?p, SG0_43_PHY) ^ hasSuggestion(?p,                  |
|    |                            | SG0_43_PHY, | SG0_44_PHY)  |
|    |                            | SG0_44_PHY  |  |
| 56 | 2_18_Age_SG_HealthRisk_BMI |             | Patient(?p) ^ hasDecimalAge(?p, ?a) ^ swrlb:greaterThanOrEqual(?a, 2) ^          |
|    | 85_94                      | SG1_02_EAT, | swrlb:lessThanOrEqual(?a, 18) ^ hasBMIPercentile(?p, ?bmip) ^                    |
|    |                            | SG1_03_EAT, | swrlb:greaterThanOrEqual(?bmip, 85) ^ swrlb:lessThanOrEqual(?bmip,               |
|    |                            | SG1_04_EAT, | 94) ^ hasHealthRisk(?p, ?hr) ^ swrlb:equal(?hr, true) -> hasSuggestion(?p,       |
|    |                            | SG1_05_EAT, | SG1_01_EAT) ^ hasSuggestion(?p, SG1_02_EAT) ^ hasSuggestion(?p,                  |
|    |                            | SG1_06_PHY, | SG1_03_EAT) ^ hasSuggestion(?p, SG1_04_EAT) ^ hasSuggestion(?p,                  |
|    |                            | SG1_07_PHY  | SG1_05_EAT) ^ hasSuggestion(?p, SG1_06_PHY) ^ hasSuggestion(?p,                  |
|    |                            |             | SG1_07_PHY)  |
| 57 | 2_5_Age_SG_BMI_GreaterTha  | SG1_01_EAT, | Patient(?p) ^ hasDecimalAge(?p, ?a) ^ swrlb:greaterThanOrEqual(?a, 2) ^          |
|    | n_95                       | SG1_02_EAT, | swrlb:lessThanOrEqual(?a, 5) ^ hasBMIPercentile(?p, ?bmip) ^                     |
|    |                            | SG1_03_EAT, | swrlb:greaterThanOrEqual(?bmip, 95) -> hasSuggestion(?p,                         |
| -  | ÷                          |             |  |

|    |                           | SG1_04_EAT, | SG1_01_EAT) ^ hasSuggestion(?p, SG1_02_EAT) ^ hasSuggestion(?p,          |
|----|---------------------------|-------------|--|
|    |                           | SG1_05_EAT, | SG1_03_EAT) ^ hasSuggestion(?p, SG1_04_EAT) ^ hasSuggestion(?p,          |
|    |                           | SG1_06_PHY, | SG1_05_EAT) ^ hasSuggestion(?p, SG1_06_PHY) ^ hasSuggestion(?p,          |
|    |                           | SG1_07_PHY  | SG1_07_PHY)  |
| 58 | 6_11_Age_SG_BMI_GreaterTh | SG1_01_EAT, | Patient(?p) ^ hasDecimalAge(?p, ?a) ^ swrlb:greaterThanOrEqual(?a, 6) ^  |
|    | an_95                     | SG1_02_EAT, | swrlb:lessThanOrEqual(?a, 11) ^ hasBMIPercentile(?p, ?bmip) ^            |
|    |                           | SG1_03_EAT, | swrlb:greaterThanOrEqual(?bmip, 99) -> hasSuggestion(?p,                 |
|    |                           | SG1_04_EAT, | SG1_01_EAT) ^ hasSuggestion(?p, SG1_02_EAT) ^ hasSuggestion(?p,          |
|    |                           | SG1_05_EAT, | SG1_03_EAT) ^ hasSuggestion(?p, SG1_04_EAT) ^ hasSuggestion(?p,          |
|    |                           | SG1_06_PHY, | SG1_05_EAT) ^ hasSuggestion(?p, SG1_06_PHY) ^ hasSuggestion(?p,          |
|    |                           | SG1_07_PHY  | SG1_07_PHY)  |
| 59 | 12_18_Age_SG_BMI_GreaterT | SG1_01_EAT, | Patient(?p) ^ hasDecimalAge(?p, ?a) ^ swrlb:greaterThanOrEqual(?a, 12) ^ |
|    | han_95                    | SG1_02_EAT, | swrlb:lessThanOrEqual(?a, 18) ^ hasBMIPercentile(?p, ?bmip) ^            |
|    |                           | SG1_03_EAT, | swrlb:greaterThanOrEqual(?bmip, 95) -> hasSuggestion(?p,                 |
|    |                           | SG1_04_EAT, | SG1_01_EAT) ^ hasSuggestion(?p, SG1_02_EAT) ^ hasSuggestion(?p,          |
|    |                           | SG1_05_EAT, | SG1_03_EAT) ^ hasSuggestion(?p, SG1_04_EAT) ^ hasSuggestion(?p,          |
|    |                           | SG1_06_PHY, | SG1_05_EAT) ^ hasSuggestion(?p, SG1_06_PHY) ^ hasSuggestion(?p,          |
|    |                           | SG1_07_PHY  | SG1_07_PHY)  |
| 60 | -                         | SG0_01_GEN  | Patient(?p) ^ hasDecimalAge(?p, ?a) ^ hasBMIPercentile(?p, ?bp) ^        |
|    |                           |             | swrlb:greaterThanOrEqual(?a, 0) ^ swrlb:lessThanOrEqual(?a, 18) ^        |
|    |                           |             | swrlb:lessThan(?bp, 5) -> hasSuggestion(?p, SG0_01_GEN)                  |
| 61 | -                         | SG0_02_GEN  | Patient(?p) ^ hasDecimalAge(?p, ?a) ^ swrlb:lessThanOrEqual(?a, 18) ^    |
|    |                           |             | swrlb:greaterThan(?bp, 95) ^ hasBMIPercentile(?p, ?bp) ^                 |
|    |                           |             | swrlb:greaterThanOrEqual(?a, 0) -> hasSuggestion(?p, SG0_02_GEN)         |
| 62 | -                         | SG0_03_GEN  | Patient(?p) ^ hasDecimalAge(?p, ?a) ^ swrlb:lessThanOrEqual(?a, 94) ^    |
|    |                           |             | swrlb:greaterThan(?bp, 84) ^ hasBMIPercentile(?p, ?bp) ^                 |
|    |                           |             | swrlb:greaterThanOrEqual(?a, 0) -> hasSuggestion(?p, SG0_03_GEN)         |
|    | •                         |             |  |

| # | Pediatric Patient Info      | CeddCozum Result                            | System Result                       |
|---|-----------------------------|---|-------------------------------------|
| 1 | Decimal Age: 0.75(9 months) | Weight Z-Score: 0.59                        | Weight Z-Score: 0.59                |
|   | Gender: Boy                 | Weight Percentile: 72.57                    | Weight Percentile: 72.24            |
|   | Weight: 10 kg               | Height Z-Score: 0.77                        | Height Z-Score: 0.78                |
|   | <i>Height:</i> 75 cm        | Height Percentile: 77.94                    | Height Percentile: 77.94            |
|   | Waist Circumference: 45 cm  | Head Circ. Z-Score: -0.55                   | Waist Circ. Z-Score: 12.15          |
|   | Head Circumference: 48 cm   | Head Circ. Percentile: 29.12                | Waist Circ. Percentile: 99.98       |
|   |                             | <b><i>BMI</i></b> : 17.78 kg/m <sup>2</sup> | Head Circ. Z-Score: -0.55           |
|   |                             | <b>BMI Z-Score:</b> 0.17                    | Head Circ. Percentile: 29.12        |
|   |                             | BMI Percentile: 56.75                       | <b>BMI:</b> 17.78 kg/m <sup>2</sup> |
|   |                             |   | <b>BMI Z-Score:</b> 0.17            |
|   |                             |   | BMI Percentile: 56.75               |
| 2 | Decimal Age: 1              | Weight Z-Score: 3.15                        | Weight Z-Score: 3.15                |
|   | Gender: Boy                 | Weight Percentile: 99.92                    | Weight Percentile: 99.92            |
|   | Weight: 15 kg               | Height Z-Score: 4.06                        | Height Z-Score: 4.06                |
|   | Height: 90 cm               | Height Percentile: 99.98                    | Height Percentile: 99.98            |
|   | Waist Circumference: 50 cm  | Head Circ. Z-Score: 0.62                    | Waist Circ. Z-Score: 9.12           |
|   | Head Circumference: 48 cm   | Head Circ. Percentile: 73.57                | Waist Circ. Percentile: 99.98       |
|   |                             | <b>BMI:</b> 18.52 kg/m <sup>2</sup>         | Head Circ. Z-Score: 0.62            |
|   |                             | <b>BMI Z-Score:</b> 0.81                    | Head Circ. Percentile: 73.24        |
|   |                             | BMI Percentile: 79.10                       | <b>BMI:</b> 18.52 kg/m <sup>2</sup> |
|   |                             |   | <b>BMI Z-Score:</b> 0.81            |
|   |                             |   | BMI Percentile: 79.10               |
| 3 | Decimal Age: 2              | Weight Z-Score: 2.44                        | Weight Z-Score: 2.44                |
|   | Gender: Girl                | Weight Percentile: 99.27                    | Weight Percentile: 99.27            |
|   | Weight: 16 kg               | Height Z-Score: 0.90                        | Height Z-Score: 0.90                |
|   | Height: 90 cm               | Height Percentile: 81.59                    | Height Percentile: 81.59            |

## Appendix C: Calculation Result Comparisons for CeddCozum and System

|   | Waist Circumference: 45 cm   | Head Circ. Z-Score: -4.17                   | Waist Circ. Z-Score: -0.38                     |
|---|------------------------------|---|--|
|   | Head Circumference: 42 cm    | Head Circ. Percentile: 0.02                 | Waist Circ. Percentile: 35.20                  |
|   |                              | <b><i>BMI</i></b> : 19.75 kg/m <sup>2</sup> | Head Circ. Z-Score: -4.17                      |
|   |                              | <b>BMI Z-Score:</b> 2.31                    | Head Circ. Percentile: 0.02                    |
|   |                              | BMI Percentile: 98.96                       | <b><i>BMI</i></b> : 19.75 kg/m <sup>2</sup>    |
|   |                              |   | <b>BMI Z-Score:</b> 2.31                       |
|   |                              |   | BMI Percentile: 98.96                          |
| 4 | Decimal Age: 1.31 (1years 3  | Weight Z-Score: 0.68                        | Weight Z-Score: 0.58                           |
|   | months 21 days)              | Weight Percentile: 75.49                    | Weight Percentile: 71.57                       |
|   | Gender: Boy                  | Height Z-Score: 0.33                        | Height Z-Score: 0.12                           |
|   | Weight: 12 kg                | Height Percentile: 62.93                    | Height Percentile: 54.78                       |
|   | Height: 82 cm                | Head Circ. Z-Score: 1.39                    | Waist Circ. Z-Score: 2.94                      |
|   | Waist Circumference: 55 cm   | Head Circ. Percentile: 91.77                | Waist Circ. Percentile: 99.84                  |
|   | Head Circumference: 50 cm    | <b><i>BMI:</i></b> 17.85 kg/m <sup>2</sup>  | Head Circ. Z-Score: 1.28                       |
|   |                              | <b>BMI Z-Score:</b> 0.61                    | Head Circ. Percentile: 89.97                   |
|   |                              | BMI Percentile: 73.24                       | <b><i>BMI</i></b> : 17.85 kg/m <sup>2</sup>    |
|   |                              |   | <b>BMI Z-Score:</b> 0.62                       |
|   |                              |   | <b>BMI Percentile:</b> 73.24 kg/m <sup>2</sup> |
| 5 | Decimal Age: 0.67 (8 months) | Weight Z-Score: 0.30                        | Weight Z-Score: 0.31                           |
|   | Gender: Girl                 | Weight Percentile: 61.79                    | Weight Percentile: 61.80                       |
|   | Weight: 8.5 kg               | Height Z-Score: -0.60                       | Height Z-Score: -0.62                          |
|   | <i>Height:</i> 68 cm         | Height Percentile: 27.43                    | Height Percentile: 27.45                       |
|   | Waist Circumference: 39 cm   | Head Circ. Z-Score: -3.02                   | Waist Circ. Z-Score: -1.13                     |
|   | Head Circumference: 40 cm    | Head Circ. Percentile: 0.13                 | Waist Circ. Percentile: 12.92                  |
|   |                              | <b><i>BMI:</i></b> 18.38 kg/m <sup>2</sup>  | Head Circ. Z-Score: -3.29                      |
|   |                              | <b>BMI Z-Score:</b> 0.90                    | Head Circ. Percentile: 0.050                   |
|   |                              | BMI Percentile: 81.59                       | <b><i>BMI</i></b> : $18.38 \text{ kg/m}^2$     |
|   |                              |   | <b>BMI Z-Score:</b> 0.90                       |
|   |                              |   | BMI Percentile: 81.59                          |

| 6 | Decimal Age: 0.3 (3 months 18<br>days)<br>Gender: Girl<br>Weight: 6.5 kg<br>Height: 60 cm<br>Waist Circumference: 40 cm<br>Head Circumference: 45 cm | Weight Z-Score: 0.47<br>Weight Percentile: 68.08<br>Height Z-Score: -0.5<br>Height Percentile: 30.85<br>Head Circ. Z-Score: 3.52<br>Head Circ. Percentile: 99.98<br>BMI: 18.02 kg/m <sup>2</sup><br>BMI Z-Score: 1.06<br>BMI Percentile: 85.54  | Weight Z-Score: 0.49<br>Weight Percentile: 68.10<br>Height Z-Score: -0.51<br>Height Percentile: 30.86<br>Waist Circ. Z-Score: -0.075<br>Waist Circ. Percentile: 47.21<br>Head Circ. Z-Score: 2.91<br>Head Circ. Percentile: 99.82<br>BMI: 18.02 kg/m <sup>2</sup><br>BMI Z-Score: 1.06 |
|---|--|---|--|
|   |  |   | BMI 2-Score: 1.00<br>BMI Percentile: 85.54   |
| 7 | Decimal Age: 16<br>Gender: Girl<br>Weight: 48 kg<br>Height: 152 cm<br>Waist Circumference: 70 cm<br>Head Circumference: 62 cm<br>Health Risk : No    | Weight Z-Score: -1.35<br>Weight Percentile: 8.85<br>Height Z-Score: -1.78<br>Height Percentile: 3.75<br>Head Circ. Z-Score: 4.83<br>Head Circ. Percentile: 99.98<br>BMI: 20.78 kg/m <sup>2</sup><br>BMI Z-Score: -0.19<br>BMI Percentile: 42.47 | Weight Z-Score:-1.35Weight Percentile:8.85Height Z-Score:-1.78Height Percentile:3.75Waist Circ. Z-Score:0.64Waist Circ. Percentile:73.89Head Circ. Z-Score:4.83Head Circ. Percentile:99.98BMI:20.78 kg/m²BMI Z-Score:-0.19BMI Percentile:42.47   |
| 8 | Decimal Age: 14<br>Gender: Boy<br>Weight: 55 kg<br>Height: 170 cm<br>Waist Circumference: 78 cm<br>Head Circumference: 64.5 cm<br>Health Risk : Yes  | Weight Z-Score: -0.11<br>Weight Percentile: 45.62<br>Height Z-Score: 0.66<br>Height Percentile: 74.86<br>Head Circ. Z-Score: 5.70<br>Head Circ. Percentile: 99.98<br>BMI: 19.03 kg/m <sup>2</sup>   | Weight Z-Score: -0.11<br>Weight Percentile: 45.62<br>Height Z-Score: 0.66<br>Height Percentile: 74.86<br>Waist Circ. Z-Score: 1.12<br>Waist Circ. Percentile: 86.86<br>Head Circ. Z-Score: 5.70  |

|    |                                | <b>BMI Z-Score:</b> -0.51                   | Head Circ. Percentile: 99.98                   |
|----|--------------------------------|---|--|
|    |                                | BMI Percentile: 30.50                       | <b><i>BMI</i></b> : 19.03 kg/m <sup>2</sup>    |
|    |                                |   | <b>BMI Z-Score:</b> -0.51                      |
|    |                                |   | BMI Percentile: 30.50                          |
| 9  | Decimal Age: 4.3 (4 years 3    | Weight Z-Score: -0.15                       | Weight Z-Score: -0.16                          |
|    | months 18 days)                | Weight Percentile: 44.04                    | Weight Percentile: 44.60                       |
|    | Gender: Boy                    | Height Z-Score: -7.82                       | Height Z-Score: -0.23                          |
|    | Weight: 17 kg                  | Height Percentile: -0.23                    | Height Percentile: 40.90                       |
|    | Height: 105 cm                 | Head Circ. Z-Score: 40.09                   | Waist Circ. Z-Score: 2.25                      |
|    | Waist Circumference: 60 cm     | Head Circ. Percentile: 99.91                | Waist Circ. Percentile: 98.78                  |
|    | Head Circumference: 56 cm      | <b><i>BMI</i></b> : 15.42 kg/m <sup>2</sup> | Head Circ. Z-Score: 3.12                       |
|    | HealthRisk : No                | <b>BMI Z-Score:</b> -0.16                   | Head Circ. Percentile: 99.91                   |
|    |                                | BMI Percentile: 43.64                       | <b><i>BMI</i></b> : 15. $42$ kg/m <sup>2</sup> |
|    |                                |   | <b>BMI Z-Score:</b> -0.16                      |
|    |                                |   | BMI Percentile: 43.64                          |
| 10 | Decimal Age: 4.3 (4 years 3    | Weight Z-Score: -0.77                       | Weight Z-Score: -0.91                          |
|    | months 18 days)                | Weight Percentile: 22.06                    | Weight Percentile: 18.14                       |
|    | Gender: Girl                   | Height Z-Score: -2.03                       | Height Z-Score: -2.24                          |
|    | Weight: 15 kg                  | Height Percentile: 2.12                     | Height Percentile: 1.25                        |
|    | Height: 95 cm                  | Head Circ. Z-Score: -5.65                   | Waist Circ. Z-Score: 2.17                      |
|    | Waist Circumference: 60 cm     | Head Circ. Percentile: 0.02                 | Waist Circ. Percentile: 98.50                  |
|    | Head Circumference: 42 cm      | <b><i>BMI</i></b> : 16.62 kg/m <sup>2</sup> | Head Circ. Z-Score: -5.70                      |
|    | Health Risk : No               | <b>BMI Z-Score:</b> 0.82                    | Head Circ. Percentile: 0.02                    |
|    |                                | BMI Percentile: 79.39                       | <b><i>BMI:</i></b> 16.62 kg/m <sup>2</sup>     |
|    |                                |   | <b>BMI Z-Score:</b> 0.82                       |
|    |                                |   | BMI Percentile: 79.39                          |
| 11 | Decimal Age: 0.33 (3 months 27 | Weight Z-Score: 1.51                        | Weight Z-Score: 1.51                           |
|    | days)                          | Weight Percentile: 93.45                    | Weight Percentile: 93.45                       |
|    | Gender: Boy                    | Height Z-Score: 1.70                        | Height Z-Score: 1.70                           |

|    | <i>Weight:</i> 8.4 kg                | Height Percentile: 95.54                    | Height Percentile: 95.54                    |
|----|--------------------------------------|---|---|
|    | Height: 68 cm                        | Head Circ. Z-Score: 6.68                    | Waist Circ. Z-Score: 3.90                   |
|    | Waist Circumference: 53 cm           | Head Circ. Percentile: 99.98                | Waist Circ. Percentile: 99.98               |
|    | Head Circumference: 52 cm            | <b>BMI:</b> 18.17 kg/m <sup>2</sup>         | Head Circ. Z-Score: 6.68                    |
|    |                                      | <b>BMI Z-Score:</b> 0.66                    | Head Circ. Percentile: 99.98                |
|    |                                      | BMI Percentile: 74.86                       | <b><i>BMI:</i></b> 18.17 kg/m <sup>2</sup>  |
|    |                                      |   | <b>BMI Z-Score:</b> 0.66                    |
|    |                                      |   | BMI Percentile: 74.86                       |
| 12 | Decimal Age: 1.41 (1 years 4         | Weight Z-Score: 3.08                        | Weight Z-Score: 2.94                        |
|    | months 27 days)                      | Weight Percentile: 99.90                    | Weight Percentile: 99.84                    |
|    | Gender: Girl                         | Height Z-Score: 2.08                        | Height Z-Score: 1.81                        |
|    | Weight: 15 kg                        | Height Percentile: 98.12                    | Height Percentile: 96.49                    |
|    | <i>Height:</i> 87 cm                 | Head Circ. Z-Score: 6.10                    | Waist Circ. Z-Score: -2.32                  |
|    | Waist Circumference: 38.5 cm         | Head Circ. Percentile: 99.98                | Waist Circ. Percentile: 1.02                |
|    | Head Circumference: 55 cm            | <b><i>BMI</i></b> : 19.82 kg/m <sup>2</sup> | Head Circ. Z-Score: 5.97                    |
|    |                                      | <b>BMI Z-Score:</b> 2.11                    | Head Circ. Percentile: 99.98                |
|    |                                      | BMI Percentile: 98.26                       | <b><i>BMI</i></b> : 19.82 kg/m <sup>2</sup> |
|    |                                      |   | <b>BMI Z-Score:</b> 2.12                    |
|    |                                      |   | BMI Percentile: 98.30                       |
| 13 | <i>Decimal Age:</i> 1.07 (1 years 27 | Weight Z-Score: -4.19                       | Weight Z-Score: -4.39                       |
|    | days)                                | Weight Percentile: 0.02                     | Weight Percentile: 0.02                     |
|    | Gender: Boy                          | Height Z-Score: -3.94                       | Height Z-Score: -4.16                       |
|    | Weight: 6 kg                         | Height Percentile: 0.02                     | Height Percentile: 0.02                     |
|    | <i>Height:</i> 65 cm                 | Head Circ. Z-Score: 3.2                     | Waist Circ. Z-Score: 5.64                   |
|    | Waist Circumference: 66 cm           | Head Circ. Percentile: 99.93                | Waist Circ. Percentile: 99.98               |
|    | Head Circumference: 52 cm            | <b><i>BMI</i></b> : 14.20 kg/m <sup>2</sup> | Head Circ. Z-Score: 3.06                    |
|    |                                      | <b>BMI Z-Score:</b> -2.17                   | Head Circ. Percentile: 99.89                |
|    |                                      | BMI Percentile: 1.50                        | <b><i>BMI</i></b> : 14.20 kg/m <sup>2</sup> |
|    |                                      |   | <b>BMI Z-Score:</b> -2.17                   |

|    |                                      |   | <b>BMI Percentile:</b> 1.50 kg/m <sup>2</sup> |
|----|--------------------------------------|---|---|
| 14 | <i>Decimal Age:</i> 10.2 (10 years 2 | Weight Z-Score: -0.57                       | Weight Z-Score: -0.57                         |
|    | months 10 days)                      | Weight Percentile: 28.43                    | Weight Percentile: 28.44                      |
|    | Gender: Boy                          | Height Z-Score: 0.20                        | Height Z-Score: 0.20                          |
|    | Weight: 30 kg                        | Height Percentile: 57.93                    | Height Percentile: 57.94                      |
|    | <i>Height:</i> 140 cm                | Head Circ. Z-Score: 2.35                    | Waist Circ. Z-Score: 2.06                     |
|    | Waist Circumference: 78 cm           | Head Circ. Percentile: 99.06                | Waist Circ. Percentile: 98.03                 |
|    | Head Circumference: 57 cm            | <b><i>BMI</i></b> : 15.31 kg/m <sup>2</sup> | Head Circ. Z-Score: 2.33                      |
|    | Health Risk : Yes                    | <b>BMI Z-Score:</b> -0.97                   | Head Circ. Percentile: 99.00                  |
|    |                                      | BMI Percentile: 16.60                       | <b><i>BMI</i></b> : 15.31 kg/m <sup>2</sup>   |
|    |                                      |   | <b>BMI Z-Score:</b> -0.97                     |
|    |                                      |   | BMI Percentile: 16.60                         |
| 15 | Decimal Age: 7.45 (7 years 5         | Weight Z-Score: 1.26                        | Weight Z-Score: 1.28                          |
|    | months 12 days)                      | Weight Percentile: 89.62                    | Weight Percentile: 89.65                      |
|    | Gender: Girl                         | Height Z-Score: -0.32                       | Height Z-Score: -0.32                         |
|    | <i>Weight:</i> 30 kg                 | Height Percentile: 37.45                    | Height Percentile: 37.45                      |
|    | <i>Height:</i> 122 cm                | Head Circ. Z-Score: -5.94                   | Waist Circ. Z-Score: 1.11                     |
|    | Waist Circumference: 60 cm           | Head Circ. Percentile: 0.02                 | Waist Circ. Percentile: 86.65                 |
|    | Head Circumference: 43 cm            | <b><i>BMI</i></b> : $20.16 \text{ kg/m}^2$  | Head Circ. Z-Score: -5.96                     |
|    | Health Risk : Yes                    | <b>BMI Z-Score:</b> 1.69                    | Head Circ. Percentile: 0.02                   |
|    |                                      | BMI Percentile: 95.45                       | <b><i>BMI</i></b> : 20.16 kg/m <sup>2</sup>   |
|    |                                      |   | <b>BMI Z-Score:</b> 1.69                      |
|    |                                      |   | BMI Percentile: 95.45                         |

| 16 | Decimal Age: 13.72      | Weight Z-Score: 0.53                        | Weight Z-Score: 0.53                        |
|----|-------------------------|---|---|
|    | Gender: Boy             | Weight Percentile: 70.19                    | Weight Percentile: 70.19                    |
|    | <i>Weight:</i> 60.35 kg | Height Z-Score: 0.69                        | Height Z-Score: 0.70                        |
|    | <i>Height:</i> 168.3 cm | Height Percentile: 75.54                    | Height Percentile: 75.80                    |
|    | Waist Circumference: -  | Head Circ. Z-Score: -                       | Waist Circ. Z-Score: -                      |
|    | Head Circumference: -   | Head Circ. Percentile: -                    | Waist Circ. Percentile: -                   |
|    |                         | <b>BMI:</b> 21.31 kg/m <sup>2</sup>         | Head Circ. Z-Score: -                       |
|    |                         | <b>BMI Z-Score:</b> 0.30                    | Head Circ. Percentile: -                    |
|    |                         | BMI Percentile: 61.79                       | <b><i>BMI</i></b> : 21.31 kg/m <sup>2</sup> |
|    |                         |   | <b>BMI Z-Score:</b> 0.30                    |
|    |                         |   | BMI Percentile: 61.79                       |
| 17 | Decimal Age: 12.34      | Weight Z-Score: 1.16                        | Weight Z-Score: 1.16                        |
|    | Gender: Boy             | Weight Percentile: 87.70                    | Weight Percentile: 87.70                    |
|    | <i>Weight:</i> 59.25 kg | Height Z-Score: 0.27                        | Height Z-Score: 0.27                        |
|    | <i>Height:</i> 155 cm   | Height Percentile: 60.64                    | Height Percentile: 60.64                    |
|    |                         | Head Circ. Z-Score: -                       | Waist Circ. Z-Score: -                      |
|    |                         | Head Circ. Percentile: -                    | Waist Circ. Percentile: -                   |
|    |                         | <b><i>BMI</i></b> : 24.66 kg/m <sup>2</sup> | Head Circ. Z-Score: -                       |
|    |                         | <b>BMI Z-Score:</b> 1.34                    | Head Circ. Percentile: -                    |
|    |                         | BMI Percentile: 90.99                       | <b><i>BMI:</i></b> 24.66 kg/m <sup>2</sup>  |
|    |                         |   | <b>BMI Z-Score:</b> 1.34                    |
|    |                         |   | BMI Percentile: 90.99                       |

| 18 | Decimal Age: 13.58      | Weight Z-Score: -2.86                       | Weight Z-Score: -2.87                       |
|----|-------------------------|---|---|
|    | Gender: Boy             | Weight Percentile: 0.21                     | Weight Percentile: 0.21                     |
|    | <i>Weight:</i> 30 kg    | Height Z-Score: -2.80                       | Height Z-Score: -2.81                       |
|    | <i>Height:</i> 140 cm   | Height Percentile: 0.26                     | Height Percentile: 0.25                     |
|    |                         | Head Circ. Z-Score: -                       | Waist Circ. Z-Score: -                      |
|    |                         | Head Circ. Percentile: -                    | Waist Circ. Percentile: -                   |
|    |                         | <b><i>BMI</i></b> : 15.30 kg/m <sup>2</sup> | Head Circ. Z-Score: -                       |
|    |                         | <b>BMI Z-Score:</b> -2.02                   | Head Circ. Percentile: -                    |
|    |                         | BMI Percentile: 2.17                        | <b><i>BMI</i></b> : 15.31 kg/m <sup>2</sup> |
|    |                         |   | <b>BMI Z-Score:</b> -2.02                   |
|    |                         |   | BMI Percentile: 2.17                        |
| 19 | Decimal Age: 8.04       | Weight Z-Score: 3.19                        | Weight Z-Score: 3.20                        |
|    | Gender: Girl            | Weight Percentile: 99.93                    | Weight Percentile: 99.93                    |
|    | <i>Weight:</i> 48 kg    | Height Z-Score: 2.55                        | Height Z-Score: 2.54                        |
|    | <i>Height:</i> 140.5 cm | Height Percentile: 99.46                    | Height Percentile: 99.45                    |
|    |                         | Head Circ. Z-Score: -                       | Waist Circ. Z-Score: -                      |
|    |                         | Head Circ. Percentile: -                    | Waist Circ. Percentile: -                   |
|    |                         | <b>BMI:</b> 24.32 kg/m <sup>2</sup>         | Head Circ. Z-Score: -                       |
|    |                         | <b>BMI Z-Score:</b> 2.44                    | Head Circ. Percentile: -                    |
|    |                         | BMI Percentile: 99.27                       | <b>BMI:</b> 24.32 kg/m <sup>2</sup>         |
|    |                         |   | <b>BMI Z-Score:</b> 2.44                    |
|    |                         |   | BMI Percentile: 99.27                       |

| 20 | Decimal Age: 11.73      | Weight Z-Score: 1.36                        | Weight Z-Score: 1.36                        |
|----|-------------------------|---|---|
|    | Gender: Boy             | Weight Percentile: 91.31                    | Weight Percentile: 91.31                    |
|    | <i>Weight:</i> 57.3 kg  | Height Z-Score: -0.68                       | Height Z-Score: -0.68                       |
|    | <i>Height:</i> 144 cm   | Height Percentile: 24.83                    | Height Percentile: 24.83                    |
|    |                         | Head Circ. Z-Score: -                       | Waist Circ. Z-Score: -                      |
|    |                         | Head Circ. Percentile: -                    | Waist Circ. Percentile: -                   |
|    |                         | <b><i>BMI</i></b> : 27.63 kg/m <sup>2</sup> | Head Circ. Z-Score: -                       |
|    |                         | <b>BMI Z-Score:</b> 2.00                    | Head Circ. Percentile: -                    |
|    |                         | BMI Percentile: 97.72                       | <b><i>BMI</i></b> : 27.63 kg/m <sup>2</sup> |
|    |                         |   | <b>BMI Z-Score:</b> 2.00                    |
|    |                         |   | BMI Percentile: 97.72                       |
| 21 | Decimal Age: 13.82      | Weight Z-Score: 1.40                        | Weight Z-Score: 1.40                        |
|    | Gender: Boy             | Weight Percentile: 91.92                    | Weight Percentile: 91.92                    |
|    | <i>Weight:</i> 72.15 kg | Height Z-Score: -1.18                       | Height Z-Score: -1.18                       |
|    | <i>Height:</i> 154.5 cm | Height Percentile: 11.90                    | Height Percentile: 11.90                    |
|    |                         | Head Circ. Z-Score: -                       | Waist Circ. Z-Score: -                      |
|    |                         | Head Circ. Percentile: -                    | Waist Circ. Percentile: -                   |
|    |                         | <b><i>BMI:</i></b> 30.23 kg/m <sup>2</sup>  | Head Circ. Z-Score: -                       |
|    |                         | <b>BMI Z-Score:</b> 2.25                    | Head Circ. Percentile: -                    |
|    |                         | BMI Percentile: 98.78                       | <b><i>BMI</i></b> : $30.23 \text{ kg/m}^2$  |
|    |                         |   | <b>BMI Z-Score:</b> 2.25                    |
|    |                         |   | BMI Percentile: 98.78                       |

| 22 | Decimal Age: 5.41       | Weight Z-Score: 2.76                       | Weight Z-Score: 2.76                        |
|----|-------------------------|--|---|
|    | Gender: Girl            | Weight Percentile: 99.71                   | Weight Percentile: 99.71                    |
|    | <i>Weight:</i> 29.9 kg  | Height Z-Score: -1.14                      | Height Z-Score: -1.14                       |
|    | <i>Height:</i> 106.2 cm | Height Percentile: 12.71                   | Height Percentile: 12.71                    |
|    | -                       | Head Circ. Z-Score: -                      | Waist Circ. Z-Score: -                      |
|    |                         | Head Circ. Percentile: -                   | Waist Circ. Percentile: -                   |
|    |                         | <b>BMI:</b> 26.51 kg/m <sup>2</sup>        | Head Circ. Z-Score: -                       |
|    |                         | <b>BMI Z-Score:</b> 3.53                   | Head Circ. Percentile: -                    |
|    |                         | BMI Percentile: 99.98                      | <b><i>BMI</i></b> : 26.51 kg/m <sup>2</sup> |
|    |                         |  | <b>BMI Z-Score:</b> 3.53                    |
|    |                         |  | BMI Percentile: 99.98                       |
| 23 | Decimal Age: 6.04       | Weight Z-Score: 4.84                       | Weight Z-Score: 4.84                        |
|    | Gender: Girl            | Weight Percentile: 99.98                   | Weight Percentile: 99.98                    |
|    | <i>Weight:</i> 48.6 kg  | Height Z-Score: 4.09                       | Height Z-Score: 4.10                        |
|    | <i>Height:</i> 135 cm   | Height Percentile: 99.98                   | Height Percentile: 99.98                    |
|    |                         | Head Circ. Z-Score: -                      | Waist Circ. Z-Score: -                      |
|    |                         | Head Circ. Percentile: -                   | Waist Circ. Percentile: -                   |
|    |                         | <b><i>BMI:</i></b> 26.67 kg/m <sup>2</sup> | Head Circ. Z-Score: -                       |
|    |                         | <b>BMI Z-Score:</b> 3.22                   | Head Circ. Percentile: -                    |
|    |                         | BMI Percentile: 99.94                      | <b><i>BMI</i></b> : 26.67 kg/m <sup>2</sup> |
|    |                         |  | <b>BMI Z-Score:</b> 3.22                    |
|    |                         |  | BMI Percentile: 99.94                       |

| 24 | Decimal Age: 6.20<br>Gender: Girl<br>Weight: 29.9 kg<br>Height: 106.2 cm | Weight Z-Score: 2.16<br>Weight Percentile: 98.50<br>Height Z-Score: -2.11<br>Height Percentile: 1.74<br>Head Circ. Z-Score: -<br>Head Circ. Percentile: -   | Weight Z-Score: 2.16<br>Weight Percentile: 98.46<br>Height Z-Score: -2.12<br>Height Percentile: 1.70<br>Waist Circ. Z-Score: -<br>Waist Circ. Percentile: -   |
|----|--|---|---|
|    |  | <i>BMI</i> : 26.51 kg/m <sup>2</sup><br><i>BMI Z-Score</i> : 3.17<br><i>BMI Percentile</i> : 99.92  | Head Circ. Z-Score: -<br>Head Circ. Percentile: -<br>BMI: 26.51 kg/m <sup>2</sup><br>BMI Z-Score: 3.17<br>BMI Percentile: 99.92   |
| 25 | Decimal Age: 11.30<br>Gender: Girl<br>Weight: 69.15 kg<br>Height: 154 cm | Weight Z-Score: 2.76<br>Weight Percentile: 99.71<br>Height Z-Score: 0.92<br>Height Percentile: 82.12<br>Head Circ. Z-Score: -<br>Head Circ. Percentile: -<br>BMI: 29.16 kg/m <sup>2</sup><br>BMI Z-Score: 2.58<br>BMI Percentile: 99.51 | Weight Z-Score: 2.76<br>Weight Percentile: 99.71<br>Height Z-Score: 0.93<br>Height Percentile: 82.12<br>Waist Circ. Z-Score: -<br>Waist Circ. Percentile: -<br>Head Circ. Percentile: -<br>BMI: 29.16 kg/m <sup>2</sup><br>BMI Z-Score: 2.58<br>BMI Percentile: 99.51 |

| 26 | Decimal Age: 12.00      | Weight Z-Score: 1.66                        | Weight Z-Score: 1.66                        |
|----|-------------------------|---|---|
|    | Gender: Boy             | Weight Percentile: 95.15                    | Weight Percentile: 95.15                    |
|    | Weight: 64 kg           | Height Z-Score: -0.45                       | Height Z-Score: -0.46                       |
|    | <i>Height:</i> 147.5 cm | Height Percentile: 32.64                    | Height Percentile: 32.28                    |
|    |                         | Head Circ. Z-Score: -                       | Waist Circ. Z-Score: -                      |
|    |                         | Head Circ. Percentile: -                    | Waist Circ. Percentile: -                   |
|    |                         | <b><i>BMI</i></b> : 29.49 kg/m <sup>2</sup> | Head Circ. Z-Score: -                       |
|    |                         | <b>BMI Z-Score:</b> 2.22                    | Head Circ. Percentile: -                    |
|    |                         | BMI Percentile: 98.68                       | <b><i>BMI</i></b> : 29.42 kg/m <sup>2</sup> |
|    |                         |   | <b>BMI Z-Score:</b> 2.22                    |
|    |                         |   | BMI Percentile: 98.68                       |
| 27 | Decimal Age: 13.60      | Weight Z-Score: 1.94                        | Weight Z-Score: 1.95                        |
|    | Gender: Boy             | Weight Percentile: 97.38                    | Weight Percentile: 97.44                    |
|    | <i>Weight:</i> 78.15 kg | Height Z-Score: -0.86                       | Height Z-Score: -0.85                       |
|    | <i>Height:</i> 155 cm   | Height Percentile: 19.49                    | Height Percentile: 19.77                    |
|    |                         | Head Circ. Z-Score: -                       | Waist Circ. Z-Score: -                      |
|    |                         | Head Circ. Percentile: -                    | Waist Circ. Percentile: -                   |
|    |                         | <b><i>BMI</i></b> : $32.53 \text{ kg/m}^2$  | Head Circ. Z-Score: -                       |
|    |                         | <b>BMI Z-Score:</b> 2.62                    | Head Circ. Percentile: -                    |
|    |                         | BMI Percentile: 99.56                       | <b><i>BMI</i></b> : $32.53 \text{ kg/m}^2$  |
|    |                         |   | <b>BMI Z-Score:</b> 2.62                    |
|    |                         |   | BMI Percentile: 99.56                       |

| 28 | Decimal Age: 6.26<br>Gender: Girl<br>Weight: 34.6 kg<br>Height: 127.5 cm | Weight Z-Score: 2.93<br>Weight Percentile: 99.83<br>Height Z-Score: 2.26<br>Height Percentile: 98.81<br>Head Circ. Z-Score: -<br>Head Circ. Percentile: -<br>BMI: 21.28 kg/m <sup>2</sup>   | Weight Z-Score: 2.93<br>Weight Percentile: 99.83<br>Height Z-Score: 2.27<br>Height Percentile: 98.84<br>Waist Circ. Z-Score: -<br>Waist Circ. Percentile: -<br>Head Circ. Z-Score: -   |
|----|--|---|--|
|    |  | BMI Z-Score: 2.21<br>BMI Percentile: 98.64  | Head Circ. Percentile: -<br>BMI: 21.28 kg/m <sup>2</sup><br>BMI Z-Score: 2.21<br>BMI Percentile: 98.64   |
| 29 | Decimal Age: 9.69<br>Gender: Girl<br>Weight: 68.2 kg<br>Height: 161 cm   | Weight Z-Score: 3.56<br>Weight Percentile: 99.98<br>Height Z-Score: 3.97<br>Height Percentile: 99.98<br>Head Circ. Z-Score: -<br>Head Circ. Percentile: -<br>BMI: 26.31 kg/m <sup>2</sup><br>BMI Z-Score: 2.41<br>BMI Percentile: 99.20 | Weight Z-Score: 3.56<br>Weight Percentile: 99.98<br>Height Z-Score: 3.97<br>Height Percentile: 99.98<br>Waist Circ. Z-Score: -<br>Waist Circ. Percentile: -<br>Head Circ. Z-Score: -<br>Head Circ. Percentile: -<br>BMI: 26.31 kg/m <sup>2</sup><br>BMI Z-Score: 2.41<br>BMI Percentile: 99.20 |

| 30 | Decimal Age: 6.15<br>Gender: Girl<br>Weight: 20.10 kg<br>Height: 118 cm | Weight Z-Score: -0.27<br>Weight Percentile: 39.36<br>Height Z-Score: 0.42<br>Height Percentile: 66.28<br>Head Circ. Z-Score: -<br>Head Circ. Percentile: -<br>BMI: 14.44 kg/m <sup>2</sup><br>BMI Z-Score: -0.72                        | Weight Z-Score: -0.27<br>Weight Percentile: 39.36<br>Height Z-Score: 0.42<br>Height Percentile: 66.28<br>Waist Circ. Z-Score: -<br>Waist Circ. Percentile: -<br>Head Circ. Z-Score: -<br>Head Circ. Percentile: -  |
|----|---|---|--|
|    |   | BMI Percentile: 23.58   | <i>BMI:</i> 14.44 kg/m <sup>2</sup><br><i>BMI Z-Score:</i> -0.72<br><i>BMI Percentile:</i> 23.58   |
| 31 | Decimal Age: 13.31<br>Gender: Boy<br>Weight: 135.1 kg<br>Height: 180 cm | Weight Z-Score: 4.89<br>Weight Percentile: 99.98<br>Height Z-Score: 2.56<br>Height Percentile: 99.48<br>Head Circ. Z-Score: -<br>Head Circ. Percentile: -<br>BMI: 41.70 kg/m <sup>2</sup><br>BMI Z-Score: 3.69<br>BMI Percentile: 99.98 | Weight Z-Score: 4.89<br>Weight Percentile: 99.98<br>Height Z-Score: 2.56<br>Height Percentile: 99.48<br>Waist Circ. Z-Score: -<br>Waist Circ. Percentile: -<br>Head Circ. Z-Score: -<br>Head Circ. Percentile: -<br>BMI: 41.70 kg/m <sup>2</sup><br>BMI Z-Score: 3.69<br>BMI Percentile: 99.98 |

| 32 | Decimal Age: 9.57       | Weight Z-Score: 2.92                        | Weight Z-Score: 2.92                       |
|----|-------------------------|---|--|
|    | Gender: Girl            | Weight Percentile: 99.82                    | Weight Percentile: 99.82                   |
|    | <i>Weight:</i> 57.4 kg  | Height Z-Score: 3.33                        | Height Z-Score: 3.33                       |
|    | <i>Height:</i> 156 cm   | Height Percentile: 99.96                    | Height Percentile: 99.96                   |
|    |                         | Head Circ. Z-Score: -                       | Waist Circ. Z-Score: -                     |
|    |                         | Head Circ. Percentile: -                    | Waist Circ. Percentile: -                  |
|    |                         | <b>BMI:</b> 23.59 kg/m <sup>2</sup>         | Head Circ. Z-Score: -                      |
|    |                         | <b>BMI Z-Score:</b> 1.96                    | Head Circ. Percentile: -                   |
|    |                         | BMI Percentile: 97.50                       | <b><i>BMI:</i></b> 23.59 kg/m <sup>2</sup> |
|    |                         |   | <b>BMI Z-Score:</b> 1.96                   |
|    |                         |   | BMI Percentile: 97.5                       |
| 33 | Decimal Age: 12.64      | Weight Z-Score: 2.40                        | Weight Z-Score: 2.40                       |
|    | Gender: Boy             | Weight Percentile: 99.18                    | Weight Percentile: 99.18                   |
|    | <i>Weight:</i> 79.35 kg | Height Z-Score: 1.20                        | Height Z-Score: 1.20                       |
|    | <i>Height:</i> 164.3 cm | Height Percentile: 88.49                    | Height Percentile: 88.49                   |
|    | -                       | Head Circ. Z-Score: -                       | Waist Circ. Z-Score: -                     |
|    |                         | Head Circ. Percentile: -                    | Waist Circ. Percentile: -                  |
|    |                         | <b><i>BMI</i></b> : 29.39 kg/m <sup>2</sup> | Head Circ. Z-Score: -                      |
|    |                         | <b>BMI Z-Score:</b> 2.19                    | Head Circ. Percentile: -                   |
|    |                         | BMI Percentile: 98.60                       | <b><i>BMI:</i></b> 29.39 kg/m <sup>2</sup> |
|    |                         |   | <b>BMI Z-Score:</b> 2.19                   |
|    |                         |   | BMI Percentile: 98.57                      |

| 34 | Decimal Age: 13.45     | Weight Z-Score: 0.81                        | Weight Z-Score: 0.82                       |
|----|------------------------|---|--|
|    | Gender: Boy            | Weight Percentile: 79.39                    | Weight Percentile: 79.39                   |
|    | Weight: 62 kg          | Height Z-Score: -0.25                       | Height Z-Score: -0.25                      |
|    | Height: 159 cm         | Height Percentile: 40.13                    | Height Percentile: 40.13                   |
|    |                        | Head Circ. Z-Score: -                       | Waist Circ. Z-Score: -                     |
|    |                        | Head Circ. Percentile: -                    | Waist Circ. Percentile: -                  |
|    |                        | <b>BMI:</b> 24.52 kg/m <sup>2</sup>         | Head Circ. Z-Score: -                      |
|    |                        | <b>BMI Z-Score:</b> 1.18                    | Head Circ. Percentile: -                   |
|    |                        | BMI Percentile: 88.0                        | <b><i>BMI:</i></b> 24.52 kg/m <sup>2</sup> |
|    |                        |   | <b>BMI Z-Score:</b> 1.18                   |
|    |                        |   | BMI Percentile: 88.1                       |
| 35 | Decimal Age: 9.92      | Weight Z-Score: 1.89                        | Weight Z-Score: 1.90                       |
|    | Gender: Boy            | Weight Percentile: 97.06                    | Weight Percentile: 97.13                   |
|    | <i>Weight:</i> 47.2 kg | Height Z-Score: 0.15                        | Height Z-Score: 0.17                       |
|    | <i>Height:</i> 138 cm  | Height Percentile: 55.96                    | Height Percentile: 56.75                   |
|    |                        | Head Circ. Z-Score: -                       | Waist Circ. Z-Score: -                     |
|    |                        | Head Circ. Percentile: -                    | Waist Circ. Percentile: -                  |
|    |                        | <b><i>BMI</i></b> : 24.78 kg/m <sup>2</sup> | Head Circ. Z-Score: -                      |
|    |                        | <b>BMI Z-Score:</b> 2.11                    | Head Circ. Percentile: -                   |
|    |                        | BMI Percentile: 98.26                       | <b><i>BMI:</i></b> 24.78 kg/m <sup>2</sup> |
|    |                        |   | <b>BMI Z-Score:</b> 2.12                   |
|    |                        |   | BMI Percentile: 98.30                      |

| 36 | Decimal Age: 10.47    | Weight Z-Score: -0.030              | Weight Z-Score: -0.041                      |
|----|-----------------------|-------------------------------------|---|
|    | <i>Gender:</i> Girl   | Weight Percentile: 48.80            | Weight Percentile: 48.40                    |
|    | Weight: 35 kg         | Height Z-Score: 1.29                | Height Z-Score: 1.28                        |
|    | <i>Height:</i> 150 cm | Height Percentile: 90.15            | Height Percentile: 89.97                    |
|    | 0                     | Head Circ. Z-Score: -               | Waist Circ. Z-Score: -                      |
|    |                       | Head Circ. Percentile: -            | Waist Circ. Percentile: -                   |
|    |                       | <b>BMI:</b> $15.56 \text{ kg/m}^2$  | Head Circ. Z-Score: -                       |
|    |                       | <b>BMI Z-Score:</b> -0.87           | Head Circ. Percentile: -                    |
|    |                       | BMI Percentile: 19.22               | <b><i>BMI:</i></b> 15.56 kg/m <sup>2</sup>  |
|    |                       |                                     | <b>BMI Z-Score:</b> -0.87                   |
|    |                       |                                     | BMI Percentile: 19.22                       |
| 37 | Decimal Age: 12.37    | Weight Z-Score: 2.51                | Weight Z-Score: 2.51                        |
|    | Gender: Boy           | Weight Percentile: 99.40            | Weight Percentile: 99.40                    |
|    | Weight: 79.6 kg       | Height Z-Score: 1.57                | Height Z-Score: 1.58                        |
|    | <i>Height:</i> 165 cm | Height Percentile: 94.18            | Height Percentile: 94.29                    |
|    |                       | Head Circ. Z-Score: -               | Waist Circ. Z-Score: -                      |
|    |                       | Head Circ. Percentile: -            | Waist Circ. Percentile: -                   |
|    |                       | <b>BMI:</b> 29.24 kg/m <sup>2</sup> | Head Circ. Z-Score: -                       |
|    |                       | <b>BMI Z-Score:</b> 2.17            | Head Circ. Percentile: -                    |
|    |                       | BMI Percentile: 98.54               | <b><i>BMI</i></b> : 29.24 kg/m <sup>2</sup> |
|    |                       |                                     | <b>BMI Z-Score:</b> 2.18                    |
|    |                       |                                     | BMI Percentile: 98.54                       |

| 38 | Decimal Age: 12.51      | Weight Z-Score: 2.98                        | Weight Z-Score: 2.98                       |
|----|-------------------------|---|--|
|    | Gender: Boy             | Weight Percentile: 99.86                    | Weight Percentile: 99.86                   |
|    | Weight: 89 kg           | Height Z-Score: -0.10                       | Height Z-Score: -0.10                      |
|    | <i>Height:</i> 153.5 cm | Height Percentile: 46.02                    | Height Percentile: 46.02                   |
|    |                         | Head Circ. Z-Score: -                       | Waist Circ. Z-Score: -                     |
|    |                         | Head Circ. Percentile: -                    | Waist Circ. Percentile: -                  |
|    |                         | <b>BMI:</b> 37.77 kg/m <sup>2</sup>         | Head Circ. Z-Score: -                      |
|    |                         | <b>BMI Z-Score:</b> 3.27                    | Head Circ. Percentile: -                   |
|    |                         | BMI Percentile: 99.95                       | <b>BMI:</b> 37.77 kg/m <sup>2</sup>        |
|    |                         |   | <b>BMI Z-Score:</b> 3.27                   |
|    |                         |   | BMI Percentile: 99.95                      |
| 39 | Decimal Age: 7.98       | Weight Z-Score: 2.91                        | Weight Z-Score: 2.91                       |
|    | Gender: Girl            | Weight Percentile: 99.82                    | Weight Percentile: 99.82                   |
|    | <i>Weight :</i> 44.8 kg | Height Z-Score: 2.52                        | Height Z-Score: 2.52                       |
|    | <i>Height:</i> 140 cm   | Height Percentile: 99.41                    | Height Percentile: 99.41                   |
|    |                         | Head Circ. Z-Score: -                       | Waist Circ. Z-Score: -                     |
|    |                         | Head Circ. Percentile: -                    | Waist Circ. Percentile: -                  |
|    |                         | <b><i>BMI</i></b> : 22.86 kg/m <sup>2</sup> | Head Circ. Z-Score: -                      |
|    |                         | <b>BMI Z-Score:</b> 2.19                    | Head Circ. Percentile: -                   |
|    |                         | BMI Percentile: 98.60                       | <b><i>BMI:</i></b> 22.86 kg/m <sup>2</sup> |
|    |                         |   | <b>BMI Z-Score:</b> 2.20                   |
|    |                         |   | BMI Percentile: 98.61                      |

| 40   | Decimal Age: 8.69      | Weight Z-Score: 3.31                             | Weight Z-Score: 3.30                        |
|------|------------------------|--|---|
|      | <i>Gender:</i> Girl    | Weight Percentile: 99.95                         | Weight Percentile: 99.95                    |
|      | <i>Weight:</i> 54.5 kg | Height Z-Score: 1.69                             | Height Z-Score: 1.70                        |
|      | Height: 140 cm         | Height Percentile: 99.45                         | Height Percentile: 95.45                    |
|      |                        | Head Circ. Z-Score: -                            | Waist Circ. Z-Score: -                      |
|      |                        | Head Circ. Percentile: -                         | Waist Circ. Percentile: -                   |
|      |                        | <b>BMI:</b> 27.80 kg/m <sup>2</sup>              | Head Circ. Z-Score: -                       |
|      |                        | <b>BMI Z-Score:</b> 2.79                         | Head Circ. Percentile: -                    |
|      |                        | BMI Percentile: 99.74                            | <b>BMI:</b> 27.81 kg/m <sup>2</sup>         |
|      |                        |  | <b>BMI Z-Score:</b> 2.79                    |
|      |                        |  | BMI Descore: 2.79<br>BMI Percentile: 99.74  |
| 41   | Decimal Age: 9.46      | Weight Z-Score: 2.40                             | Weight Z-Score: 2.40                        |
| - 41 | Gender: Girl           | Weight Percentile: 99.15                         | Weight Percentile: 99.16                    |
|      | Weight: 50 kg          | Height Z-Score: 0.04                             | Height Z-Score: 0.04                        |
|      | Height: 135 cm         | Height 2-Score: 0.04<br>Height Percentile: 51.60 | Height Percentile: 51.60                    |
|      | neight. 155 cm         | Head Circ. Z-Score: -                            | Waist Circ. Z-Score: -                      |
|      |                        |  |   |
|      |                        | Head Circ. Percentile: -                         | Waist Circ. Percentile: -                   |
|      |                        | <b>BMI:</b> 27.43 kg/m <sup>2</sup>              | Head Circ. Z-Score: -                       |
|      |                        | <b>BMI Z-Score:</b> 2.61                         | Head Circ. Percentile: -                    |
|      |                        | BMI Percentile: 99.55                            | <b><i>BMI</i></b> : 27.43 kg/m <sup>2</sup> |
|      |                        |  | <b>BMI Z-Score:</b> 2.61                    |
|      |                        |  | BMI Percentile: 99.55                       |

| 42 | Decimal Age: 8.23       | Weight Z-Score: 4.43                | Weight Z-Score: 4.44                        |
|----|-------------------------|-------------------------------------|---|
|    | <i>Gender:</i> Girl     | Weight Percentile: 99.98            | Weight Percentile: 99.98                    |
|    | <i>Weight:</i> 66.9 kg  | Height Z-Score: 2.94                | Height Z-Score: 2.94                        |
|    | <i>Height:</i> 144 cm   | Height Percentile: 99.84            | Height Percentile: 99.84                    |
|    | 0                       | Head Circ. Z-Score: -               | Waist Circ. Z-Score: -                      |
|    |                         | Head Circ. Percentile: -            | Waist Circ. Percentile: -                   |
|    |                         | <b>BMI:</b> $32.26 \text{ kg/m}^2$  | Head Circ. Z-Score: -                       |
|    |                         | <b>BMI Z-Score:</b> 3.29            | Head Circ. Percentile: -                    |
|    |                         | BMI Percentile: 99.95               | <b>BMI:</b> 32.26 kg/m <sup>2</sup>         |
|    |                         |                                     | <b>BMI Z-Score:</b> 3.29                    |
|    |                         |                                     | BMI Percentile: 99.95                       |
| 43 | Decimal Age: 10         | Weight Z-Score: 1.05                | Weight Z-Score: 1.05                        |
|    | Gender: Boy             | Weight Percentile: 85.31            | Weight Percentile: 85.31                    |
|    | Weight: 39.5 kg         | Height Z-Score: 0.33                | Height Z-Score: 0.33                        |
|    | <i>Height:</i> 139.5 cm | Height Percentile: 62.93            | Height Percentile: 62.93                    |
|    |                         | Head Circ. Z-Score: -               | Waist Circ. Z-Score: -                      |
|    |                         | Head Circ. Percentile: -            | Waist Circ. Percentile: -                   |
|    |                         | <b>BMI:</b> 20.30 kg/m <sup>2</sup> | Head Circ. Z-Score: -                       |
|    |                         | <b>BMI Z-Score:</b> 1.11            | Head Circ. Percentile: -                    |
|    |                         | BMI Percentile: 86.65               | <b><i>BMI</i></b> : 20.30 kg/m <sup>2</sup> |
|    |                         |                                     | <b>BMI Z-Score:</b> 1.11                    |
|    |                         |                                     | BMI Percentile: 86.65                       |

| 44 | Decimal Age: 8.62        | Weight Z-Score: 2.65                | Weight Z-Score: 2.65                        |
|----|--------------------------|-------------------------------------|---|
|    | <i>Gender:</i> Girl      | Weight Percentile: 99.60            | Weight Percentile: 99.60                    |
|    | <i>Weight:</i> 46.5 kg   | Height Z-Score: 1.85                | Height Z-Score: 1.86                        |
|    | <i>Height:</i> 140.5 cm  | Height Percentile: 96.78            | Height Percentile: 96.86                    |
|    | 0                        | Head Circ. Z-Score: -               | Waist Circ. Z-Score: -                      |
|    |                          | Head Circ. Percentile: -            | Waist Circ. Percentile: -                   |
|    |                          | <b>BMI:</b> 23.56 kg/m <sup>2</sup> | Head Circ. Z-Score: -                       |
|    |                          | <b>BMI Z-Score:</b> 2.18            | Head Circ. Percentile: -                    |
|    |                          | BMI Percentile: 98.57               | <b>BMI:</b> 23.56 kg/m <sup>2</sup>         |
|    |                          |                                     | <b>BMI Z-Score:</b> 2.18                    |
|    |                          |                                     | BMI Percentile: 98.54                       |
| 45 | <b>Decimal Age:</b> 5.32 | Weight Z-Score: 1.78                | Weight Z-Score: 1.78                        |
|    | Gender: Girl             | Weight Percentile: 96.25            | Weight Percentile: 96.16                    |
|    | <i>Weight:</i> 25.05 kg  | Height Z-Score : -0.49              | Height Z-Score: -0.50                       |
|    | Height: 108.7 cm         | Height Percentile: 31.21            | Height Percentile: 30.85                    |
|    |                          | Head Circ. Z-Score: -               | Waist Circ. Z-Score: -                      |
|    |                          | Head Circ. Percentile: -            | Waist Circ. Percentile: -                   |
|    |                          | <b>BMI:</b> 21.20 kg/m <sup>2</sup> | Head Circ. Z-Score: -                       |
|    |                          | <b>BMI Z-Score:</b> 2.48            | Head Circ. Percentile: -                    |
|    |                          | BMI Percentile: 99.34               | <b><i>BMI</i></b> : 21.20 kg/m <sup>2</sup> |
|    |                          |                                     | <b>BMI Z-Score:</b> 2.48                    |
|    |                          |                                     | BMI Percentile: 99.34                       |

| 46 | Decimal Age: 10.5       | Weight Z-Score: 0.17                        | Weight Z-Score: 0.17                       |
|----|-------------------------|---|--|
|    | Gender: Boy             | Weight Percentile: 56.75                    | Weight Percentile: 56.75                   |
|    | Weight: 36.15 kg        | Height Z-Score: 0.86                        | Height Z-Score: 0.86                       |
|    | <i>Height:</i> 146 cm   | Height Percentile: 80.50                    | Height Percentile: 80.51                   |
|    |                         | Head Circ. Z-Score: -                       | Waist Circ. Z-Score: -                     |
|    |                         | Head Circ. Percentile: -                    | Waist Circ. Percentile: -                  |
|    |                         | <b><i>BMI</i></b> : 16.95 kg/m <sup>2</sup> | Head Circ. Z-Score: -                      |
|    |                         | <b>BMI Z-Score:</b> -0.28                   | Head Circ. Percentile: -                   |
|    |                         | BMI Percentile: 38.97                       | <b><i>BMI:</i></b> 16.96 kg/m <sup>2</sup> |
|    |                         |   | <b>BMI Z-Score:</b> -0.28                  |
|    |                         |   | BMI Percentile: 38.97                      |
| 47 | Decimal Age: 8.1        | Weight Z-Score: 2.74                        | Weight Z-Score: 2.74                       |
|    | Gender: Girl            | Weight Percentile: 99.69                    | Weight Percentile: 99.69                   |
|    | <i>Weight:</i> 43.95 kg | Height Z-Score: 3.31                        | Height Z-Score: 3.31                       |
|    | <i>Height:</i> 145 cm   | Height Percentile: 99.95                    | Height Percentile: 99.95                   |
|    |                         | Head Circ. Z-Score: -                       | Waist Circ. Z-Score: -                     |
|    |                         | Head Circ. Percentile: -                    | Waist Circ. Percentile: -                  |
|    |                         | <b><i>BMI:</i></b> 20.90 kg/m <sup>2</sup>  | Head Circ. Z-Score: -                      |
|    |                         | <b>BMI Z-Score:</b> 1.75                    | Head Circ. Percentile: -                   |
|    |                         | BMI Percentile: 95.99                       | <b><i>BMI:</i></b> 20.90 kg/m <sup>2</sup> |
|    |                         |   | <b>BMI Z-Score:</b> 1.75                   |
|    |                         |   | BMI Percentile: 95.99                      |

| 48 | Decimal Age: 14.11      | Weight Z-Score: 0.76                        | Weight Z-Score: 0.75                       |
|----|-------------------------|---|--|
|    | Gender: Boy             | Weight Percentile: 77.0                     | Weight Percentile: 77.34                   |
|    | <i>Weight:</i> 65.5 kg  | Height Z-Score: -0.70                       | Height Z-Score: -0.72                      |
|    | <i>Height:</i> 160 cm   | Height Percentile: 24.0                     | Height Percentile: 23.58                   |
|    | -                       | Head Circ. Z-Score: -                       | Waist Circ. Z-Score: -                     |
|    |                         | Head Circ. Percentile: -                    | Waist Circ. Percentile: -                  |
|    |                         | <b><i>BMI</i></b> : 25.59 kg/m <sup>2</sup> | Head Circ. Z-Score: -                      |
|    |                         | <b>BMI Z-Score:</b> 1.35                    | Head Circ. Percentile: -                   |
|    |                         | BMI Percentile: 91.0                        | <b><i>BMI:</i></b> 25.59 kg/m <sup>2</sup> |
|    |                         |   | <b>BMI Z-Score:</b> 1.34                   |
|    |                         |   | BMI Percentile: 90.99                      |
| 49 | Decimal Age: 8.41       | Weight Z-Score: 1.08                        | Weight Z-Score: 1.08                       |
|    | Gender: Girl            | Weight Percentile: 85.99                    | Weight Percentile: 85.99                   |
|    | Weight: 32.85 kg        | Height Z-Score: -0.62                       | Height Z-Score: -0.62                      |
|    | <i>Height:</i> 125.5 cm | Height Percentile: 26.76                    | Height Percentile: 26.76                   |
|    |                         | Head Circ. Z-Score: -                       | Waist Circ. Z-Score: -                     |
|    |                         | Head Circ. Percentile: -                    | Waist Circ. Percentile: -                  |
|    |                         | <b><i>BMI</i></b> : 20.86 kg/m <sup>2</sup> | Head Circ. Z-Score: -                      |
|    |                         | <b>BMI Z-Score:</b> 1.66                    | Head Circ. Percentile: -                   |
|    |                         | BMI Percentile: 95.15                       | <b><i>BMI:</i></b> 20.86 kg/m <sup>2</sup> |
|    |                         |   | <b>BMI Z-Score:</b> 1.66                   |
|    |                         |   | BMI Percentile: 95.15                      |

| 50 | Decimal Age: 10.28      | Weight Z-Score: 4.20                        | Weight Z-Score: 4.18                       |
|----|-------------------------|---|--|
|    | Gender: Girl            | Weight Percentile: 99.98                    | Weight Percentile: 99.98                   |
|    | Weight: 85.95 kg        | Height Z-Score: 3.19                        | Height Z-Score: 3.19                       |
|    | <i>Height:</i> 161 cm   | Height Percentile: 99.93                    | Height Percentile: 99.51                   |
|    |                         | Head Circ. Z-Score: -                       | Waist Circ. Z-Score: -                     |
|    |                         | Head Circ. Percentile: -                    | Waist Circ. Percentile: -                  |
|    |                         | <b>BMI:</b> 33.16 kg/m <sup>2</sup>         | Head Circ. Z-Score: -                      |
|    |                         | <b>BMI Z-Score:</b> 3.18                    | Head Circ. Percentile: -                   |
|    |                         | BMI Percentile: 99.93                       | <b><i>BMI:</i></b> 33.16 kg/m <sup>2</sup> |
|    |                         |   | <b>BMI Z-Score:</b> 3.15                   |
|    |                         |   | BMI Percentile: 99.92                      |
| 51 | Decimal Age: 9.46       | Weight Z-Score: 4.61                        | Weight Z-Score: 4.60                       |
|    | Gender: Girl            | Weight Percentile: 99.98                    | Weight Percentile: 99.98                   |
|    | <i>Weight:</i> 52.2 kg  | Height Z-Score: 1.76                        | Height Z-Score: 1.76                       |
|    | <i>Height:</i> 145.5 cm | Height Percentile: 95.99                    | Height Percentile: 99.51                   |
|    |                         | Head Circ. Z-Score: -                       | Waist Circ. Z-Score: -                     |
|    |                         | Head Circ. Percentile: -                    | Waist Circ. Percentile: -                  |
|    |                         | <b><i>BMI</i></b> : 33.16 kg/m <sup>2</sup> | Head Circ. Z-Score: -                      |
|    |                         | <b>BMI Z-Score:</b> 3.24                    | Head Circ. Percentile: -                   |
|    |                         | BMI Percentile: 99.94                       | <b><i>BMI:</i></b> 33.16 kg/m <sup>2</sup> |
|    |                         |   | <b>BMI Z-Score:</b> 3.15                   |
|    |                         |   | BMI Percentile: 99.92                      |

| 52 | Decimal Age: 6.82<br>Gender: Girl<br>Weight: 31.3 kg<br>Height: 118 cm  | Weight Z-Score: 1.95<br>Weight Percentile: 97.44<br>Height Z-Score: -0.42<br>Height Percentile: 33.72<br>Head Circ. Z-Score: -  | Weight Z-Score: 2.11<br>Weight Percentile: 98.26<br>Height Z-Score: -0.14<br>Height Percentile: 44.43<br>Waist Circ. Z-Score: -  |
|----|---|---|--|
|    |   | Head Circ. Percentile: -<br>BMI: 22.48 kg/m <sup>2</sup><br>BMI Z-Score: 2.36<br>BMI Percentile: 99.09  | Waist Circ. Percentile: -<br>Head Circ. Z-Score: -<br>Head Circ. Percentile: -<br>BMI: 22.48 kg/m <sup>2</sup><br>BMI Z-Score: 2.41<br>BMI Percentile: 99.20   |
| 53 | Decimal Age: 7.54<br>Gender: Girl<br>Weight: 39.05 kg<br>Height: 136 cm | Weight Z-Score: 2.57<br>Weight Percentile: 99.49<br>Height Z-Score: 2.30<br>Height Percentile: 98.93<br>Head Circ. Z-Score: -<br>Head Circ. Percentile: -<br>BMI: 21.11 kg/m <sup>2</sup><br>BMI Z-Score: 1.91<br>BMI Percentile: 97.19 | Weight Z-Score: 2.57<br>Weight Percentile: 99.49<br>Height Z-Score: 2.30<br>Height Percentile: 98.93<br>Waist Circ. Z-Score: -<br>Waist Circ. Percentile: -<br>Head Circ. Z-Score: -<br>Head Circ. Percentile: -<br>BMI: 21.11 kg/m <sup>2</sup><br>BMI Z-Score: 1.91<br>BMI Percentile: 97.19 |

| 54 | Decimal Age: 6.59       | Weight Z-Score: 4.84                       | Weight Z-Score: 4.84                       |
|----|-------------------------|--|--|
|    | Gender: Boy             | Weight Percentile: 99.98                   | Weight Percentile: 99.98                   |
|    | Weight: 58.3 kg         | Height Z-Score: 6.49                       | Height Z-Score: 6.49                       |
|    | <i>Height:</i> 151 cm   | Height Percentile: 99.98                   | Height Percentile: 99.98                   |
|    |                         | Head Circ. Z-Score: -                      | Waist Circ. Z-Score: -                     |
|    |                         | Head Circ. Percentile: -                   | Waist Circ. Percentile: -                  |
|    |                         | <b>BMI:</b> 25.56 kg/m <sup>2</sup>        | Head Circ. Z-Score: -                      |
|    |                         | <b>BMI Z-Score:</b> 3.40                   | Head Circ. Percentile: -                   |
|    |                         | BMI Percentile: 99.97                      | <b><i>BMI:</i></b> 25.57 kg/m <sup>2</sup> |
|    |                         |  | <b>BMI Z-Score:</b> 3.40                   |
|    |                         |  | BMI Percentile: 99.97                      |
| 55 | Decimal Age: 16         | Weight Z-Score: 3.03                       | Weight Z-Score: 3.03                       |
|    | Gender: Girl            | Weight Percentile: 99.88                   | Weight Percentile: 99.88                   |
|    | Weight: 82 kg           | Height Z-Score: 1.55                       | Height Z-Score: 1.56                       |
|    | <i>Height:</i> 171.5 cm | Height Percentile: 93.94                   | Height Percentile: 93.94                   |
|    |                         | Head Circ. Z-Score: -                      | Waist Circ. Z-Score: -                     |
|    |                         | Head Circ. Percentile: -                   | Waist Circ. Percentile: -                  |
|    |                         | <b><i>BMI:</i></b> 27.88 kg/m <sup>2</sup> | Head Circ. Z-Score: -                      |
|    |                         | <b>BMI Z-Score:</b> 2.10                   | Head Circ. Percentile: -                   |
|    |                         | BMI Percentile: 98.21                      | <b><i>BMI:</i></b> 27.88 kg/m <sup>2</sup> |
|    |                         |  | <b>BMI Z-Score:</b> 2.10                   |
|    |                         |  | BMI Percentile: 98.21                      |

| 56 | Decimal Age: 8.08<br>Gender: Girl<br>Weight: 42.2 kg<br>Height: 130 cm     | Weight Z-Score: 2.57<br>Weight Percentile: 99.49<br>Height Z-Score: 0.54<br>Height Percentile: 70.54<br>Head Circ. Z-Score: -<br>Head Circ. Percentile: -<br>BMI: 24.97 kg/m <sup>2</sup><br>BMI Z-Score: 2.53                          | Weight Z-Score: 2.56<br>Weight Percentile: 99.48<br>Height Z-Score: 0.54<br>Height Percentile: 70.54<br>Waist Circ. Z-Score: -<br>Waist Circ. Percentile: -<br>Head Circ. Z-Score: -<br>Head Circ. Percentile: -   |
|----|--|---|--|
|    |  | BMI Percentile: 99.43   | <i>BMI:</i> 24.97 kg/m <sup>2</sup><br><i>BMI Z-Score:</i> 2.53<br><i>BMI Percentile:</i> 99.43  |
| 57 | Decimal Age: 10.59<br>Gender: Girl<br>Weight: 72.25 kg<br>Height: 156.5 cm | Weight Z-Score: 3.31<br>Weight Percentile: 99.95<br>Height Z-Score: 2.10<br>Height Percentile: 98.21<br>Head Circ. Z-Score: -<br>Head Circ. Percentile: -<br>BMI: 29.5 kg/m <sup>2</sup><br>BMI Z-Score : 2.72<br>BMI Percentile: 99.67 | Weight Z-Score: 3.31<br>Weight Percentile: 99.95<br>Height Z-Score: 2.09<br>Height Percentile: 98.17<br>Waist Circ. Z-Score: -<br>Waist Circ. Percentile: -<br>Head Circ. Z-Score: -<br>Head Circ. Percentile: -<br>BMI: 29.50 kg/m <sup>2</sup><br>BMI Z-Score: 2.72<br>BMI Percentile: 99.67 |

| 58 | Decimal Age: 11.08      | Weight Z-Score: 0.68                        | Weight Z-Score: 0.68                       |
|----|-------------------------|---|--|
|    | Gender: Girl            | Weight Percentile: 75.0                     | Weight Percentile: 75.17                   |
|    | <i>Weight:</i> 44.4 kg  | Height Z-Score: -0.52                       | Height Z-Score: -0.52                      |
|    | <i>Height:</i> 142.5 cm | Height Percentile: 30.0                     | Height Percentile: 30.15                   |
|    |                         | Head Circ. Z-Score: -                       | Waist Circ. Z-Score: -                     |
|    |                         | Head Circ. Percentile: -                    | Waist Circ. Percentile: -                  |
|    |                         | <b><i>BMI</i></b> : 21.80 kg/m <sup>2</sup> | Head Circ. Z-Score: -                      |
|    |                         | <b>BMI Z-Score:</b> 1.18                    | Head Circ. Percentile: -                   |
|    |                         | BMI Percentile: 88.10                       | <b><i>BMI:</i></b> 21.87 kg/m <sup>2</sup> |
|    |                         |   | <b>BMI Z-Score:</b> 1.18                   |
|    |                         |   | BMI Percentile: 88.10                      |
| 59 | Decimal Age: 13.52      | Weight Z-Score: 2.45                        | Weight Z-Score: 2.45                       |
|    | Gender: Boy             | Weight Percentile: 99.29                    | Weight Percentile: 99.29                   |
|    | <i>Weight:</i> 86 kg    | Height Z-Score: 2.30                        | Height Z-Score: 2.30                       |
|    | <i>Height:</i> 179.5 cm | Height Percentile: 98.93                    | Height Percentile: 98.93                   |
|    |                         | Head Circ. Z-Score: -                       | Waist Circ. Z-Score: -                     |
|    |                         | Head Circ. Percentile: -                    | Waist Circ. Percentile: -                  |
|    |                         | <b><i>BMI</i></b> : 26.69 kg/m <sup>2</sup> | Head Circ. Z-Score: -                      |
|    |                         | <b>BMI Z-Score:</b> 1.63                    | Head Circ. Percentile: -                   |
|    |                         | BMI Percentile: 94.84                       | <b><i>BMI:</i></b> 26.69 kg/m <sup>2</sup> |
|    |                         |   | <b>BMI Z-Score:</b> 1.64                   |
|    |                         |   | BMI Percentile: 94.84                      |

| 60 | Decimal Age: 9.23      | Weight Z-Score: 2.11                       | Weight Z-Score: 2.11                        |
|----|------------------------|--|---|
|    | Gender: Boy            | Weight Percentile: 98.26                   | Weight Percentile: 98.26                    |
|    | Weight: 45.1 kg        | Height Z-Score: 0.47                       | Height Z-Score: 0.47                        |
|    | <i>Height:</i> 136 cm  | Height Percentile: 68.08                   | Height Percentile: 68.08                    |
|    |                        | Head Circ. Z-Score: -                      | Waist Circ. Z-Score: -                      |
|    |                        | Head Circ. Percentile: -                   | Waist Circ. Percentile: -                   |
|    |                        | <b><i>BMI:</i></b> 24.38 kg/m <sup>2</sup> | Head Circ. Z-Score: -                       |
|    |                        | <b>BMI Z-Score:</b> 2.27                   | Head Circ. Percentile: -                    |
|    |                        | BMI Percentile: 98.84                      | <b><i>BMI</i></b> : 24.38 kg/m <sup>2</sup> |
|    |                        |  | <b>BMI Z-Score:</b> 2.27                    |
|    |                        |  | BMI Percentile: 98.84                       |
| 61 | Decimal Age: 9.91      | Weight Z-Score: 3.63                       | Weight Z-Score: 3.63                        |
|    | Gender: Girl           | Weight Percentile: 99.98                   | Weight Percentile: 99.98                    |
|    | <i>Weight:</i> 71.9 kg | Height Z-Score: 1.34                       | Height Z-Score: 1.34                        |
|    | <i>Height:</i> 146 cm  | Height Percentile: 90.0                    | Height Percentile: 90.99                    |
|    |                        | Head Circ. Z-Score: -                      | Waist Circ. Z-Score: -                      |
|    |                        | Head Circ. Percentile: -                   | Waist Circ. Percentile: -                   |
|    |                        | <b><i>BMI:</i></b> 33.78 kg/m <sup>2</sup> | Head Circ. Z-Score: -                       |
|    |                        | <b>BMI Z-Score:</b> 3.25                   | Head Circ. Percentile: -                    |
|    |                        | BMI Percentile: 99.0                       | <b><i>BMI</i></b> : 33.73 kg/m <sup>2</sup> |
|    |                        |  | <b>BMI Z-Score:</b> 3.25                    |
|    |                        |  | BMI Percentile: 99.94                       |

| 62 | Decimal Age: 8.19       | Weight Z-Score: -0.42                       | Weight Z-Score: -0.43                      |
|----|-------------------------|---|--|
|    | Gender: Girl            | Weight Percentile: 33.72                    | Weight Percentile: 33.36                   |
|    | <i>Weight:</i> 24.5 kg  | Height Z-Score: -0.05                       | Height Z-Score: -0.052                     |
|    | Height: 127.5 cm        | Height Percentile: 48.01                    | Height Percentile: 48.01                   |
|    | -                       | Head Circ. Z-Score: -                       | Waist Circ. Z-Score: -                     |
|    |                         | Head Circ. Percentile: -                    | Waist Circ. Percentile: -                  |
|    |                         | <b>BMI:</b> 15.07 kg/m <sup>2</sup>         | Head Circ. Z-Score: -                      |
|    |                         | <b>BMI Z-Score:</b> -0.50                   | Head Circ. Percentile: -                   |
|    |                         | BMI Percentile: 30.85                       | <b><i>BMI:</i></b> 15.07 kg/m <sup>2</sup> |
|    |                         |   | <b>BMI Z-Score:</b> -0.50                  |
|    |                         |   | BMI Percentile: 30.85                      |
| 63 | Decimal Age: 8.81       | Weight Z-Score: 2.59                        | Weight Z-Score: 2.60                       |
|    | Gender: Girl            | Weight Percentile: 99.0                     | Weight Percentile: 99.52                   |
|    | <i>Weight:</i> 47.2 kg  | Height Z-Score: -0.10                       | Height Z-Score: -0.10                      |
|    | <i>Height:</i> 130.5 cm | Height Percentile: 46.0                     | Height Percentile: 46.02                   |
|    |                         | Head Circ. Z-Score: -                       | Waist Circ. Z-Score: -                     |
|    |                         | Head Circ. Percentile: -                    | Waist Circ. Percentile: -                  |
|    |                         | <b><i>BMI</i></b> : 27.72 kg/m <sup>2</sup> | Head Circ. Z-Score: -                      |
|    |                         | <b>BMI Z-Score:</b> 2.76                    | Head Circ. Percentile: -                   |
|    |                         | BMI Percentile: 99.98                       | <b><i>BMI:</i></b> 27.72 kg/m <sup>2</sup> |
|    |                         |   | <b>BMI Z-Score:</b> 2.76                   |
|    |                         |   | BMI Percentile: 99.71                      |

| 64 | Decimal Age: 15         | Weight Z-Score: 0.82                | Weight Z-Score: 0.82                |
|----|-------------------------|-------------------------------------|-------------------------------------|
|    | Gender: Girl            | Weight Percentile: 79.39            | Weight Percentile: 79.39            |
|    | <i>Weight:</i> 61.01 kg | Height Z-Score: 1.18                | Height Z-Score: 1.18                |
|    | <i>Height:</i> 158.5 cm | Height Percentile: 79.12            | Height Percentile: 79.12            |
|    |                         | Head Circ. Z-Score: -               | Waist Circ. Z-Score: -              |
|    |                         | Head Circ. Percentile: -            | Waist Circ. Percentile: -           |
|    |                         | <b>BMI:</b> 24.30 kg/m <sup>2</sup> | Head Circ. Z-Score: -               |
|    |                         | <b>BMI Z-Score:</b> 1.18            | Head Circ. Percentile: -            |
|    |                         | BMI Percentile: 88.10               | <b>BMI:</b> 24.30 kg/m <sup>2</sup> |
|    |                         |                                     | <b>BMI Z-Score:</b> 1.18            |
|    |                         |                                     | BMI Percentile: 88.10               |
| 65 | Decimal Age: 11.13      | Weight Z-Score: 1.80                | Weight Z-Score: 1.80                |
|    | Gender: Girl            | Weight Percentile: 96.41            | Weight Percentile: 96.41            |
|    | Weight: 56 kg           | Height Z-Score: 0.34                | Height Z-Score: 0.34                |
|    | <i>Height:</i> 148.7 cm | Height Percentile: 63.31            | Height Percentile: 63.31            |
|    |                         | Head Circ. Z-Score: -               | Waist Circ. Z-Score: -              |
|    |                         | Head Circ. Percentile: -            | Waist Circ. Percentile: -           |
|    |                         | <b>BMI:</b> $23.33 \text{ kg/m}^2$  | Head Circ. Z-Score: -               |
|    |                         | <b>BMI Z-Score:</b> 1.95            | Head Circ. Percentile: -            |
|    |                         | BMI Percentile: 97.44               | <b>BMI:</b> 25.33 kg/m <sup>2</sup> |
|    |                         |                                     | <b>BMI Z-Score:</b> 1.95            |
|    |                         |                                     | BMI Percentile: 97.44               |

| 66 | Decimal Age: 9.61       | Weight Z-Score: 2.34                        | Weight Z-Score: 2.34                        |
|----|-------------------------|---|---|
|    | Gender: Girl            | Weight Percentile: 99.04                    | Weight Percentile: 99.04                    |
|    | <i>Weight:</i> 50.65 kg | Height Z-Score: 3.19                        | Height Z-Score: 3.18                        |
|    | <i>Height:</i> 155.5 cm | Height Percentile: 99.93                    | Height Percentile: 99.93                    |
|    |                         | Head Circ. Z-Score: -                       | Waist Circ. Z-Score: -                      |
|    |                         | Head Circ. Percentile: -                    | Waist Circ. Percentile: -                   |
|    |                         | <b><i>BMI:</i></b> 20.95 kg/m <sup>2</sup>  | Head Circ. Z-Score: -                       |
|    |                         | <b>BMI Z-Score:</b> 1.36                    | Head Circ. Percentile: -                    |
|    |                         | BMI Percentile: 91.31                       | <b><i>BMI</i></b> : 20.95 kg/m <sup>2</sup> |
|    |                         |   | <b>BMI Z-Score:</b> 1.36                    |
|    |                         |   | BMI Percentile: 91.31                       |
| 67 | Decimal Age: 7.44       | Weight Z-Score: 2.31                        | Weight Z-Score: 2.31                        |
|    | Gender: Girl            | Weight Percentile: 98.91                    | Weight Percentile: 98.96                    |
|    | <i>Weight:</i> 36.55 kg | Height Z-Score: 1.84                        | Height Z-Score: 1.84                        |
|    | <i>Height:</i> 133 cm   | Height Percentile: 96.0                     | Height Percentile: 96.71                    |
|    |                         | Head Circ. Z-Score: -                       | Waist Circ. Z-Score: -                      |
|    |                         | Head Circ. Percentile: -                    | Waist Circ. Percentile: -                   |
|    |                         | <b><i>BMI</i></b> : 20.66 kg/m <sup>2</sup> | Head Circ. Z-Score: -                       |
|    |                         | <b>BMI Z-Score:</b> 1.82                    | Head Circ. Percentile: -                    |
|    |                         | BMI Percentile: 96.40                       | <b><i>BMI</i></b> : 20.66 kg/m <sup>2</sup> |
|    |                         |   | <b>BMI Z-Score:</b> 1.82                    |
|    |                         |   | BMI Percentile: 96.56                       |

| 68 | <b>Decimal Age:</b> 11.06<br><b>Gender:</b> Boy<br><b>Weight:</b> 62.8 kg<br><b>Height:</b> 160.3 cm | Weight Z-Score: 2.18<br>Weight Percentile: 98.54<br>Height Z-Score: 2.47<br>Height Percentile: 99.0<br>Head Circ. Z-Score: -   | Weight Z-Score: 2.18<br>Weight Percentile: 98.54<br>Height Z-Score: 2.48<br>Height Percentile: 99.31<br>Waist Circ. Z-Score: -   |
|----|--|--|--|
|    |  | Head Circ. Percentile: -<br>BMI: 24.44 kg/m <sup>2</sup><br>BMI Z-Score: 1.62<br>BMI Percentile: 94.70   | Waist Circ. Percentile: -<br>Head Circ. Z-Score: -<br>Head Circ. Percentile: -<br>BMI: 24.44 kg/m <sup>2</sup><br>BMI Z-Score: 1.62<br>BMI Percentile: 94.74   |
| 69 | Decimal Age: 13.47<br>Gender: Boy<br>Weight: 48.9 kg<br>Height: 151 cm                               | Weight Z-Score: -0.39<br>Weight Percentile: 34.83<br>Height Z-Score: -1.29<br>Height Percentile: 9.85<br>Head Circ. Z-Score: -<br>Head Circ. Percentile: -<br>BMI: 21.45 kg/m <sup>2</sup><br>BMI Z-Score: 0.38<br>BMI Percentile: 64.80 | Weight Z-Score:-0.38Weight Percentile:35.20Height Z-Score:-1.29Height Percentile:9.85Waist Circ.Z-Score:Waist Circ.Percentile:Head Circ.Z-Score:Head Circ.Percentile:BMI:21.45 kg/m²BMI Z-Score:0.38BMI Percentile:64.80 |

| 70 | Decimal Age: 8.08<br>Gender: Girl<br>Weight: 40.4 kg<br>Height: 128 cm | Weight Z-Score: 2.31<br>Weight Percentile: 98.90<br>Height Z-Score: 0.10<br>Height Percentile: 53.0<br>Head Circ. Z-Score: -<br>Head Circ. Percentile: -<br>BMI: 24.78 kg/m <sup>2</sup><br>BMI Z-Score: 2.47<br>BMI Percentile: 99.0 | Weight Z-Score: 2.32<br>Weight Percentile: 98.98<br>Height Z-Score: 0.10<br>Height Percentile: 54.38<br>Waist Circ. Z-Score: -<br>Waist Circ. Percentile: -<br>Head Circ. Z-Score: -<br>Head Circ. Percentile: -<br>BMI: 24.66 kg/m <sup>2</sup><br>BMI Z-Score: 2.47  |
|----|--|---|--|
| 71 | Decimal Age: 8.75<br>Gender: Girl<br>Weight: 41.8 kg<br>Height: 133 cm | Weight Z-Score: 2.03<br>Weight Percentile: 97.82<br>Height Z-Score: 0.34<br>Height Percentile: 63.0<br>Head Circ. Z-Score: -<br>Head Circ. Percentile: -<br>BMI: 23.75 kg/m <sup>2</sup><br>BMI Z-Score: 2.15<br>BMI Percentile: 98.0 | BMI Percentile: 99.32<br>Weight Z-Score: 2.03<br>Weight Percentile: 97.88<br>Height Z-Score: 0.34<br>Height Percentile: 63.31<br>Waist Circ. Z-Score: -<br>Waist Circ. Z-Score: -<br>Head Circ. Z-Score: -<br>Head Circ. Percentile: -<br>BMI: 23.63 kg/m <sup>2</sup><br>BMI Z-Score: 2.15<br>BMI Percentile: 98.42 |

| 72 | <b>Decimal Age:</b> 11.41<br><b>Gender:</b> Girl<br><b>Weight:</b> 56.45 kg<br><b>Height:</b> 153 cm | Weight Z-Score: 1.66<br>Weight Percentile: 95.15<br>Height Z-Score: 0.67<br>Height Percentile: 75.17<br>Head Circ. Z-Score: -<br>Head Circ. Percentile: -  | Weight Z-Score: 1.66<br>Weight Percentile: 95.15<br>Height Z-Score: 0.67<br>Height Percentile: 74.86<br>Waist Circ. Z-Score: -<br>Waist Circ. Percentile: -   |
|----|--|--|---|
|    |  | <i>BMI:</i> 24.11 kg/m <sup>2</sup><br><i>BMI Z-Score:</i> 1.64<br><i>BMI Percentile:</i> 94.95  | Head Circ. Z-Score: -<br>Head Circ. Percentile: -<br>BMI: 24.11 kg/m <sup>2</sup><br>BMI Z-Score: 1.64<br>BMI Percentile: 94.95   |
| 73 | Decimal Age: 6.84<br>Gender: Girl<br>Weight: 35.2 kg<br>Height: 119 cm                               | Weight Z-Score: 2.57<br>Weight Percentile: 99.49<br>Height Z-Score: -0.23<br>Height Percentile: 40.90<br>Head Circ. Z-Score: -<br>Head Circ. Percentile: -<br>BMI: 24.86 kg/m <sup>2</sup><br>BMI Z-Score: 2.77<br>BMI Percentile: 99.72 | Weight Z-Score: 2.57<br>Weight Percentile: 99.49<br>Height Z-Score: -0.23<br>Height Percentile: 40.90<br>Waist Circ. Z-Score: -<br>Waist Circ. Percentile: -<br>Head Circ. Z-Score: -<br>Head Circ. Percentile: -<br>BMI: 24.86 kg/m <sup>2</sup><br>BMI Z-Score: 2.77<br>BMI Percentile: 99.72 |

| 74 | Decimal Age: 9.38<br>Gender: Boy<br>Weight: 53.25 kg<br>Height: 143 cm    | Weight Z-Score: 2.68<br>Weight Percentile: 99.63<br>Height Z-Score: 1.54<br>Height Percentile: 93.82<br>Head Circ. Z-Score: -<br>Head Circ. Percentile: -<br>BMI: 26.04 kg/m <sup>2</sup><br>BMI Z-Score: 2.48<br>BMI Percentile: 99.34 | Weight Z-Score: 2.68<br>Weight Percentile: 99.63<br>Height Z-Score: 1.54<br>Height Percentile: 93.82<br>Waist Circ. Z-Score: -<br>Waist Circ. Percentile: -<br>Head Circ. Percentile: -<br>Head Circ. Percentile: -<br>BMI: 26.04 kg/m <sup>2</sup><br>BMI Z-Score: 2.48 |
|----|---|---|--|
| 75 | Decimal Age: 17.61<br>Gender: Girl<br>Weight: 94.0 kg<br>Height: 171.5 cm | Weight Z-Score: 4.05<br>Weight Percentile: 99.98<br>Height Z-Score: 1.46<br>Height Percentile: 92.79<br>Head Circ. Z-Score: -<br>Head Circ. Percentile: -<br>BMI: 31.96 kg/m <sup>2</sup><br>BMI Z-Score: 2.94<br>BMI Percentile: 99.84 | BMI Percentile:99.34Weight Z-Score:4.05Weight Percentile:99.98Height Z-Score:1.46Height Percentile:92.79Waist Circ. Z-Score:-Waist Circ. Z-Score:-Head Circ. Z-Score:-Head Circ. Percentile:-BMI:31.96 kg/m²BMI Z-Score:2.94BMI Percentile:99.84                         |

| 76 | <i>Decimal Age:</i> 13.91<br><i>Gender:</i> Boy<br><i>Weight:</i> 102.15 kg<br><i>Height:</i> 174 cm | Weight Z-Score: 3.22<br>Weight Percentile: 99.80<br>Height Z-Score: 1.26<br>Height Percentile: 89.19<br>Head Circ. Z-Score: -<br>Head Circ. Percentile: -<br>BMI: 33.80 kg/m <sup>2</sup><br>BMI Z-Score: 2.76<br>BMI Percentile: 99.65 | Weight Z-Score: 3.22<br>Weight Percentile: 99.94<br>Height Z-Score: 1.27<br>Height Percentile: 89.62<br>Waist Circ. Z-Score: -<br>Waist Circ. Percentile: -<br>Head Circ. Z-Score: -<br>Head Circ. Percentile: -<br>BMI: 33.74 kg/m <sup>2</sup><br>BMI Z-Score: 2.76 |
|----|--|---|---|
| 77 | Desimal Age: 5.66  | Weight Z-Score: 3.88  | BMI Percentile: 99.71<br>Weight Z-Score: 3.88   |
|    | Decimal Age: 5.66<br>Gender: Girl<br>Weight: 38 kg   | Weight Z-Score: 5.88<br>Weight Percentile: 99.98<br>Height Z-Score: 2.31  | Weight Z-Score: 5.88<br>Weight Percentile: 99.98<br>Height Z-Score: 2.31  |
|    | <i>Height:</i> 99.99   | Height Percentile: 98.90<br>Head Circ. Z-Score: -   | Height Percentile: 98.96<br>Waist Circ. Z-Score: -  |
|    |  | <i>Head Circ. Percentile: -</i><br><i>BMI:</i> 24.83 kg/m <sup>2</sup>  | Waist Circ. Percentile: -<br>Head Circ. Z-Score: -  |
|    |  | <i>BMI Z-Score:</i> 3.11<br><i>BMI Percentile:</i> 99.80  | <i>Head Circ. Percentile: -</i><br><i>BMI:</i> 24.71 kg/m <sup>2</sup>  |
|    |  |   | BMI Z-Score: 3.11<br>BMI Percentile: 99.91  |

| 78 | Gender: Boy<br>Weight: 51.3 kg  | Weight Z-Score: 2.38<br>Weight Percentile: 98.96<br>Height Z-Score: 0.55   | Weight Z-Score: 2.32<br>Weight Percentile: 98.96<br>Height Z-Score: 0.55  |
|----|---|--|---|
|    | <i>Height:</i> 139.5 cm   | Height Percentile: 70.88<br>Head Circ. Z-Score: -<br>Head Circ. Percentile: -<br>BMI: 26.36 kg/m <sup>2</sup><br>BMI Z-Score: 2.40<br>BMI Percentile: 98.18  | Height Percentile: 70.88<br>Waist Circ. Z-Score: -<br>Waist Circ. Percentile: -<br>Head Circ. Z-Score: -<br>Head Circ. Percentile: -<br>BMI: 26.36 kg/m <sup>2</sup><br>BMI Z-Score: 2.40<br>BMI Percentile: 99.18  |
| 79 | Decimal Age: 7.92<br>Gender: Boy<br>Weight: 46.1 kg<br>Height: 139 cm | Weight Z-Score: 3.34<br>Weight Percentile: 99.0<br>Height Z-Score: 2.36<br>Height Percentile: 99.0<br>Head Circ. Z-Score: -<br>Head Circ. Percentile: -<br>BMI: 23.86 kg/m <sup>2</sup><br>BMI Z-Score: 2.62<br>BMI Percentile: 99.0 | Weight Z-Score: 3.34<br>Weight Percentile: 99.0<br>Height Z-Score: 2.36<br>Height Percentile: 99.0<br>Waist Circ. Z-Score: -<br>Waist Circ. Percentile: -<br>Head Circ. Z-Score: -<br>Head Circ. Percentile: -<br>BMI: 23.86 kg/m <sup>2</sup><br>BMI Z-Score: 2.62<br>BMI Percentile: 99.0 |

| 80 | Decimal Age: 7.63     | Weight Z-Score: 0.41                | Weight Z-Score: 0.41                        |
|----|-----------------------|-------------------------------------|---|
|    | Gender: Girl          | Weight Percentile: 65.91            | Weight Percentile: 65.91                    |
|    | Weight: 26.45 kg      | Height Z-Score: 0.84                | Height Z-Score: 0.84                        |
|    | <i>Height:</i> 129 cm | Height Percentile: 79.95            | Height Percentile: 79.95                    |
|    |                       | Head Circ. Z-Score: -               | Waist Circ. Z-Score: -                      |
|    |                       | Head Circ. Percentile: -            | Waist Circ. Percentile: -                   |
|    |                       | <b>BMI:</b> 15.89 kg/m <sup>2</sup> | Head Circ. Z-Score: -                       |
|    |                       | <b>BMI Z-Score:</b> 0.05            | Head Circ. Percentile: -                    |
|    |                       | BMI Percentile: 51.99               | <b><i>BMI</i></b> : 15.89 kg/m <sup>2</sup> |
|    |                       |                                     | <b>BMI Z-Score:</b> 0.055                   |
|    |                       |                                     | BMI Percentile: 52.39                       |

| # | Pediatric Patient Info                      | Suggestion   | s Assigned By System | Suggesti     | ons Assigned By HE |
|---|---|--------------|----------------------|--------------|--------------------|
| 1 | <b>Decimal Age:</b> 0.75(9 months)          | SG0_04_DEV   | SG0_41_EAT           | SG0_04_DEV   | SG0_41_EAT         |
|   | Gender: Boy                                 | SG0_15_INT_M | SG0_42_EAT           | SG0_15_INT_M | SG0_43_EAT         |
|   | <i>Weight:</i> 10 kg                        | SG0_28_MOM   | SG0_43_EAT           | SG0_28_MOM   | SG0_44_EAT         |
|   | <i>Height:</i> 75 cm                        | SG0_29_MOM   | SG0_44_EAT           | SG0_29_MOM   | SG0_48_EAT         |
|   | Waist Circumference: 45 cm                  | SG0_30_MOM   | SG0_45_EAT           | SG0_30_MOM   |                    |
|   | Head Circumference: 48 cm                   | SG0_31_MOM   | SG0_46_EAT           | SG0_31_MOM   |                    |
|   | <b><i>BMI</i></b> : 17.78 kg/m <sup>2</sup> | SG0_32_MOM   | SG0_47_EAT           | SG0_32_MOM   |                    |
|   | <b>BMI Z-Score:</b> 0.17                    | SG0_33_MOM   | SG0_48_EAT           | SG0_33_MOM   |                    |
|   | BMI Percentile: 56.75                       | SG0_34_MOM   | SG0_49_PHY           | SG0_34_MOM   |                    |
|   |   | SG0_35_MOM   | SG0_50_PHY           | SG0_35_MOM   |                    |
|   |   | SG0_36_MOM   |                      | SG0_36_MOM   |                    |
|   |   | SG0_37_MOM   |                      | SG0_37_MOM   |                    |
|   |   | SG0_38_MOM   |                      | SG0_38_MOM   |                    |
|   |   | SG0_39_MOM   |                      | SG0_39_MOM   |                    |
|   |   | SG0_40_MOM   |                      | SG0_40_MOM   |                    |
| 2 | Decimal Age: 1                              | SG0_04_DEV   | SG0_44_EAT           | SG0_04_DEV   | SG0_44_EAT         |
|   | Gender: Boy                                 | SG0_18_INT_M | SG0_45_EAT           | SG0_18_INT_M | SG0_46_EAT         |
|   | Weight: 15 kg                               | SG0_28_MOM   | SG0_46_EAT           | SG0_28_MOM   | SG0_47_EAT         |
|   | <i>Height:</i> 90 cm                        | SG0_29_MOM   | SG0_47_EAT           | SG0_29_MOM   | SG0_48_EAT         |
|   | Waist Circumference: 50 cm                  | SG0_37_MOM   | SG0_48_EAT           | SG0_37_MOM   |                    |
|   | Head Circumference: 48 cm                   | SG0_38_MOM   | SG0_49_PHY           | SG0_38_MOM   |                    |
|   | <b><i>BMI</i></b> : $18.52 \text{ kg/m}^2$  | SG0_39_MOM   | SG0_50_PHY           | SG0_39_MOM   |                    |
|   | <b>BMI Z-Score:</b> 0.81                    | SG0_40_MOM   |                      | SG0_40_MOM   |                    |
|   | BMI Percentile: 79.10                       | SG0_41_EAT   |                      | SG0_41_EAT   |                    |
|   |   | SG0_42_EAT   |                      | SG0_42_EAT   |                    |
|   |   | SG0_43_EAT   |                      |              |                    |

## **Appendix D: Suggestion Comparisons**

| 3 | Decimal Age: 2                              | SG0_06_DEV   |            | SG0_06_DEV   |            |
|---|---|--------------|------------|--------------|------------|
|   | Gender: Girl                                | SG0_02_GEN   |            | SG0_02_GEN   |            |
|   | Weight: 16 kg                               |              |            |              |            |
|   | Height: 90 cm                               |              |            |              |            |
|   | Waist Circumference: 45 cm                  |              |            |              |            |
|   | Head Circumference: 42 cm                   |              |            |              |            |
|   | <b><i>BMI</i></b> : 19.75 kg/m <sup>2</sup> |              |            |              |            |
|   | <b>BMI Z-Score:</b> 2.31                    |              |            |              |            |
|   | BMI Percentile: 98.96                       |              |            |              |            |
| 4 | Decimal Age: 1.31 (1years 3                 | SG0_04_DEV   | SG0_48_EAT | SG0_04_DEV   | SG0_48_EAT |
|   | months 21 days)                             | SG0_19_INT_M | SG0_49_PHY | SG0_19_INT_M | SG0_49_PHY |
|   | Gender: Boy                                 | SG0_39_MOM   | SG0_50_PHY | SG0_39_MOM   |            |
|   | Weight: 12 kg                               | SG0_40_MOM   |            | SG0_40_MOM   |            |
|   | Height: 82 cm                               | SG0_41_EAT   |            | SG0_41_EAT   |            |
|   | Waist Circumference: 55 cm                  | SG0_42_EAT   |            | SG0_42_EAT   |            |
|   | Head Circumference: 50 cm                   | SG0_43_EAT   |            | SG0_44_EAT   |            |
|   | <b><i>BMI</i></b> : 17.85 kg/m <sup>2</sup> | SG0_44_EAT   |            | SG0_45_EAT   |            |
|   | <b>BMI Z-Score:</b> 0.61                    | SG0_45_EAT   |            | SG0_46_EAT   |            |
|   | BMI Percentile: 73.24                       | SG0_46_EAT   |            | SG0_47_EAT   |            |
|   |   | SG0_47_EAT   |            |              |            |
| 5 | <b>Decimal Age:</b> 0.67 (8                 | SG0_04_DEV   | SG0_39_MOM | SG0_04_DEV   | SG0_39_MOM |
|   | months)                                     | SG0_15_INT_F | SG0_40_MOM | SG0_15_INT_F | SG0_40_MOM |
|   | Gender: Girl                                | SG0_28_MOM   | SG0_41_EAT | SG0_28_MOM   | SG0_41_EAT |
|   | <i>Weight:</i> 8.5 kg                       | SG0_29_MOM   | SG0_42_EAT | SG0_29_MOM   | SG0_44_EAT |
|   | <i>Height:</i> 68 cm                        | SG0_30_MOM   | SG0_43_EAT | SG0_30_MOM   | SG0_48_EAT |
|   | Waist Circumference: 39 cm                  | SG0_31_MOM   | SG0_44_EAT | SG0_31_MOM   |            |
|   | Head Circumference: 40 cm                   | SG0_32_MOM   | SG0_45_EAT | SG0_32_MOM   |            |
|   | <b><i>BMI</i></b> : $18.38 \text{ kg/m}^2$  | SG0_33_MOM   | SG0_46_EAT | SG0_33_MOM   |            |
|   | <b>BMI Z-Score:</b> 1.69                    | SG0_34_MOM   | SG0_47_EAT | SG0_34_MOM   |            |

|   | BMI Percentile: 81.59                       | SG0_35_MOM   | SG0 48 EAT | SG0 35 MOM   |            |
|---|---|--------------|------------|--------------|------------|
|   |   | SG0_36_MOM   | SG0_49_PHY | SG0_36_MOM   |            |
|   |   | SG0_37_MOM   | SG0_50_PHY | SG0_37_MOM   |            |
|   |   | SG0_38_MOM   |            | SG0_38_MOM   |            |
| 6 | Decimal Age: 0.3 (3 months                  | SG0_06_DEV   | SG0_39_MOM | SG0_27_MOM   | SG0_39_MOM |
|   | 18 days)                                    | SG0_27_MOM   | SG0_40_MOM | SG0_29_MOM   | SG0_40_MOM |
|   | Gender: Girl                                | SG0_28_MOM   | SG0_41_EAT | SG0_30_MOM   |            |
|   | <i>Weight:</i> 6.5 kg                       | SG0_29_MOM   | SG0_42_EAT | SG0_31_MOM   |            |
|   | Height: 60 cm                               | SG0_30_MOM   | SG0_43_EAT | SG0_32_MOM   |            |
|   | Waist Circumference: 40 cm                  | SG0_31_MOM   | SG0_44_EAT | SG0_33_MOM   |            |
|   | Head Circumference: 45 cm                   | SG0_32_MOM   | SG0_45_EAT | SG0_34_MOM   |            |
|   | <b><i>BMI</i></b> : $18.02 \text{ kg/m}^2$  | SG0_33_MOM   | SG0_46_EAT | SG0_35_MOM   |            |
|   | <b>BMI Z-Score:</b> 1.06                    | SG0_34_MOM   | SG0_47_EAT | SG0_36_MOM   |            |
|   | BMI Percentile: 85.54                       | SG0_35_MOM   | SG0_48_EAT | SG0_37_MOM   |            |
|   |   | SG0_36_MOM   | SG0_49_PHY | SG0_38_MOM   |            |
|   |   | SG0_37_MOM   | SG0_50_PHY |              |            |
|   |   | SG0_38_MOM   |            |              |            |
| 7 | Decimal Age: 16                             | SG0_26_INT_F | SG0_50_PHY | SG0_26_INT_F | SG0_50_PHY |
|   | Gender: Girl                                | SG0_41_EAT   |            | SG0_41_EAT   |            |
|   | Weight: 48 kg                               | SG0_42_EAT   |            | SG0_42_EAT   |            |
|   | <i>Height:</i> 152 cm                       | SG0_43_EAT   |            | SG0_43_EAT   |            |
|   | Waist Circumference: 70 cm                  | SG0_44_EAT   |            | SG0_44_EAT   |            |
|   | Head Circumference: 62 cm                   | SG0_45_EAT   |            | SG0_45_EAT   |            |
|   | Health Risk : No                            | SG0_46_EAT   |            | SG0_46_EAT   |            |
|   | <b><i>BMI</i></b> : 20.78 kg/m <sup>2</sup> | SG0_47_EAT   |            | SG0_47_EAT   |            |
|   | <b>BMI Z-Score:</b> -0.19                   | SG0_48_EAT   |            | SG0_48_EAT   |            |
|   | BMI Percentile: 42.47                       | SG0_49_PHY   |            | SG0_49_PHY   |            |
| 8 | Decimal Age: 14                             | SG0_25_INT_M | SG0_46_EAT | SG0_25_INT_M | SG0_46_EAT |
|   | Gender: Boy                                 | SG0_41_EAT   | SG0_47_EAT | SG0_41_EAT   | SG0_47_EAT |

|    | Weight: 55 kg                               | SG0_42_EAT   | SG0_48_EAT  | SG0_42_EAT               | SG0_48_EAT |
|----|---|--------------|-------------|--------------------------|------------|
|    | <i>Height:</i> 170 cm                       | SG0_43_EAT   | SG0_49_PHY  | SG0_12_EAT<br>SG0_43_EAT | SG0_49_PHY |
|    | Waist Circumference: 78 cm                  | SG0_44_EAT   | SG0_50_PHY  | SG0_44_EAT               | SG0_50_PHY |
|    | Head Circumference: 64.5                    | SG0_45_EAT   | 500_00_1111 | SG0_45_EAT               |            |
|    | cm  |              |             |                          |            |
|    | Health Risk : Yes                           |              |             |                          |            |
|    | <b>BMI:</b> 19.03 kg/m <sup>2</sup>         |              |             |                          |            |
|    | <b>BMI Z-Score:</b> -0.51                   |              |             |                          |            |
|    | BMI Percentile: 30.50                       |              |             |                          |            |
| 9  | Decimal Age: 4.3 (4 years 3                 | SG0_21_INT_M |             | SG0_21_INT_M             |            |
|    | months 18 days)                             | SG0 41 EAT   |             | SG0_41_EAT               |            |
|    | Gender: Boy                                 | SG0_42_EAT   |             | SG0_42_EAT               |            |
|    | Weight: 17 kg                               | SG0_43_EAT   |             | SG0_43_EAT               |            |
|    | Height: 105 cm                              | SG0_44_EAT   |             | SG0_44_EAT               |            |
|    | Waist Circumference: 60 cm                  | SG0_45_EAT   |             | SG0_45_EAT               |            |
|    | Head Circumference: 56 cm                   | SG0_46_EAT   |             | SG0_46_EAT               |            |
|    | HealthRisk : No                             | SG0_47_EAT   |             | SG0_47_EAT               |            |
|    | <b>BMI:</b> 15.42 kg/m <sup>2</sup>         | SG0_48_EAT   |             | SG0_48_EAT               |            |
|    | <b>BMI Z-Score:</b> -0.16                   | SG0_49_PHY   |             | SG0_49_PHY               |            |
|    | BMI Percentile: 43.64                       | SG0_50_PHY   |             | SG0_50_PHY               |            |
| 10 | Decimal Age: 4.3 (4 years 3                 | SG0_21_INT_F |             | SG0_21_INT_F             |            |
|    | months 18 days)                             | SG0_41_EAT   |             | SG0_41_EAT               |            |
|    | Gender: Girl                                | SG0_42_EAT   |             | SG0_42_EAT               |            |
|    | Weight: 15 kg                               | SG0_43_EAT   |             | SG0_43_EAT               |            |
|    | <i>Height:</i> 95 cm                        | SG0_44_EAT   |             | SG0_44_EAT               |            |
|    | Waist Circumference: 60 cm                  | SG0_45_EAT   |             | SG0_45_EAT               |            |
|    | Head Circumference: 42 cm                   | SG0_46_EAT   |             | SG0_46_EAT               |            |
|    | Health Risk : No                            | SG0_47_EAT   |             | SG0_47_EAT               |            |
|    | <b><i>BMI</i></b> : 16.62 kg/m <sup>2</sup> | SG0_48_EAT   |             | SG0_48_EAT               |            |

|    | <b>BMI Z-Score:</b> 0.82                    | SG0_49_PHY   |            | SG0_49_PHY   |            |
|----|---|--------------|------------|--------------|------------|
|    | BMI Percentile: 79.39                       | SG0_50_PHY   |            | SG0_50_PHY   |            |
| 11 | Decimal Age: 0.33 (3 months                 | SG0_04_DEV   | SG0_27_MOM | SG0 04 DEV   | SG0_27_MOM |
|    | 27 days)                                    | SG0_10_INT_F | SG0_28_MOM | SG0_10_INT_F | SG0_28_MOM |
|    | Gender: Boy                                 | SG0_41_EAT   | SG0_29_MOM | SG0_41_EAT   | SG0_29_MOM |
|    | Weight: 8.4 kg                              | SG0_42_EAT   | SG0_38_MOM | SG0_42_EAT   | SG0_38_MOM |
|    | Height: 68 cm                               | SG0_43_EAT   | SG0_39_MOM | SG0_43_EAT   | SG0_39_MOM |
|    | Waist Circumference: 53 cm                  | SG0_44_EAT   | SG0_40_MOM | SG0_44_EAT   | SG0_40_MOM |
|    | Head Circumference: 52 cm                   | SG0_45_EAT   |            | SG0_45_EAT   |            |
|    | <b>BMI:</b> 18.17 kg/m <sup>2</sup>         | SG0_46_EAT   |            | SG0_46_EAT   |            |
|    | <b>BMI Z-Score:</b> 0.66                    | SG0_47_EAT   |            | SG0_47_EAT   |            |
|    | BMI Percentile: 74.86                       | SG0_48_EAT   |            | SG0_48_EAT   |            |
|    |   | SG0_49_PHY   |            | SG0_49_PHY   |            |
|    |   | SG0_50_PHY   |            | SG0_50_PHY   |            |
| 12 | Decimal Age: 1.41 (1 years 4                | SG0_06_DEV   |            | SG0_06_DEV   |            |
|    | months 27 days)                             | SG_02_GEN    |            | SG_02_GEN    |            |
|    | Gender: Girl                                |              |            |              |            |
|    | Weight: 15 kg                               |              |            |              |            |
|    | <i>Height:</i> 87 cm                        |              |            |              |            |
|    | Waist Circumference: 38.5                   |              |            |              |            |
|    | cm  |              |            |              |            |
|    | Head Circumference: 55 cm                   |              |            |              |            |
|    | <b><i>BMI</i></b> : 19.82 kg/m <sup>2</sup> |              |            |              |            |
|    | <b>BMI Z-Score:</b> 2.11                    |              |            |              |            |
|    | BMI Percentile: 98.26                       |              |            |              |            |
| 13 | Decimal Age: 1.07 (1 years                  | SG0_02_DEV   |            | SG0_02_DEV   |            |
|    | 27 days)                                    | SG0_01_GEN   |            | SG0_01_GEN   |            |
|    | Gender: Boy                                 |              |            |              |            |
|    | Weight: 6 kg                                |              |            |              |            |

|    | <i>Height:</i> 65 cm                        |              |            |              |            |
|----|---|--------------|------------|--------------|------------|
|    | Waist Circumference: 66 cm                  |              |            |              |            |
|    | Head Circumference: 52 cm                   |              |            |              |            |
|    | <b>BMI:</b> 14.20 kg/m <sup>2</sup>         |              |            |              |            |
|    | <b>BMI Z-Score:</b> -2.17                   |              |            |              |            |
|    | BMI Percentile: 1.50                        |              |            |              |            |
| 14 | Decimal Age: 10.2 (10 years                 | SG0_24_INT_M | SG0_49_PHY | SG0_24_INT_M | SG0_49_PHY |
|    | 2 months 10 days)                           | SG0_41_EAT   | SG0_50_PHY | SG0_41_EAT   | SG0_50_PHY |
|    | Gender: Boy                                 | SG0_42_EAT   |            | SG0_42_EAT   |            |
|    | <i>Weight:</i> 30 kg                        | SG0_43_EAT   |            | SG0_43_EAT   |            |
|    | <i>Height:</i> 140 cm                       | SG0_44_EAT   |            | SG0_44_EAT   |            |
|    | Waist Circumference: 78 cm                  | SG0_45_EAT   |            | SG0_45_EAT   |            |
|    | Head Circumference: 57 cm                   | SG0_46_EAT   |            | SG0_46_EAT   |            |
|    | Health Risk : Yes                           | SG0_47_EAT   |            | SG0_47_EAT   |            |
|    | <b><i>BMI</i></b> : 15.31 kg/m <sup>2</sup> | SG0_48_EAT   |            | SG0_48_EAT   |            |
|    | <b>BMI Z-Score:</b> -0.97                   |              |            |              |            |
|    | BMI Percentile: 16.60                       |              |            |              |            |
| 15 | Decimal Age: 7.45 (7 years 5                | SG0_02_GEN   | SG0_49_PHY | SG0_02_GEN   | SG0_49_PHY |
|    | months 12 days)                             | SG0_41_EAT   | SG0_50_PHY | SG0_41_EAT   | SG0_50_PHY |
|    | Gender: Girl                                | SG0_42_EAT   |            | SG0_42_EAT   |            |
|    | <i>Weight:</i> 30 kg                        | SG0_43_EAT   |            | SG0_43_EAT   |            |
|    | <i>Height:</i> 122 cm                       | SG0_44_EAT   |            | SG0_44_EAT   |            |
|    | Waist Circumference: 60 cm                  | SG0_45_EAT   |            | SG0_45_EAT   |            |
|    | Head Circumference: 43 cm                   | SG0_46_EAT   |            | SG0_46_EAT   |            |
|    | Health Risk : Yes                           | SG0_47_EAT   |            | SG0_47_EAT   |            |
|    | <b><i>BMI</i></b> : 20.16 kg/m <sup>2</sup> | SG0_48_EAT   |            | SG0_48_EAT   |            |
|    | <b>BMI Z-Score:</b> 1.69                    |              |            |              |            |
|    | BMI Percentile: 95.45                       |              |            |              |            |

| 16 | Decimal Age: 13.72                          | SG0_41_EAT | SG0_49_PHY | SG0_41_EAT | SG0_49_PHY |
|----|---|------------|------------|------------|------------|
|    | Gender: Boy                                 | SG0_42_EAT | SG0_50_PHY | SG0_42_EAT | SG0_50_PHY |
|    | <i>Weight:</i> 60.35 kg                     | SG0_43_EAT |            | SG0_43_EAT |            |
|    | <i>Height:</i> 168.3 cm                     | SG0_44_EAT |            | SG0_44_EAT |            |
|    | Waist Circumference: -                      | SG0_45_EAT |            | SG0_45_EAT |            |
|    | Head Circumference: -                       | SG0_46_EAT |            | SG0_46_EAT |            |
|    | <b>BMI:</b> 21.31 kg/m <sup>2</sup>         | SG0_47_EAT |            | SG0_47_EAT |            |
|    | <b>BMI Z-Score:</b> 0.30                    | SG0_48_EAT |            | SG0_48_EAT |            |
|    | BMI Percentile: 61.79                       |            |            |            |            |
|    |   |            |            |            |            |
| 17 | Decimal Age: 12.34                          | SG0_03_GEN | SG0_46_EAT | SG0_03_GEN | SG0_46_EAT |
|    | Gender: Boy                                 | SG0_41_EAT | SG0_47_EAT | SG0_41_EAT | SG0_47_EAT |
|    | Weight: 59.25 kg                            | SG0_42_EAT | SG0_48_EAT | SG0_42_EAT | SG0_48_EAT |
|    | <i>Height:</i> 155 cm                       | SG0_43_EAT | SG0_49_PHY | SG0_43_EAT | SG0_49_PHY |
|    | <b><i>BMI</i></b> : 24.66 kg/m <sup>2</sup> | SG0_44_EAT | SG0_50_PHY | SG0_44_EAT | SG0_50_PHY |
|    | <b>BMI Z-Score:</b> 1.34                    | SG0_45_EAT |            | SG0_45_EAT |            |
|    | BMI Percentile: 90.99                       |            |            |            |            |
| 18 | Decimal Age: 13.58                          | SG0_01_GEN |            | SG0_01_GEN |            |
|    | Gender: Boy                                 |            |            | SG0_02_DEV |            |
|    | Weight: 30 kg                               |            |            |            |            |
|    | Height: 140 cm                              |            |            |            |            |
|    | <b><i>BMI</i></b> : $15.30 \text{ kg/m}^2$  |            |            |            |            |
|    | <b>BMI Z-Score:</b> -2.02                   |            |            |            |            |
|    | BMI Percentile: 2.17                        |            |            |            |            |

| 19 | Decimal Age: 8                              | SG0_02_GEN               | SG0_02_GEN               |
|----|---|--------------------------|--------------------------|
|    | Gender: Girl                                | SG1_01_EAT               | SG1_01_EAT               |
|    | Weight: 48 kg                               | SG1_02_EAT               | SG1_02_EAT               |
|    | <i>Height:</i> 140.5 cm                     | SG1_03_EAT               | SG1_03_EAT               |
|    | <b>BMI:</b> 24.32 kg/m <sup>2</sup>         | SG1_05_EAT               | SG1_04_EAT               |
|    | <b>BMI Z-Score:</b> 2.44                    | SG1_04_EAT<br>SG1_05_EAT | SG1_04_EAT<br>SG1_05_EAT |
|    |   |                          |                          |
|    | BMI Percentile: 99.27                       | SG1_06_PHY               | SG1_06_PHY               |
|    |   | SG1_07_PHY               | SG1_07_PHY               |
| 20 | Decimal Age: 11.73                          | SG0_02_GEN               | SG0_02_GEN               |
|    | Gender: Boy                                 | SG1_01_EAT               | SG1_03_EAT               |
|    | <i>Weight:</i> 57.3 kg                      | SG1_02_EAT               | SG1_04_EAT               |
|    | <i>Height:</i> 144 cm                       | SG1_03_EAT               | SG1_05_EAT               |
|    | <b>BMI:</b> 27.63 kg/m <sup>2</sup>         | SG1_04_EAT               | SG1_06_PHY               |
|    | <b>BMI Z-Score:</b> 2.00                    | SG1_05_EAT               | SG1_07_PHY               |
|    | BMI Percentile: 97.72                       | SG1_06_PHY               |                          |
|    |   | SG1_07_PHY               |                          |
| 21 | Decimal Age: 13.83                          | SG0_02_GEN               | SG0_02_GEN               |
|    | Gender: Boy                                 | SG1_01_EAT               | SG1_01_EAT               |
|    | Weight: 72.15 kg                            | SG1_02_EAT               | SG1_02_EAT               |
|    | <i>Height:</i> 154.5 cm                     | SG1_03_EAT               | SG1_03_EAT               |
|    | <b><i>BMI</i></b> : $30.23 \text{ kg/m}^2$  | SG1_04_EAT               | SG1_04_EAT               |
|    | <b>BMI Z-Score:</b> 2.25                    | SG1_05_EAT               | SG1_05_EAT               |
|    | BMI Percentile: 98.78                       | SG1_06_PHY               | SG1_06_PHY               |
|    |   | SG1_07_PHY               | SG1_07_PHY               |
| 22 | Decimal Age: 5.41                           | SG0_02_GEN               | SG0_02_GEN               |
|    | Gender: Girl                                | SG1_01_EAT               | SG1_01_EAT               |
|    | Weight: 29.9 kg                             | SG1_02_EAT               | SG1_02_EAT               |
|    | <i>Height:</i> 106.2 cm                     | SG1_03_EAT               | SG1_03_EAT               |
|    | <b><i>BMI</i></b> : 26.51 kg/m <sup>2</sup> | SG1_04_EAT               | SG1_04_EAT               |

|    | <b>BMI Z-Score:</b> 3.53                    | SG1_05_EAT | SG1_05_EAT |
|----|---|------------|------------|
|    | BMI Percentile: 99.98                       | SG1_06_PHY | SG1_06_PHY |
|    |   | SG1_07_PHY | SG1_07_PHY |
|    |   |            |            |
| 23 | Decimal Age: 6.04                           | SG0_02_GEN | SG0_02_GEN |
|    | Gender: Girl                                | SG1_01_EAT | SG1_01_EAT |
|    | <i>Weight:</i> 48.6 kg                      | SG1_02_EAT | SG1_02_EAT |
|    | <i>Height:</i> 135 cm                       | SG1_03_EAT | SG1_03_EAT |
|    | <b><i>BMI</i></b> : 26.67 kg/m <sup>2</sup> | SG1_04_EAT | SG1_04_EAT |
|    | <b>BMI Z-Score:</b> 3.22                    | SG1_05_EAT | SG1_05_EAT |
|    | BMI Percentile: 99.94                       | SG1_06_PHY | SG1_06_PHY |
|    |   | SG1_07_PHY | SG1_07_PHY |
| 24 | Decimal Age: 6.20                           | SG0_02_GEN | SG0_02_GEN |
|    | Gender: Girl                                | SG1_01_EAT | SG1_01_EAT |
|    | Weight: 29.9 kg                             | SG1_02_EAT | SG1_02_EAT |
|    | <i>Height:</i> 106.2 cm                     | SG1_03_EAT | SG1_03_EAT |
|    | <b><i>BMI</i></b> : 26.51 kg/m <sup>2</sup> | SG1_04_EAT | SG1_04_EAT |
|    | <b>BMI Z-Score:</b> 3.17                    | SG1_05_EAT | SG1_05_EAT |
|    | BMI Percentile: 99.92                       | SG1_06_PHY | SG1_06_PHY |
|    |   | SG1_07_PHY | SG1_07_PHY |
| 25 | Decimal Age: 11.30                          | SG0_02_GEN | SG0_02_GEN |
|    | Gender: Girl                                | SG1_01_EAT | SG1_01_EAT |
|    | Weight: 69.15 kg                            | SG1_02_EAT | SG1_02_EAT |
|    | <i>Height:</i> 154 cm                       | SG1_03_EAT | SG1_03_EAT |
|    | <b><i>BMI</i></b> : 29.16 kg/m <sup>2</sup> | SG1_04_EAT | SG1_04_EAT |
|    | <b>BMI Z-Score:</b> 2.58                    | SG1_05_EAT | SG1_05_EAT |
|    | BMI Percentile: 99.51                       | SG1_06_PHY | SG1_06_PHY |
|    |   | SG1_07_PHY | SG1_07_PHY |

| 26 | Decimal Age: 12.00                          | SG0_02_GEN | SG0_02_GEN |
|----|---|------------|------------|
|    | Gender: Boy                                 | SG1_01_EAT | SG1_01_EAT |
|    | Weight: 64 kg                               | SG1_02_EAT | SG1_02_EAT |
|    | <i>Height:</i> 147.5 cm                     | SG1_03_EAT | SG1_03_EAT |
|    | <b>BMI:</b> 29.49 kg/m <sup>2</sup>         | SG1_04_EAT | SG1_04_EAT |
|    | <b>BMI Z-Score:</b> 2.22                    | SG1_05_EAT | SG1_05_EAT |
|    | <b>BMI Percentile:</b> 98.68                | SG1_06_PHY | SG1_06_PHY |
|    |   | SG1_07_PHY | SG1_07_PHY |
| 27 | Decimal Age: 13.60                          | SG0_02_GEN | SG0_02_GEN |
|    | Gender: Boy                                 | SG1_01_EAT | SG1_01_EAT |
|    | Weight: 78.15 kg                            | SG1_02_EAT | SG1_02_EAT |
|    | Height: 155 cm                              | SG1_03_EAT | SG1_03_EAT |
|    | <b><i>BMI</i></b> : $32.53 \text{ kg/m}^2$  | SG1_04_EAT | SG1_04_EAT |
|    | <b>BMI Z-Score:</b> 2.62                    | SG1_05_EAT | SG1_05_EAT |
|    | BMI Percentile: 99.56                       | SG1_06_PHY | SG1_06_PHY |
|    |   | SG1_07_PHY | SG1_07_PHY |
| 28 | Decimal Age: 6.26                           | SG0_02_GEN | SG0_02_GEN |
|    | Gender: Girl                                | SG1_01_EAT | SG1_01_EAT |
|    | <i>Weight:</i> 34.6 kg                      | SG1_02_EAT | SG1_02_EAT |
|    | Height: 127.5 cm                            | SG1_03_EAT | SG1_03_EAT |
|    | <b><i>BMI</i></b> : 21.28 kg/m <sup>2</sup> | SG1_04_EAT | SG1_04_EAT |
|    | <b>BMI Z-Score:</b> 2.21                    | SG1_05_EAT | SG1_05_EAT |
|    | BMI Percentile: 98.64                       | SG1_06_PHY | SG1_06_PHY |
|    |   | SG1_07_PHY | SG1_07_PHY |

| 29 | Decimal Age: 10.07                          | SG0_02_GEN   | SG0_02_GEN   |
|----|---|--------------|--------------|
|    | Gender: Girl                                | SG1_01_EAT   | SG1_01_EAT   |
|    | <i>Weight:</i> 68.2 kg                      | SG1_02_EAT   | SG1_02_EAT   |
|    | Height: 161 cm                              | SG1_03_EAT   | SG1_03_EAT   |
|    | <b><i>BMI</i></b> : 26.31 kg/m <sup>2</sup> | SG1_04_EAT   | SG1_04_EAT   |
|    | <b>BMI Z-Score:</b> 2.41                    | SG1_05_EAT   | SG1_05_EAT   |
|    | BMI Percentile: 99.20                       | SG1_06_PHY   | SG1_06_PHY   |
|    |   | SG1_07_PHY   | SG1_07_PHY   |
| 30 | Decimal Age: 6.13                           | SG0_22_INT_F | SG0_22_INT_F |
|    | Gender: Girl                                | SG0_41_EAT   | SG0_41_EAT   |
|    | <i>Weight:</i> 20.10 kg                     | SG0_42_EAT   | SG0_42_EAT   |
|    | <i>Height:</i> 118 cm                       | SG0_43_EAT   | SG0_43_EAT   |
|    | <b><i>BMI</i></b> : 14.44 kg/m <sup>2</sup> | SG0_44_EAT   | SG0_44_EAT   |
|    | <b>BMI Z-Score:</b> -0.72                   | SG0_45_EAT   | SG0_45_EAT   |
|    | BMI Percentile: 23.58                       | SG0_46_EAT   | SG0_46_EAT   |
|    |   | SG0_47_EAT   | SG0_47_EAT   |
|    |   | SG0_48_EAT   | SG0_48_EAT   |
|    |   | SG0_49_PHY   | SG0_49_PHY   |
|    |   | SG0_50_PHY   | SG0_50_PHY   |
| 31 | Decimal Age: 13.31                          | SG0_02_GEN   | SG0_02_GEN   |
|    | Gender: Boy                                 | SG1_01_EAT   | SG1_01_EAT   |
|    | Weight: 135.1 kg                            | SG1_02_EAT   | SG1_02_EAT   |
|    | <i>Height:</i> 180 cm                       | SG1_03_EAT   | SG1_03_EAT   |
|    | <b><i>BMI</i></b> : 41.70 kg/m <sup>2</sup> | SG1_04_EAT   | SG1_04_EAT   |
|    | <b>BMI Z-Score:</b> 3.69                    | SG1_05_EAT   | SG1_05_EAT   |
|    | BMI Percentile: 99.98                       | SG1_06_PHY   | SG1_06_PHY   |
|    |   | SG1_07_PHY   | SG1_07_PHY   |

| 32 | Decimal Age: 11.12                          | SG0_02_GEN | SG0_02_GEN            |
|----|---|------------|-----------------------|
|    | Gender: Girl                                | SG1_01_EAT | SG1_01_EAT            |
|    | <i>Weight:</i> 57.4 kg                      | SG1_02_EAT | SG1_02_EAT            |
|    | <i>Height:</i> 156 cm                       | SG1_03_EAT | SG1_03_EAT            |
|    | <b>BMI:</b> 23.59 kg/m <sup>2</sup>         | SG1_04_EAT | SG1_04_EAT            |
|    | <b>BMI Z-Score:</b> 1.96                    | SG1_05_EAT | SG1_05_EAT            |
|    | BMI Percentile: 97.50                       | SG1_06_PHY | SG1_06_PHY            |
|    |   | SG1_07_PHY | SG1_07_PHY            |
| 33 | Decimal Age: 12.64                          | SG0_02_GEN | SG0_02_GEN            |
|    | Gender: Boy                                 | SG1_01_EAT | SG1_01_EAT            |
|    | <i>Weight:</i> 79.35 kg                     | SG1_02_EAT | SG1_02_EAT            |
|    | <i>Height:</i> 164.3 cm                     | SG1_03_EAT | SG1_03_EAT            |
|    | <b><i>BMI</i></b> : 29.39 kg/m <sup>2</sup> | SG1_04_EAT | SG1_04_EAT            |
|    | <b>BMI Z-Score:</b> 2.19                    | SG1_05_EAT | SG1_05_EAT            |
|    | BMI Percentile: 98.60                       | SG1_06_PHY | SG1_06_PHY            |
|    |   | SG1_07_PHY | SG1_07_PHY            |
| 34 | Decimal Age: 13.45                          | SG0_41_EAT | SG0_03_GEN SG0_50_PHY |
|    | Gender: Boy                                 | SG0_42_EAT | SG0_41_EAT            |
|    | Weight: 62 kg                               | SG0_43_EAT | SG0_42_EAT            |
|    | <i>Height:</i> 159 cm                       | SG0_44_EAT | SG0_43_EAT            |
|    | <b><i>BMI</i></b> : 24.52 kg/m <sup>2</sup> | SG0_45_EAT | SG0_44_EAT            |
|    | <b>BMI Z-Score:</b> 1.18                    | SG0_46_EAT | SG0_45_EAT            |
|    | BMI Percentile: 88.0                        | SG0_47_EAT | SG0_46_EAT            |
|    |   | SG0_48_EAT | SG0_47_EAT            |
|    |   | SG0_49_PHY | SG0_48_EAT            |
|    |   | SG0_50_PHY | SG0_49_PHY            |

| 35 | Decimal Age: 9.92                           | SG0_02_GEN              | SG0_02_GEN              |
|----|---|-------------------------|-------------------------|
|    | Gender: Boy                                 | SG1_01_EAT              | SG1_01_EAT              |
|    | <i>Weight:</i> 47.2 kg                      | SG1_02_EAT              | SG1_02_EAT              |
|    | <i>Height:</i> 138 cm                       | SG1_03_EAT              | SG1_03_EAT              |
|    | <b><i>BMI</i></b> : 24.78 kg/m <sup>2</sup> | SG1_04_EAT              | SG1_04_EAT              |
|    | <b>BMI Z-Score:</b> 2.11                    | SG1_05_EAT              | SG1_05_EAT              |
|    | BMI Percentile: 98.26                       | SG1_06_PHY              | SG1_06_PHY              |
|    |   | SG1_07_PHY              | SG1_07_PHY              |
| 36 | Decimal Age: 10.47                          | SG0_24_INT_F SG0_50_PHY | SG0_05_DEV SG0_49_PHY   |
|    | Gender: Girl                                | SG0_41_EAT              | SG0_24_INT_F SG0_50_PHY |
|    | Weight: 35 kg                               | SG0_42_EAT              | SG0_41_EAT              |
|    | <i>Height:</i> 150 cm                       | SG0_43_EAT              | SG0_42_EAT              |
|    | <b><i>BMI</i></b> : 15.56 kg/m <sup>2</sup> | SG0_44_EAT              | SG0_43_EAT              |
|    | <b>BMI Z-Score:</b> -0.87                   | SG0_45_EAT              | SG0_44_EAT              |
|    | BMI Percentile: 19.22                       | SG0_46_EAT              | SG0_45_EAT              |
|    |   | SG0_47_EAT              | SG0_46_EAT              |
|    |   | SG0_48_EAT              | SG0_47_EAT              |
|    |   | SG0_49_PHY              | SG0_48_EAT              |
| 37 | Decimal Age: 12.37                          | SG0_02_GEN              | SG0_02_GEN              |
|    | Gender: Boy                                 | SG1_01_EAT              | SG1_01_EAT              |
|    | Weight: 79.6 kg                             | SG1_02_EAT              | SG1_02_EAT              |
|    | <i>Height:</i> 165 cm                       | SG1_03_EAT              | SG1_03_EAT              |
|    | <i>BMI</i> : 29.24 kg/m <sup>2</sup>        | SG1_04_EAT              | SG1_04_EAT              |
|    | <b>BMI Z-Score:</b> 2.17                    | SG1_05_EAT              | SG1_05_EAT              |
|    | BMI Percentile: 98.54                       | SG1_06_PHY              | SG1_06_PHY              |
|    |   | SG1_07_PHY              | SG1_07_PHY              |

| 38 | Decimal Age: 12.50                          | SG0_02_GEN | SG0_02_GEN |
|----|---|------------|------------|
|    | Gender: Boy                                 | SG1_01_EAT | SG1_01_EAT |
|    | Weight: 89 kg                               | SG1_02_EAT | SG1_02_EAT |
|    | <i>Height:</i> 153.5 cm                     | SG1_03_EAT | SG1_03_EAT |
|    | <b><i>BMI</i></b> : 37.77 kg/m <sup>2</sup> | SG1_04_EAT | SG1_04_EAT |
|    | <b>BMI Z-Score:</b> 3.27                    | SG1_05_EAT | SG1_05_EAT |
|    | BMI Percentile: 99.95                       | SG1_06_PHY | SG1_06_PHY |
|    |   | SG1_07_PHY | SG1_07_PHY |
| 39 | Decimal Age: 7.98                           | SG0_02_GEN | SG0_02_GEN |
|    | Gender: Girl                                | SG1_01_EAT | SG1_01_EAT |
|    | <i>Weight :</i> 44.8 kg                     | SG1_02_EAT | SG1_02_EAT |
|    | <i>Height:</i> 140 cm                       | SG1_03_EAT | SG1_03_EAT |
|    | <b><i>BMI</i></b> : 22.86 kg/m <sup>2</sup> | SG1_04_EAT | SG1_04_EAT |
|    | <b>BMI Z-Score:</b> 2.19                    | SG1_05_EAT | SG1_05_EAT |
|    | BMI Percentile: 98.60                       | SG1_06_PHY | SG1_06_PHY |
|    |   | SG1_07_PHY | SG1_07_PHY |
| 40 | Decimal Age: 8.69                           | SG0_02_GEN | SG0_02_GEN |
|    | Gender: Girl                                | SG1_01_EAT | SG1_01_EAT |
|    | <i>Weight:</i> 54.5 kg                      | SG1_02_EAT | SG1_02_EAT |
|    | <i>Height:</i> 140 cm                       | SG1_03_EAT | SG1_03_EAT |
|    | <b><i>BMI</i></b> : 27.80 kg/m <sup>2</sup> | SG1_04_EAT | SG1_04_EAT |
|    | <b>BMI Z-Score:</b> 2.79                    | SG1_05_EAT | SG1_05_EAT |
|    | BMI Percentile: 99.74                       | SG1_06_PHY | SG1_06_PHY |
|    |   | SG1_07_PHY | SG1_07_PHY |

| 41 | Decimal Age: 9.46                           | SG0_02_GEN            | SG0_02_GEN            |
|----|---|-----------------------|-----------------------|
|    | Gender: Girl                                | SG1_01_EAT            | SG1_01_EAT            |
|    | <i>Weight:</i> 50 kg                        | SG1_02_EAT            | SG1_02_EAT            |
|    | Height: 135 cm                              | SG1_03_EAT            | SG1_03_EAT            |
|    | <b><i>BMI</i></b> : 27.43 kg/m <sup>2</sup> | SG1_04_EAT            | SG1_04_EAT            |
|    | <b>BMI Z-Score:</b> 2.61                    | SG1_05_EAT            | SG1_05_EAT            |
|    | BMI Percentile: 99.55                       | SG1_06_PHY            | SG1_06_PHY            |
|    |   | SG1_07_PHY            | SG1_07_PHY            |
| 42 | Decimal Age: 8.23                           | SG0_02_GEN SG1_07_PHY | SG0_02_GEN SG1_07_PHY |
|    | Gender: Girl                                | SG1_01_EAT            | SG1_01_EAT            |
|    | <i>Weight:</i> 66.9 kg                      | SG1_02_EAT            | SG1_02_EAT            |
|    | Height: 144 cm                              | SG1_03_EAT            | SG1_03_EAT            |
|    | <b><i>BMI</i></b> : $32.26 \text{ kg/m}^2$  | SG1_04_EAT            | SG1_04_EAT            |
|    | <b>BMI Z-Score:</b> 3.29                    | SG1_05_EAT            | SG1_05_EAT            |
|    | BMI Percentile: 99.95                       | SG1_06_PHY            | SG1_06_PHY            |
| 43 | Decimal Age: 10                             | SG0_03_GEN            | SG0_03_GEN            |
|    | Gender: Boy                                 | SG0_24_INT_M          | SG0_41_EAT            |
|    | <i>Weight:</i> 39.5 kg                      | SG0_41_EAT            | SG0_42_EAT            |
|    | <i>Height:</i> 139.5 cm                     | SG0_42_EAT            | SG0_43_EAT            |
|    | <b><i>BMI</i></b> : $20.30 \text{ kg/m}^2$  | SG0_43_EAT            | SG0_44_EAT            |
|    | <b>BMI Z-Score:</b> 1.11                    | SG0_44_EAT            | SG0_45_EAT            |
|    | BMI Percentile: 86.65                       | SG0_45_EAT            | SG0_46_EAT            |
|    |   | SG0_46_EAT            | SG0_47_EAT            |
|    |   | SG0_47_EAT            | SG0_48_EAT            |
|    |   | SG0_48_EAT            | SG0_49_PHY            |
|    |   | SG0_49_PHY            | SG0_50_PHY            |
|    |   | SG0_50_PHY            |                       |

| 44 | Decimal Age: 8.62                           | SG0_02_GEN   | SG0_02_GEN              |
|----|---|--------------|-------------------------|
|    | Gender: Girl                                | SG1_01_EAT   | SG1_01_EAT              |
|    | <i>Weight:</i> 46.5 kg                      | SG1_02_EAT   | SG1_02_EAT              |
|    | <i>Height:</i> 140.5 cm                     | SG1_03_EAT   | SG1_03_EAT              |
|    | <b><i>BMI</i></b> : 23.56 kg/m <sup>2</sup> | SG1_04_EAT   | SG1_04_EAT              |
|    | <b>BMI Z-Score:</b> 2.18                    | SG1_05_EAT   | SG1_05_EAT              |
|    | BMI Percentile: 98.57                       | SG1_06_PHY   | SG1_06_PHY              |
|    |   | SG1_07_PHY   | SG1_07_PHY              |
| 45 | Decimal Age: 5.32                           | SG0_02_GEN   | SG0_02_GEN              |
|    | Gender: Girl                                | SG1_01_EAT   | SG1_01_EAT              |
|    | <i>Weight:</i> 25.05 kg                     | SG1_02_EAT   | SG1_02_EAT              |
|    | <i>Height:</i> 108.7 cm                     | SG1_03_EAT   | SG1_03_EAT              |
|    | <b><i>BMI</i></b> : 21.20 kg/m <sup>2</sup> | SG1_04_EAT   | SG1_04_EAT              |
|    | <b>BMI Z-Score:</b> 2.48                    | SG1_05_EAT   | SG1_05_EAT              |
|    | BMI Percentile: 99.34                       | SG1_06_PHY   | SG1_06_PHY              |
|    |   | SG1_07_PHY   | SG1_07_PHY              |
| 46 | Decimal Age: 10.5                           | SG0_24_INT_M | SG0_24_INT_M SG0_03_GEN |
|    | Gender: Boy                                 | SG0_41_EAT   | SG0_41_EAT              |
|    | Weight: 36.15 kg                            | SG0_42_EAT   | SG0_42_EAT              |
|    | <i>Height:</i> 146 cm                       | SG0_43_EAT   | SG0_43_EAT              |
|    | <b><i>BMI</i></b> : 16.95 kg/m <sup>2</sup> | SG0_44_EAT   | SG0_44_EAT              |
|    | <b>BMI Z-Score:</b> -0.28                   | SG0_45_EAT   | SG0_45_EAT              |
|    | BMI Percentile: 38.97                       | SG0_46_EAT   | SG0_46_EAT              |
|    |   | SG0_47_EAT   | SG0_47_EAT              |
|    |   | SG0_48_EAT   | SG0_48_EAT              |
|    |   | SG0_49_PHY   | SG0_49_PHY              |
|    |   | SG0_50_PHY   | SG0_50_PHY              |

| 47 | Decimal Age: 8.1                            | SG0_02_GEN | SG0_02_GEN |
|----|---|------------|------------|
|    | Gender: Girl                                | SG1_01_EAT | SG1_01_EAT |
|    | <i>Weight:</i> 43.95 kg                     | SG1_02_EAT | SG1_02_EAT |
|    | Height: 145 cm                              | SG1_03_EAT | SG1_03_EAT |
|    | <b><i>BMI</i></b> : 20.90 kg/m <sup>2</sup> | SG1_04_EAT | SG1_04_EAT |
|    | <b>BMI Z-Score:</b> 1.75                    | SG1_05_EAT | SG1_05_EAT |
|    | BMI Percentile: 95.99                       | SG1_06_PHY | SG1_06_PHY |
|    |   | SG1_07_PHY | SG1_07_PHY |
| 48 | Decimal Age: 14.09                          | SG0_41_EAT | SG0_41_EAT |
|    | Gender: Boy                                 | SG0_42_EAT | SG0_42_EAT |
|    | <i>Weight:</i> 65.5 kg                      | SG0_43_EAT | SG0_43_EAT |
|    | <i>Height:</i> 160 cm                       | SG0_44_EAT | SG0_44_EAT |
|    | <b><i>BMI</i></b> : 25.59 kg/m <sup>2</sup> | SG0_45_EAT | SG0_45_EAT |
|    | <b>BMI Z-Score:</b> 1.35                    | SG0_46_EAT | SG0_46_EAT |
|    | BMI Percentile: 91.0                        | SG0_47_EAT | SG0_47_EAT |
|    |   | SG0_48_EAT | SG0_48_EAT |
|    |   | SG0_49_PHY | SG0_49_PHY |
|    |   | SG0_50_PHY | SG0_50_PHY |
| 49 | Decimal Age: 8.73                           | SG0_02_GEN | SG0_02_GEN |
|    | Gender: Girl                                | SG1_01_EAT | SG1_01_EAT |
|    | <i>Weight:</i> 32.85 kg                     | SG1_02_EAT | SG1_02_EAT |
|    | <i>Height:</i> 125.5 cm                     | SG1_03_EAT | SG1_03_EAT |
|    | <b><i>BMI</i></b> : 20.86 kg/m <sup>2</sup> | SG1_04_EAT | SG1_04_EAT |
|    | <b>BMI Z-Score:</b> 1.66                    | SG1_05_EAT | SG1_05_EAT |
|    | BMI Percentile: 95.15                       | SG1_06_PHY | SG1_06_PHY |
|    |   | SG1_07_PHY | SG1_07_PHY |

| Gender: Girl         SG1_01_EAT         SG1_01_EAT           Weight:         85.95 kg         SG1_02_EAT         SG1_02_EAT           Height:         161 cm         SG1_03_EAT         SG1_04_EAT           BMI:         33.16 kg/m²         SG1_04_EAT         SG1_04_EAT           BMI:         23.16 kg/m²         SG1_06_PHY         SG1_06_PHY           BMI Percentile:         99.93         SG1_06_PHY         SG1_07_PHY           SG1_07_PHY         SG1_07_PHY         SG1_07_PHY           S1         Decimal Age:         9.46         SG0_02_GEN           Gender: Girl         SG1_01_EAT         SG1_01_EAT           Weight:         52.2 kg         SG1_02_EAT         SG1_03_EAT           BMI:         33.16 kg/m²         SG1_04_EAT         SG1_03_EAT           BMI:         33.16 kg/m²         SG1_04_EAT         SG1_04_EAT           BMI:         33.16 kg/m²         SG1_04_EAT         SG1_04_EAT           BMI:         33.16 kg/m²         SG1_06_PHY         SG1_06_PHY           BMI Percentile:         99.94         SG1_05_EAT         SG1_06_PHY           BMI Percentile:         99.94         SG1_07_PHY         SG1_06_PHY           SG1_07_PHY         SG1_06_PHY         SG1_07_PHY<    | 50 | Desimal Ages 10.76                          | SCO 02 CEN | SCO 02 CEN |
|---|----|---|------------|------------|
| Weight:         85.95 kg         SG1_02_EAT         SG1_03_EAT           Bight:         161 cm         SG1_03_EAT         SG1_04_EAT           BMI:         33.16 kg/m²         SG1_04_EAT         SG1_04_EAT           BMI Z-Score:         3.18         SG1_05_EAT         SG1_06_PHY           BMI Percentile:         99.93         SG1_06_PHY         SG1_06_PHY           SG1_07_PHY         SG1_07_PHY         SG1_01_EAT           Weight:         52.2 kg         SG1_02_EAT         SG1_02_EAT           Height:         145.5 cm         SG1_02_EAT         SG1_02_EAT           BMI Z-Score:         3.2 kg         SG1_01_EAT         SG1_02_EAT           Weight:         52.2 kg         SG1_02_EAT         SG1_03_EAT           BMI Z-Score:         3.24         SG1_04_EAT         SG1_04_EAT           BMI Z-Score:         3.24         SG1_06_PHY         SG1_06_PHY           BMI Percentile:         99.94         SG1_06_PHY         SG1_06_PHY           SG1_07_PHY         SG1_07_PHY         SG1_06_PHY         SG1_07_PHY           SG1_07_PHY         SG1_07_PHY         SG1_06_PHY         SG1_06_PHY           SG1_07_PHY         SG1_01_EAT         SG1_01_EAT         SG1_01_EAT           SG1_    | 50 | Decimal Age: 10.76                          | SG0_02_GEN | SG0_02_GEN |
| Height:         161 cm         SG1_03_EAT         SG1_03_EAT           BMI:         33.16 kg/m <sup>2</sup> SG1_04_EAT         SG1_04_EAT           BMI Z-Score:         3.18         SG1_05_EAT         SG1_06_PHY           BMI Percentile:         99.93         SG1_06_PHY         SG1_07_PHY           S1         Decimal Age:         9.46         SG0_02_GEN           Gender:         Girl         SG1_01_EAT         SG1_01_EAT           Weight:         52.2 kg         SG1_02_EAT         SG1_02_EAT           BMI Z-Score:         3.24         SG1_02_EAT         SG1_03_EAT           BMI:         33.16 kg/m <sup>2</sup> SG1_04_EAT         SG1_02_EAT           Weight:         52.2 kg         SG1_04_EAT         SG1_04_EAT           BMI Z-Score:         3.24         SG1_05_EAT         SG1_05_EAT           BMI Z-Score:         3.24         SG1_05_EAT         SG1_06_PHY           SG1_07_PHY         SG1_06_PHY         SG1_07_PHY         SG1_07_PHY           S2         Decimal Age:         6.82         SG0_02_GEN         SG0_02_GEN           Gender:         Girl         SG1_01_EAT         SG1_01_EAT         SG1_01_EAT           Weight:         31.3 kg         SG1_02_EAT         SG1_02_ |    |   |            |            |
| BMI: 33.16 kg/m <sup>2</sup> SG1_04_EAT         SG1_04_EAT           BMI Z-Score: 3.18         SG1_05_EAT         SG1_05_EAT           BMI Percentile: 99.93         SG1_06_PHY         SG1_06_PHY           SG1_07_PHY         SG1_07_PHY         SG1_01_EAT           SG1_01_EAT         SG1_02_EAT         SG1_02_EAT           Weight: 52.2 kg         SG1_02_EAT         SG1_03_EAT           BMI 2-Score: 3.24         SG1_05_EAT         SG1_04_EAT           BMI 2-Score: 3.24         SG1_05_EAT         SG1_04_EAT           BMI 2-Score: 3.24         SG1_05_EAT         SG1_05_EAT           BMI Percentile: 99.94         SG1_06_PHY         SG1_06_PHY           SG1_01_EAT         SG1_04_EAT         SG1_04_EAT           BMI 2-Score: 3.24         SG1_05_EAT         SG1_05_EAT           BMI Percentile: 99.94         SG1_06_PHY         SG1_06_PHY           SG1_07_PHY         SG1_07_PHY         SG1_06_PHY           SG1_07_PHY         SG1_01_EAT         SG1_01_EAT           BMI Percentile: 99.94         SG1_01_EAT         SG1_01_EAT           Weight: 31.3 kg         SG1_02_EAT         SG1_02_EAT   |    | Weight: 85.95 kg                            | SG1_02_EAT | SG1_02_EAT |
| BMI Z-Score:         3.18         SG1_05_EAT         SG1_06_PHY           BMI Percentile:         99.93         SG1_06_PHY         SG1_06_PHY           SG1_07_PHY         SG1_07_PHY         SG1_07_PHY           S1         Decimal Age:         9.46         SG0_02_GEN           Gender:         Girl         SG1_01_EAT         SG1_01_EAT           Weight:         52.2 kg         SG1_02_EAT         SG1_02_EAT           Height:         145.5 cm         SG1_03_EAT         SG1_03_EAT           BMI Z-Score:         3.24         SG1_05_EAT         SG1_04_EAT           BMI Percentile:         99.94         SG1_06_PHY         SG1_06_PHY           SG1_07_PHY         SG1_07_PHY         SG1_06_PHY           SG1_07_PHY         SG1_01_EAT         SG1_00_EAT           BMI Z-Score:         3.24         SG1_06_PHY         SG1_06_PHY           SG1_07_PHY         SG1_07_PHY         SG1_07_PHY         SG1_07_PHY           S2         Decimal Age:         6.82         SG0_02_GEN         SG1_01_EAT           Weight:         31.3 kg         SG1_02_EAT         SG1_02_EAT         SG1_02_EAT  |    | <i>Height:</i> 161 cm                       | SG1_03_EAT | SG1_03_EAT |
| BMI Percentile: 99.93       SG1_06_PHY<br>SG1_07_PHY       SG1_06_PHY<br>SG1_07_PHY         51       Decimal Age: 9.46       SG0_02_GEN         Gender: Girl       SG1_01_EAT       SG1_01_EAT         Weight: 52.2 kg       SG1_02_EAT       SG1_02_EAT         Height: 145.5 cm       SG1_03_EAT       SG1_03_EAT         BMI: 33.16 kg/m²       SG1_04_EAT       SG1_04_EAT         BMI Z-Score: 3.24       SG1_05_EAT       SG1_05_EAT         BMI Percentile: 99.94       SG1_06_PHY       SG1_07_PHY         52       Decimal Age: 6.82       SG0_02_GEN       SG0_02_GEN         Gender: Girl       SG1_01_EAT       SG1_01_EAT         Weight: 31.3 kg       SG1_02_EAT       SG1_02_EAT  |    | <b><i>BMI</i></b> : $33.16 \text{ kg/m}^2$  | SG1_04_EAT | SG1_04_EAT |
| SG1_07_PHY         SG1_07_PHY           51         Decimal Age: 9.46         SG0_02_GEN         SG0_02_GEN           Gender: Girl         SG1_01_EAT         SG1_01_EAT         SG1_02_EAT           Weight: 52.2 kg         SG1_02_EAT         SG1_02_EAT         SG1_03_EAT           Height: 145.5 cm         SG1_04_EAT         SG1_04_EAT         SG1_05_EAT           BMI: 33.16 kg/m²         SG1_05_EAT         SG1_05_EAT         SG1_06_PHY           BMI Percentile: 99.94         SG1_06_PHY         SG1_07_PHY         SG1_07_PHY           52         Decimal Age: 6.82         SG0_02_GEN         SG0_02_GEN           Gender: Girl         SG1_01_EAT         SG1_01_EAT         SG1_01_EAT           Weight: 31.3 kg         SG1_02_EAT         SG1_02_EAT         SG1_02_EAT  |    | <b>BMI Z-Score:</b> 3.18                    | SG1_05_EAT | SG1_05_EAT |
| 51       Decimal Age: 9.46       SG0_02_GEN       SG0_02_GEN         Gender: Girl       SG1_01_EAT       SG1_01_EAT         Weight: 52.2 kg       SG1_02_EAT       SG1_02_EAT         Height: 145.5 cm       SG1_03_EAT       SG1_03_EAT         BMI: 33.16 kg/m²       SG1_04_EAT       SG1_04_EAT         BMI Z-Score: 3.24       SG1_05_EAT       SG1_06_PHY         BMI Percentile: 99.94       SG1_06_PHY       SG1_07_PHY         52       Decimal Age: 6.82       SG0_02_GEN         Gender: Girl       SG1_01_EAT       SG1_01_EAT         Weight: 31.3 kg       SG1_02_EAT       SG1_01_EAT  |    | BMI Percentile: 99.93                       | SG1_06_PHY | SG1_06_PHY |
| Gender: Girl         SG1_01_EAT         SG1_02_EAT           Weight: 52.2 kg         SG1_02_EAT         SG1_02_EAT           Height: 145.5 cm         SG1_03_EAT         SG1_03_EAT           BMI: 33.16 kg/m²         SG1_04_EAT         SG1_05_EAT           BMI Z-Score: 3.24         SG1_05_EAT         SG1_05_EAT           BMI Percentile: 99.94         SG1_06_PHY         SG1_06_PHY           SG1_07_PHY         SG1_07_PHY         SG1_07_PHY           52         Decimal Age: 6.82         SG0_02_GEN         SG1_01_EAT           Weight: 31.3 kg         SG1_01_EAT         SG1_01_EAT  |    |   | SG1_07_PHY | SG1_07_PHY |
| Weight: 52.2 kg         SG1_02_EAT         SG1_02_EAT           Height: 145.5 cm         SG1_03_EAT         SG1_03_EAT           BMI: 33.16 kg/m <sup>2</sup> SG1_04_EAT         SG1_05_EAT           BMI Z-Score: 3.24         SG1_05_EAT         SG1_06_PHY           BMI Percentile: 99.94         SG1_06_PHY         SG1_07_PHY           52         Decimal Age: 6.82         SG0_02_GEN         SG1_01_EAT           Gender: Girl         SG1_01_EAT         SG1_01_EAT         SG1_01_EAT           Weight: 31.3 kg         SG1_02_EAT         SG1_02_EAT         SG1_02_EAT   | 51 | Decimal Age: 9.46                           | SG0_02_GEN | SG0_02_GEN |
| Height:       145.5 cm       SG1_03_EAT       SG1_03_EAT         BMI:       33.16 kg/m²       SG1_04_EAT       SG1_04_EAT         BMI Z-Score:       3.24       SG1_05_EAT       SG1_05_EAT         BMI Percentile:       99.94       SG1_06_PHY       SG1_06_PHY         SG1_07_PHY       SG1_07_PHY       SG1_07_PHY         52       Decimal Age:       6.82       SG0_02_GEN       SG0_02_GEN         Gender:       Girl       SG1_01_EAT       SG1_01_EAT         Weight:       31.3 kg       SG1_02_EAT       SG1_02_EAT  |    | Gender: Girl                                | SG1_01_EAT | SG1_01_EAT |
| BMI:         33.16 kg/m <sup>2</sup> SG1_04_EAT         SG1_05_EAT           BMI Z-Score:         3.24         SG1_05_EAT         SG1_05_EAT           BMI Percentile:         99.94         SG1_06_PHY         SG1_06_PHY           SG1_07_PHY         SG1_07_PHY         SG1_07_PHY           52         Decimal Age:         6.82         SG0_02_GEN           Gender:         Girl         SG1_01_EAT         SG1_01_EAT           Weight:         31.3 kg         SG1_02_EAT         SG1_02_EAT  |    | <i>Weight:</i> 52.2 kg                      | SG1_02_EAT | SG1_02_EAT |
| BMI Z-Score: 3.24         SG1_05_EAT         SG1_06_PHY           BMI Percentile: 99.94         SG1_06_PHY         SG1_06_PHY           SG1_07_PHY         SG1_07_PHY         SG1_07_PHY           52         Decimal Age: 6.82         SG0_02_GEN         SG0_02_GEN           Gender: Girl         SG1_01_EAT         SG1_01_EAT         SG1_01_EAT           Weight: 31.3 kg         SG1_02_EAT         SG1_02_EAT         SG1_02_EAT  |    | <i>Height:</i> 145.5 cm                     | SG1_03_EAT | SG1_03_EAT |
| BMI Percentile:         99.94         SG1_06_PHY<br>SG1_07_PHY         SG1_06_PHY<br>SG1_07_PHY           52         Decimal Age:         6.82         SG0_02_GEN         SG0_02_GEN           Gender:         Girl         SG1_01_EAT         SG1_01_EAT         SG1_02_EAT           Weight:         31.3 kg         SG1_02_EAT         SG1_02_EAT         SG1_02_EAT   |    | <b><i>BMI</i></b> : $33.16 \text{ kg/m}^2$  | SG1_04_EAT | SG1_04_EAT |
| SG1_07_PHY         SG1_07_PHY           52         Decimal Age: 6.82         SG0_02_GEN           Gender: Girl         SG1_01_EAT         SG1_01_EAT           Weight: 31.3 kg         SG1_02_EAT         SG1_02_EAT  |    | <b>BMI Z-Score:</b> 3.24                    | SG1_05_EAT | SG1_05_EAT |
| 52         Decimal Age: 6.82         SG0_02_GEN         SG0_02_GEN           Gender: Girl         SG1_01_EAT         SG1_01_EAT           Weight: 31.3 kg         SG1_02_EAT         SG1_02_EAT   |    | BMI Percentile: 99.94                       | SG1_06_PHY | SG1_06_PHY |
| Gender: Girl         SG1_01_EAT         SG1_01_EAT           Weight: 31.3 kg         SG1_02_EAT         SG1_02_EAT  |    |   | SG1_07_PHY | SG1_07_PHY |
| Weight:         31.3 kg         SG1_02_EAT         SG1_02_EAT   | 52 | Decimal Age: 6.82                           | SG0_02_GEN | SG0_02_GEN |
|   |    | Gender: Girl                                | SG1_01_EAT | SG1_01_EAT |
| Height: 118 cm SG1 03 EAT SG1 03 EAT  |    | <i>Weight:</i> 31.3 kg                      | SG1_02_EAT | SG1_02_EAT |
|   |    | <i>Height:</i> 118 cm                       | SG1_03_EAT | SG1_03_EAT |
| <b>BMI:</b> 22.48 kg/m <sup>2</sup> SG1_04_EAT SG1_04_EAT   |    | <b><i>BMI</i></b> : 22.48 kg/m <sup>2</sup> | SG1_04_EAT | SG1_04_EAT |
| <i>BMI Z-Score:</i> 2.36 SG1_05_EAT SG1_05_EAT  |    | <b>BMI Z-Score:</b> 2.36                    | SG1_05_EAT | SG1_05_EAT |
| <i>BMI Percentile:</i> 99.09 SG1_06_PHY SG1_06_PHY  |    | BMI Percentile: 99.09                       | SG1_06_PHY | SG1_06_PHY |
| SG1_07_PHY SG1_07_PHY   |    |   | SG1_07_PHY | SG1_07_PHY |

| 53 | Decimal Age: 7.54                           | SG0_02_GEN | SG0_02_GEN |
|----|---|------------|------------|
| 55 | -   |            |            |
|    | Gender: Girl                                | SG1_01_EAT | SG1_01_EAT |
|    | Weight: 39.05 kg                            | SG1_02_EAT | SG1_02_EAT |
|    | <i>Height:</i> 136 cm                       | SG1_03_EAT | SG1_03_EAT |
|    | <b><i>BMI</i></b> : 21.11 kg/m <sup>2</sup> | SG1_04_EAT | SG1_04_EAT |
|    | <b>BMI Z-Score:</b> 1.91                    | SG1_05_EAT | SG1_05_EAT |
|    | BMI Percentile: 97.19                       | SG1_06_PHY | SG1_06_PHY |
|    |   | SG1_07_PHY | SG1_07_PHY |
| 54 | Decimal Age: 6.59                           | SG0_02_GEN | SG0_02_GEN |
|    | Gender: Boy                                 | SG1_01_EAT | SG1_01_EAT |
|    | <i>Weight:</i> 58.3 kg                      | SG1_02_EAT | SG1_02_EAT |
|    | <i>Height:</i> 151 cm                       | SG1_03_EAT | SG1_03_EAT |
|    | <b><i>BMI</i></b> : 25.56 kg/m <sup>2</sup> | SG1_04_EAT | SG1_04_EAT |
|    | <b>BMI Z-Score:</b> 3.40                    | SG1_05_EAT | SG1_05_EAT |
|    | BMI Percentile: 99.97                       | SG1_06_PHY | SG1_06_PHY |
|    |   | SG1_07_PHY | SG1_07_PHY |
| 55 | Decimal Age: 16                             | SG0_02_GEN | SG0_02_GEN |
|    | Gender: Girl                                | SG1_01_EAT | SG1_01_EAT |
|    | Weight: 82 kg                               | SG1_02_EAT | SG1_02_EAT |
|    | <i>Height:</i> 171.5 cm                     | SG1_03_EAT | SG1_03_EAT |
|    | <b><i>BMI</i></b> : 27.88 kg/m <sup>2</sup> | SG1_04_EAT | SG1_04_EAT |
|    | <b>BMI Z-Score:</b> 2.10                    | SG1_05_EAT | SG1_05_EAT |
|    | BMI Percentile: 98.21                       | SG1_06_PHY | SG1_06_PHY |
|    |   | SG1_07_PHY | SG1_07_PHY |

| 56 | Decimal Age: 8.08                           | SG0_02_GEN | SG0_02_GEN |
|----|---|------------|------------|
|    | Gender: Girl                                | SG1_01_EAT | SG1_01_EAT |
|    | <i>Weight:</i> 42.2 kg                      | SG1_02_EAT | SG1_02_EAT |
|    | <i>Height:</i> 130 cm                       | SG1_03_EAT | SG1_03_EAT |
|    | <b><i>BMI</i></b> : 24.97 kg/m <sup>2</sup> | SG1_04_EAT | SG1_04_EAT |
|    | <b>BMI Z-Score:</b> 2.53                    | SG1_05_EAT | SG1_05_EAT |
|    | BMI Percentile: 99.43                       | SG1_06_PHY | SG1_06_PHY |
|    |   | SG1_07_PHY | SG1_07_PHY |
| 57 | <b>Decimal Age:</b> 10.59                   | SG0_02_GEN | SG0_02_GEN |
|    | Gender: Girl                                | SG1_01_EAT | SG1_01_EAT |
|    | <i>Weight:</i> 72.25 kg                     | SG1_02_EAT | SG1_02_EAT |
|    | <i>Height:</i> 156.5 cm                     | SG1_03_EAT | SG1_03_EAT |
|    | <b><i>BMI</i></b> : 29.5 kg/m <sup>2</sup>  | SG1_04_EAT | SG1_04_EAT |
|    | <b>BMI Z-Score :</b> 2.72                   | SG1_05_EAT | SG1_05_EAT |
|    | BMI Percentile: 99.67                       | SG1_06_PHY | SG1_06_PHY |
|    |   | SG1_07_PHY | SG1_07_PHY |
| 58 | Decimal Age: 11.08                          | SG0_03_GEN | SG0_03_GEN |
|    | Gender: Girl                                | SG0_35_EAT | SG0_35_EAT |
|    | <i>Weight:</i> 44.4 kg                      | SG0_36_EAT | SG0_36_EAT |
|    | <i>Height:</i> 142.5 cm                     | SG0_37_EAT | SG0_37_EAT |
|    | <b><i>BMI</i></b> : 21.80 kg/m <sup>2</sup> | SG0_38_EAT | SG0_38_EAT |
|    | <b>BMI Z-Score:</b> 1.18                    | SG0_39_EAT | SG0_39_EAT |
|    | BMI Percentile: 88.10                       | SG0_40_EAT | SG0_40_EAT |
|    |   | SG0_41_EAT | SG0_41_EAT |
|    |   | SG0_42_EAT | SG0_42_EAT |
|    |   | SG0_43_PHY | SG0_43_PHY |
|    |   | SG0_44_PHY | SG0_44_PHY |

| 50 | Desimal Ages 14.25                          | SCO 02 CEN | SCO 02 CEN |
|----|---|------------|------------|
| 59 | Decimal Age: 14.35                          | SG0_02_GEN | SG0_02_GEN |
|    | Gender: Boy                                 | SG1_01_EAT | SG1_01_EAT |
|    | <i>Weight:</i> 86 kg                        | SG1_02_EAT | SG1_02_EAT |
|    | <i>Height:</i> 179.5 cm                     | SG1_03_EAT | SG1_03_EAT |
|    | <b><i>BMI</i></b> : 26.69 kg/m <sup>2</sup> | SG1_04_EAT | SG1_04_EAT |
|    | <b>BMI Z-Score:</b> 1.63                    | SG1_05_EAT | SG1_05_EAT |
|    | BMI Percentile: 94.84                       | SG1_06_PHY | SG1_06_PHY |
|    |   | SG1_07_PHY | SG1_07_PHY |
| 60 | Decimal Age: 9.24                           | SG0_02_GEN | SG0_02_GEN |
|    | Gender: Boy                                 | SG1_01_EAT | SG1_01_EAT |
|    | <i>Weight:</i> 45.1 kg                      | SG1_02_EAT | SG1_02_EAT |
|    | <i>Height:</i> 136 cm                       | SG1_03_EAT | SG1_03_EAT |
|    | <b><i>BMI</i></b> : 24.38 kg/m <sup>2</sup> | SG1_04_EAT | SG1_04_EAT |
|    | <b>BMI Z-Score:</b> 2.27                    | SG1_05_EAT | SG1_05_EAT |
|    | BMI Percentile: 98.84                       | SG1_06_PHY | SG1_06_PHY |
|    |   | SG1_07_PHY | SG1_07_PHY |
| 61 | Decimal Age: 9.91                           | SG0_02_GEN | SG0_02_GEN |
|    | Gender: Girl                                | SG1_01_EAT | SG1_01_EAT |
|    | <i>Weight:</i> 71.9 kg                      | SG1_02_EAT | SG1_02_EAT |
|    | <i>Height:</i> 146 cm                       | SG1_03_EAT | SG1_03_EAT |
|    | <b><i>BMI</i></b> : 33.78 kg/m <sup>2</sup> | SG1_04_EAT | SG1_04_EAT |
|    | <b>BMI Z-Score:</b> 3.25                    | SG1_05_EAT | SG1_05_EAT |
|    | BMI Percentile: 99.0                        | SG1_06_PHY | SG1_06_PHY |
|    |   | SG1_07_PHY | SG1_07_PHY |

| 62 | Decimal Age: 8.19                           | SG0_23_INT_F | SG0_23_INT_F SG0_05_DEV |
|----|---|--------------|-------------------------|
|    | Gender: Girl                                | SG0_41_EAT   | SG0_41_EAT              |
|    | <i>Weight:</i> 24.5 kg                      | SG0_42_EAT   | SG0_42_EAT              |
|    | Height: 127.5 cm                            | SG0_43_EAT   | SG0_43_EAT              |
|    | <b><i>BMI</i></b> : 15.07 kg/m <sup>2</sup> | SG0_44_EAT   | SG0_44_EAT              |
|    | <b>BMI Z-Score:</b> -0.50                   | SG0_45_EAT   | SG0_45_EAT              |
|    | BMI Percentile: 30.85                       | SG0_46_EAT   | SG0_46_EAT              |
|    |   | SG0_47_EAT   | SG0_47_EAT              |
|    |   | SG0_48_EAT   | SG0_48_EAT              |
|    |   | SG0_49_PHY   | SG0_49_PHY              |
|    |   | SG0_50_PHY   | SG0_50_PHY              |
|    |   |              |                         |
| 63 | Decimal Age: 8.81                           | SG0_02_GEN   | SG0_02_GEN              |
|    | Gender: Girl                                | SG1_01_EAT   | SG1_01_EAT              |
|    | <i>Weight:</i> 47.2 kg                      | SG1_02_EAT   | SG1_02_EAT              |
|    | <i>Height:</i> 130.5 cm                     | SG1_03_EAT   | SG1_03_EAT              |
|    | <b>BMI:</b> 27.72 kg/m <sup>2</sup>         | SG1_04_EAT   | SG1_04_EAT              |
|    | <b>BMI Z-Score:</b> 2.76                    | SG1_05_EAT   | SG1_05_EAT              |
|    | BMI Percentile: 99.98                       | SG1_06_PHY   | SG1_06_PHY              |
|    |   | SG1_07_PHY   | SG1_07_PHY              |

| 64 | Decimal Age: 15                             | SG0_03_GEN SG0_50_PHY | SG0_03_GEN SG0_50_PHY |
|----|---|-----------------------|-----------------------|
|    | Gender: Girl                                | SG0_41_EAT            | SG0_41_EAT            |
|    | <i>Weight:</i> 61.01 kg                     | SG0_42_EAT            | SG0_42_EAT            |
|    | Height: 158.5 cm                            | SG0_43_EAT            | SG0_43_EAT            |
|    | <b><i>BMI</i></b> : 24.30 kg/m <sup>2</sup> | SG0_44_EAT            | SG0_44_EAT            |
|    | <b>BMI Z-Score:</b> 1.18                    | SG0_45_EAT            | SG0_45_EAT            |
|    | BMI Percentile: 88.10                       | SG0_46_EAT            | SG0_46_EAT            |
|    |   | SG0_47_EAT            | SG0_47_EAT            |
|    |   | SG0_48_EAT            | SG0_48_EAT            |
|    |   | SG0_49_PHY            | SG0_49_PHY            |
| 65 | Decimal Age: 11.13                          | SG0_02_GEN            | SG0_02_GEN            |
|    | Gender: Girl                                | SG1_01_EAT            | SG1_01_EAT            |
|    | Weight: 56 kg                               | SG1_02_EAT            | SG1_02_EAT            |
|    | <i>Height:</i> 148.7 cm                     | SG1_03_EAT            | SG1_03_EAT            |
|    | <b><i>BMI</i></b> : 23.33 kg/m <sup>2</sup> | SG1_04_EAT            | SG1_04_EAT            |
|    | <b>BMI Z-Score:</b> 1.95                    | SG1_05_EAT            | SG1_05_EAT            |
|    | BMI Percentile: 97.44                       | SG1_06_PHY            | SG1_06_PHY            |
|    |   | SG1_07_PHY            | SG1_07_PHY            |
| 66 | Decimal Age: 9.61                           | SG0_03_GEN            | SG0_03_GEN            |
|    | Gender: Girl                                | SG0_41_EAT            | SG0_41_EAT            |
|    | <i>Weight:</i> 50.65 kg                     | SG0_42_EAT            | SG0_42_EAT            |
|    | <i>Height:</i> 155.5 cm                     | SG0_43_EAT            | SG0_43_EAT            |
|    | <b><i>BMI</i></b> : 20.95 kg/m <sup>2</sup> | SG0_44_EAT            | SG0_44_EAT            |
|    | <b>BMI Z-Score:</b> 1.36                    | SG0_45_EAT            | SG0_45_EAT            |
|    | BMI Percentile: 91.31                       | SG0_46_EAT            | SG0_46_EAT            |
|    |   | SG0_47_EAT            | SG0_47_EAT            |
|    |   | SG0_48_EAT            | SG0_48_EAT            |
|    |   | SG0_49_PHY            | SG0_49_PHY            |
|    |   | SG0_50_PHY            | SG0_50_PHY            |

| 67 | Decimal Age: 7.44                           | SG0_02_GEN | SG0_02_GEN            |
|----|---|------------|-----------------------|
|    | Gender: Girl                                | SG1_01_EAT | SG1_01_EAT            |
|    | <i>Weight:</i> 36.55 kg                     | SG1_02_EAT | SG1_02_EAT            |
|    | <i>Height:</i> 133 cm                       | SG1_03_EAT | SG1_03_EAT            |
|    | <b><i>BMI</i></b> : 20.66 kg/m <sup>2</sup> | SG1_04_EAT | SG1_04_EAT            |
|    | <b>BMI Z-Score:</b> 1.82                    | SG1_05_EAT | SG1_05_EAT            |
|    | BMI Percentile: 96.40                       | SG1_06_PHY | SG1_06_PHY            |
|    |   | SG1_07_PHY | SG1_07_PHY            |
| 68 | Decimal Age: 11.06                          | SG0_02_GEN | SG0_02_GEN            |
|    | Gender: Boy                                 | SG1_01_EAT | SG1_01_EAT            |
|    | Weight: 62.8 kg                             | SG1_02_EAT | SG1_02_EAT            |
|    | <i>Height:</i> 160.3 cm                     | SG1_03_EAT | SG1_03_EAT            |
|    | <b><i>BMI</i></b> : 24.44 kg/m <sup>2</sup> | SG1_04_EAT | SG1_04_EAT            |
|    | <b>BMI Z-Score:</b> 1.62                    | SG1_05_EAT | SG1_05_EAT            |
|    | BMI Percentile: 94.70                       | SG1_06_PHY | SG1_06_PHY            |
|    |   | SG1_07_PHY | SG1_07_PHY            |
| 69 | <b>Decimal Age:</b> 13.47                   | SG0_41_EAT | SG0_41_EAT SG0_05_DEV |
|    | Gender: Boy                                 | SG0_42_EAT | SG0_42_EAT            |
|    | Weight: 48.9 kg                             | SG0_43_EAT | SG0_43_EAT            |
|    | Height: 151 cm                              | SG0_44_EAT | SG0_44_EAT            |
|    | <b><i>BMI</i></b> : 21.45 kg/m <sup>2</sup> | SG0_45_EAT | SG0_45_EAT            |
|    | <b>BMI Z-Score:</b> 0.38                    | SG0_46_EAT | SG0_46_EAT            |
|    | BMI Percentile: 64.80                       | SG0_47_EAT | SG0_47_EAT            |
|    |   | SG0_48_EAT | SG0_48_EAT            |
|    |   | SG0_49_PHY | SG0_49_PHY            |
|    |   | SG0_50_PHY | SG0_50_PHY            |

| 70 | Decimal Age: 8.08                           | SG0_02_GEN   |            | SG0_02_GEN |            |
|----|---|--------------|------------|------------|------------|
|    | Gender: Girl                                | SG1_01_EAT   |            | SG1_01_EAT |            |
|    | <i>Weight:</i> 40.4 kg                      | SG1_02_EAT   |            | SG1_02_EAT |            |
|    | <i>Height:</i> 128 cm                       | SG1_03_EAT   |            | SG1_03_EAT |            |
|    | <b><i>BMI</i></b> : 24.78 kg/m <sup>2</sup> | SG1_04_EAT   |            | SG1_04_EAT |            |
|    | <b>BMI Z-Score:</b> 2.47                    | SG1_05_EAT   |            | SG1_05_EAT |            |
|    | BMI Percentile: 99.0                        | SG1_06_PHY   |            | SG1_06_PHY |            |
|    |   | SG1_07_PHY   |            | SG1_07_PHY |            |
| 71 | Decimal Age: 8.75                           | SG0_02_GEN S | SG1_07_PHY | SG0_02_GEN | SG1_07_PHY |
|    | Gender: Girl                                | SG1_01_EAT   |            | SG1_01_EAT |            |
|    | Weight: 41.8 kg                             | SG1_02_EAT   |            | SG1_02_EAT |            |
|    | <i>Height:</i> 133 cm                       | SG1_03_EAT   |            | SG1_03_EAT |            |
|    | <b><i>BMI</i></b> : 23.75 kg/m <sup>2</sup> | SG1_04_EAT   |            | SG1_04_EAT |            |
|    | <b>BMI Z-Score:</b> 2.15                    | SG1_05_EAT   |            | SG1_05_EAT |            |
|    | BMI Percentile: 98.0                        | SG1_06_PHY   |            | SG1_06_PHY |            |
| 72 | Decimal Age: 11.41                          | SG0_02_GEN   |            | SG0_02_GEN |            |
|    | Gender: Girl                                | SG1_01_EAT   |            | SG1_01_EAT |            |
|    | Weight: 56.45 kg                            | SG1_02_EAT   |            | SG1_02_EAT |            |
|    | <i>Height:</i> 153 cm                       | SG1_03_EAT   |            | SG1_03_EAT |            |
|    | <b><i>BMI</i></b> : 24.11 kg/m <sup>2</sup> | SG1_04_EAT   |            | SG1_04_EAT |            |
|    | <b>BMI Z-Score:</b> 1.64                    | SG1_05_EAT   |            | SG1_05_EAT |            |
|    | BMI Percentile: 94.95                       | SG1_06_PHY   |            | SG1_06_PHY |            |
|    |   | SG1_07_PHY   |            | SG1_07_PHY |            |

| 73 | Decimal Age: 6.59                           | SG0_02_GEN | SG0_02_GEN |
|----|---|------------|------------|
|    | Gender: Girl                                | SG1_01_EAT | SG1_01_EAT |
|    | <i>Weight:</i> 35.2 kg                      | SG1_02_EAT | SG1_02_EAT |
|    | <i>Height:</i> 119 cm                       | SG1_03_EAT | SG1_03_EAT |
|    | <b><i>BMI</i></b> : 24.86 kg/m <sup>2</sup> | SG1_04_EAT | SG1_04_EAT |
|    | <b>BMI Z-Score:</b> 2.77                    | SG1_05_EAT | SG1_05_EAT |
|    | BMI Percentile: 99.72                       | SG1_06_PHY | SG1_06_PHY |
|    |   | SG1_07_PHY | SG1_07_PHY |
| 74 | Decimal Age: 9.56                           | SG0_02_GEN | SG0_02_GEN |
|    | Gender: Boy                                 | SG1_01_EAT | SG1_01_EAT |
|    | <i>Weight:</i> 53.25 kg                     | SG1_02_EAT | SG1_02_EAT |
|    | <i>Height:</i> 143 cm                       | SG1_03_EAT | SG1_03_EAT |
|    | <b><i>BMI</i></b> : 26.04 kg/m <sup>2</sup> | SG1_04_EAT | SG1_04_EAT |
|    | <b>BMI Z-Score:</b> 2.48                    | SG1_05_EAT | SG1_05_EAT |
|    | BMI Percentile: 99.34                       | SG1_06_PHY | SG1_06_PHY |
|    |   | SG1_07_PHY | SG1_07_PHY |
| 75 | Decimal Age: 17.61                          | SG0_02_GEN | SG0_02_GEN |
|    | Gender: Girl                                | SG1_01_EAT | SG1_01_EAT |
|    | <i>Weight:</i> 94.0 kg                      | SG1_02_EAT | SG1_02_EAT |
|    | <i>Height:</i> 171.5 cm                     | SG1_03_EAT | SG1_03_EAT |
|    | <i>BMI</i> : 31.96 kg/m <sup>2</sup>        | SG1_04_EAT | SG1_04_EAT |
|    | <b>BMI Z-Score:</b> 2.94                    | SG1_05_EAT | SG1_05_EAT |
|    | BMI Percentile: 99.84                       | SG1_06_PHY | SG1_06_PHY |
|    |   | SG1_07_PHY | SG1_07_PHY |

| 76        | Decimal Age: 13.91                          | SG0_02_GEN | SG0_02_GEN |
|-----------|---|------------|------------|
|           | Gender: Boy                                 | SG1_01_EAT | SG1_01_EAT |
|           | Weight: 102.15 kg                           | SG1_02_EAT | SG1_02_EAT |
|           | <i>Height:</i> 174 cm                       | SG1_03_EAT | SG1_03_EAT |
|           | <b><i>BMI</i></b> : 33.80 kg/m <sup>2</sup> | SG1_04_EAT | SG1_04_EAT |
|           | <b>BMI Z-Score:</b> 2.76                    | SG1_05_EAT | SG1_05_EAT |
|           | BMI Percentile: 99.65                       | SG1_06_PHY | SG1_06_PHY |
|           |   | SG1_07_PHY | SG1_07_PHY |
| 77        | Decimal Age: 5.66                           | SG0_02_GEN | SG0_02_GEN |
|           | Gender: Girl                                | SG1_01_EAT | SG1_01_EAT |
|           | Weight: 38 kg                               | SG1_02_EAT | SG1_02_EAT |
|           | Height: 99.99                               | SG1_03_EAT | SG1_03_EAT |
|           | <b><i>BMI</i></b> : 24.83 kg/m <sup>2</sup> | SG1_04_EAT | SG1_04_EAT |
|           | <b>BMI Z-Score:</b> 3.11                    | SG1_05_EAT | SG1_05_EAT |
|           | BMI Percentile: 99.80                       | SG1_06_PHY | SG1_06_PHY |
|           |   | SG1_07_PHY | SG1_07_PHY |
| <b>78</b> | Decimal Age: 9.76                           | SG0_02_GEN | SG0_02_GEN |
|           | Gender: Boy                                 | SG1_01_EAT | SG1_01_EAT |
|           | Weight: 51.3 kg                             | SG1_02_EAT | SG1_02_EAT |
|           | <i>Height:</i> 139.5 cm                     | SG1_03_EAT | SG1_03_EAT |
|           | <b><i>BMI</i></b> : 26.36 kg/m <sup>2</sup> | SG1_04_EAT | SG1_04_EAT |
|           | <b>BMI Z-Score:</b> 2.40                    | SG1_05_EAT | SG1_05_EAT |
|           | BMI Percentile: 98.18                       | SG1_06_PHY | SG1_06_PHY |
|           |   | SG1_07_PHY | SG1_07_PHY |
| 79        | Decimal Age: 7.92                           | SG0_02_GEN | SG0_02_GEN |
|           | Gender: Boy                                 | SG1_01_EAT | SG1_01_EAT |
|           | Weight: 46.1 kg                             | SG1_02_EAT | SG1_02_EAT |
|           | <i>Height:</i> 139 cm                       | SG1_03_EAT | SG1_03_EAT |
|           | <b>BMI:</b> 23.86 kg/m <sup>2</sup>         | SG1_04_EAT | SG1_04_EAT |

|    | <i>BMI Z-Score:</i> 2.62<br><i>BMI Percentile:</i> 99.0  | SG1_05_EAT<br>SG1_06_PHY<br>SG1_07_PHY   | SG1_05_EAT<br>SG1_06_PHY<br>SG1_07_PHY  |
|----|--|--|---|
| 80 | <b>Decimal Age:</b> 7.63<br><b>Gender:</b> Girl<br><b>Weight:</b> 26.45 kg<br><b>Height:</b> 129 cm<br><b>BMI:</b> 15.89 kg/m <sup>2</sup><br><b>BMI Z-Score:</b> 0.05<br><b>BMI Percentile:</b> 51.99 | SG0_22_INT_F         SG0_41_EAT         SG0_42_EAT         SG0_43_EAT         SG0_44_EAT         SG0_45_EAT         SG0_46_EAT         SG0_47_EAT         SG0_48_EAT         SG0_49_PHY         SG0_50_PHY | SG0_22_INT_F       SG0_05_DEV         SG0_41_EAT       SG0_42_EAT         SG0_43_EAT       SG0_44_EAT         SG0_45_EAT       SG0_46_EAT         SG0_47_EAT       SG0_48_EAT         SG0_49_PHY       SG0_50_PHY |